## **2015** District of Columbia (DC) Individual Income Tax **Forms and Instructions**

D-40EZ Single and Joint Filers with No Dependents D-40 All other Individual Income Tax Filers

Secure - Accurate - Faster Refunds ...









## File Electronically Today! www.taxpayerservicecenter.com

- · You may use eTSC to file and pay online for Forms D-40ES (estimated tax) and FR-127 (extension of time to file).
- · Payments can be made by e-check, credit card, check or money order (US dollars). Direct deposit, tax refund card or paper check refund options are available.

### **INSIDE**

#### **Contents**

Chief Financial Officer's Letter 2

What's New 3

District of Columbia Tax Refund Visa® Prepaid Card 4

General Instructions for the D-40EZ and D-40

Who must file a DC income tax return? 5

Which form should you file? 5

When are your taxes due? 5

Filing your return 5

DCfreefile (fillable forms) 6

DCfreefile 6

Payment options 6

Penalties and interest 7

Direct deposit of refund 15

Refund status inquiry 15

Low Income Credit Table 17

Instructions for the D-40EZ 20, 22

Instructions for the D-40 23-29

#### **Forms**

D-40EZ form 19, 21

D-40 form and schedules 31-58

Schedule S, Supplemental Information and Dependents

Schedule H, Homeowner and Renter Property Tax Credit

Schedule U, Additional Miscellaneous Credits and Contributions

Schedule I, Additions to and Subtractions from Federal Adjusted Gross Income

Schedule N, DC Non-Custodial Parent EITC Claim

D-2210, Underpayment of Estimated Income Tax by Individuals

D-40P, Payment Voucher (All filers)

FR-127, Extension of Time to File a DC Income Tax Return (All filers)

## Tax tables and ads

Tax tables for taxable income of \$100,000 or less 59-68

DC College Savings Plan 69

Skip the Bag, Save the River 70

Need assistance? Back Cover

### GOVERNMENT OF THE DISTRICT OF COLUMBIA

OFFICE OF THE CHIEF FINANCIAL OFFICER



## Message from CFO Jeffrey DeWitt

## Dear Taxpayer:

In my letter to you last year, I told you about our intention to implement a new state-of-the-art tax system.

The first phase of this multi-year project, which includes individual income tax, has been implemented for this tax season. This Modernized Integrated Tax System (MITS) will provide improved and timelier notifications of changes to a taxpayer's return and better fraud detection to protect against identity theft, refund fraud and other tax crimes.

In October 2016, the second phase will allow taxpayers to obtain account information through a Taxpayer Access Portal; design their own payment plans; and file corporate and unincorporated business franchise tax returns electronically.

Also this filing season, the Office of Tax and Revenue is expanding its prepaid Visa card program to include refunds up to \$4,000. You can use the card to make purchases and cash withdrawals at most banks, and pay bills conveniently and securely.

To learn more about what's new this filing season or to request assistance, visit OTR's walk-in center at 1101 4th Street, SW, Suite W270, from 8:15 am to 5:30 pm Monday through Friday, call (202) 727-4TAX (4829), or visit OTR's Web site at <a href="https://www.taxpayerservicecenter.com">www.taxpayerservicecenter.com</a>.

Sincerely,

De With

Jeffrey S. DeWitt

#### New for 2015 Income Tax Returns:

#### Filing Deadline

The filing deadline for the Tax Year 2015 income tax return is April 18, 2016. The District of Columbia observes Emancipation Day on Friday, April 15 when April 16 is a Saturday. This makes Monday, April 18, 2016 the deadline for filing income tax returns for Tax Year 2015.

#### Direct Deposit

All new direct deposit requests (taxpayers requesting a direct deposit for the first time) will receive a paper check. Refer to "Paper Check" section on page 15 for additional information.

#### Standard Deduction and Exemption

Single individuals, dependents, and married/registered domestic partners filing separately are allowed a standard deduction amount of \$5,200. Head of household filers are allowed a standard deduction of \$6,500. Married/registered domestic partners filing jointly, qualifying widow(ers) with dependent child, and married/registered domestic partners filing separately on the same return are allowed a standard deduction of \$8,350. The exemption amount has increased to \$1,775.

#### Phase out of the Personal Exemption Amount

The amount of the personal exemption otherwise allowable for the taxable year in the case of an individual whose adjusted gross income exceeds \$150,000 shall be reduced by 2% for every \$2,500 (or fraction thereof) by which the taxpayer's adjusted gross income for the taxable year exceeds \$150,000. No amount of the personal exemption shall be available for an adjusted gross income in excess of \$275,000.

• New tax rates. The tax rates for individuals for tax years beginning after 12/31/2014 are:

- New option to file the D-40 and D-40EZ on a fiscal year basis.
- **New filing status added** Qualifying widow(er) with dependent child.

#### · Pension Exclusion Repealed

The up to \$3,000 exclusion from federal adjusted gross income of military, DC, or federal retirement payments of retirees 62 years or older, has been repealed.

#### DC Earned Income Tax Credit

The formula for determining the DC Earned Income Tax Credit for childless workers has changed. A DC Earned Income Tax Credit Worksheet for Filers Without A Qualifying Child has been added to the 2015 D-40EZ D-40 Booklet.

### Low Income Credit

The credit is not allowable if your net federal adjusted gross income exceeds the federal minimum filing requirements. Also, part-year residents must prorate the credit attributable to the time residing in DC.

• Underpayment Interest - The Underpayment penalty has been changed to underpayment interest, Lines 37 and 44; D-40.

#### Schedule H

Section A, Line 2 has been changed to allow taxpayers to list the source and amount of other money not included in federal adjusted gross income of the tax filing unit that is used to pay rent. Money reported on this line is not used to calculate the amount of the credit, but to assist OTR in determining the reasonableness of the claim.

#### Schedule I

Line 6, Calculation B has changed. The DC income exclusion for long-term care insurance premiums is no longer a subtraction from federal adjusted gross income. Based on the taxpayer's age, certain amounts of tax qualified long-term care insurance premiums are deductible as itemized deduction medical expenses.

#### Reminder

#### Alternative Fuel Vehicle Conversion and Infrastructure

There are two non-refundable credits for alternative fuel vehicle conversion and infrastructure. A credit up to 50% of the costs for purchase and installation of qualified alternative fuel storage and dispensing or charging equipment per qualified alternative fuel vehicle refueling property or private residence. The credit shall not exceed \$1,000 per vehicle charging station for a private residence and \$10,000 per qualified alternative fuel vehicle refueling property or vehicle charging station. The cost of the purchase of the land on which the refueling or charging station will be located or the construction or purchase of any structure is not included in the equipment or labor costs. Any unused credit for infrastructure can be carried over for two future years.

A credit, not to exceed \$19,000 per vehicle, up to the tax liability, for 50% of the cost of equipment and labor per vehicle for vehicle owners who modify their existing petroleum derived gasoline or diesel fuel vehicle into a vehicle capable of operating on one of the following acceptable operating fuels: (a) at least 85% ethanol; (b) natural gas; (c) compressed natural gas; (d) liquefied natural gas; (e) liquefied petroleum gas; (f) biodiesel (excluding kerosene); (g) electricity from a vehicle charging station; or (h) hydrogen.

Any unused credit for vehicle conversion cannot be carried forward.

## The District of Columbia Tax Refund Visa® Prepaid Card

The DC Office of Tax and Revenue (OTR) has implemented a significant addition to the way individual income tax refunds are issued, and we want to make sure you have the information you need to choose the best way to receive your 2015 refund.

There will be three options on 2015 returns for receiving individual income tax refunds – direct deposit, a tax refund card, or paper check. All individual income tax returns will require that an option be selected. **If you do not select an option, you will receive a paper check.** Refunds under \$2 or greater than \$4,000 do not qualify for the tax refund card and will be issued by check. The following information will help you understand the refund card.

The DC OTR issues over 50% of income tax refunds via paper checks each year. The addition of the tax refund cards saves the District money by reducing check printing and mailing costs. The District Office of Finance and Treasury has partnered with Citi® Prepaid Services to administer the tax refund card program at no cost to the taxpayer.

What are the benefits of each option for District of Columbia taxpayers? Direct deposit is still the fastest and recommended method for receiving a refund, provided accurate bank account information is entered on the return. So be sure to check your bank information carefully before filing your return. In addition to entering your bank information, you must also select the direct deposit option. For individuals who prefer not to use direct deposit, the tax refund card offers a more secure and convenient alternative to paper checks that also eliminates check-cashing fees.

**How can I be sure the DC Tax Refund Visa® Prepaid Card is secure?** The DC Tax Refund Visa® Prepaid Card is covered by Visa's Zero Liability protection; cardholders are not responsible for fraudulent or unauthorized transactions (terms and conditions apply). The card itself can be activated only by using the recipient's identifying information, including social security number. For additional security, many transactions require a personal identification number (PIN) chosen by the recipient.

**How and where can the tax refund card be used?** The card can be used to withdraw cash at any Visa® member bank, or it can be used at retail stores and ATMs or to make transactions online wherever Visa® debit cards are accepted. The DC Tax Refund Visa® Prepaid Card is valid only until the refund amount has been exhausted. The card cannot be reloaded.

**Are there fees associated with using the tax refund card?** Many transactions are free, including retail purchases, in-network ATM withdrawals, "cash back" at participating merchants and one-time withdrawal of funds at a Visa® member bank, but there may be fees for some transactions. A complete fee schedule is available on our website, **www.taxpayerservicecenter.com**.

**How will tax refund cards work for a joint refund?** In the case of a joint return, a single tax refund card will be issued in the name of both spouses/registered domestic partners. The refund itself cannot be divided into separate cards between the spouses/registered domestic partners.

Where can I get more information about the DC Tax Refund Visa® Prepaid Card? On the OTR website, www.taxpayerservicecenter.com.

Cards are issued by Citibank, N.A. pursuant to a license from Visa® U.S.A. Inc. and managed by Citi Prepaid Services. This card can be used everywhere Visa® debit cards are accepted.

## **General Instructions for D-40EZ/D-40**

## Who must file a DC Income tax return?

### You must file a 2015 DC Individual Income tax return if -

- You were a District of Columbia (DC) resident in 2015 and were required to file a federal income tax return. (A resident is an individual whose permanent legal residence is within the District during the taxable year); or
- You maintained a place of residence in DC for a total of 183 days or more during 2015 even if your permanent residence was outside DC (see instructions for part-year residents, page 25); or
- You were a member of the United States (US) armed forces and DC was your legal residence for tax purposes for all or part of 2015.

Note that even if you are the spouse/registered domestic partner of someone not required to file, such as a non-resident Congressional appointee, and you meet any of the above requirements, you yourself must file.

#### You do not need to file a 2015 DC Individual Income tax return if:

- You were not required to file a 2015 federal income tax return.
- You were not considered a resident of DC during 2015.
- You were an elected member of the US government who was not domiciled in DC.
- You were an employee on the personal staff of an elected member of the US Congress and you and the elected member were bona fide residents of the same state.
- You were a member of the US Executive Branch appointed by the President, subject to US Senate confirmation, whose tenure of office is at the pleasure of the President and you were not domiciled in DC during any part of 2015.
- You were a justice of the US Supreme Court and were not domiciled in DC during any part of 2015.

## Which form should you file?

## D-40EZ Income Tax Return for Single and Joint Filers with No Dependents

You may use this simpler form if you meet all of the following:

- Your filing status is single, married/registered domestic partners filing jointly, or a dependent claimed by someone else. (Domestic partners are registered with the Vital Records Division of the DC Department of Health);
- You were a DC resident from January 1 through December 31, 2015;
- Your taxable income is \$100,000 or less and consists only of wages, salaries and tips; taxable scholarships or fellowship grants; unemployment compensation; and/or interest and dividends (\$1500 maximum):
- You did not make estimated income tax payments;
- You do not claim dependents;
- You do not claim an exemption for being age 65 or older or legally blind;
- You have no federal adjustments to income;
- You do not itemize deductions;
- You do not file DC Schedules S, H, U, I or N; and
- You do not claim a deduction for a payment to the DC college savings plan.

#### **D-40 Individual Tax Return**

Use this form if you cannot use the D-40EZ.

## **D-41 Fiduciary Income Tax Return**

Use the D-41 if you are the fiduciary of a DC estate or trust and:

- The gross income for the **estate** is \$1,775 or more for the year; or
- The gross income for the **trust** is \$100 or more for the year.

Effective January 1, 2016, a fiduciary must have a Federal Employer Identification Number (FEIN).

#### **D-40B Nonresident Request for Refund**

If you are not a DC resident and you had DC taxes withheld, file Form D-40B, Nonresident Request for Refund.

#### FR-329 Consumer Use Tax on Purchases and Rentals

You should file this form if during the tax year you paid a total of more than \$400 for merchandise, services, or rentals on which you did not pay sales tax. Typically you do not pay sales tax on (a) merchandise you ordered through catalogs; (b) merchandise shipped to DC that you bought or rented outside of DC; and (c) merchandise taxed in DC but not in the state where purchased.

## When are your taxes due?

April 18, 2016, is the deadline for filing your return and paying any taxes due. If the due date falls on a Saturday, Sunday, or legal holiday, the return is timely if filed on the next business day.

#### FR-127 Extension of Time to File Income Tax Return

An extension of time to file of six months may be granted if a valid extension of time to file is requested. In order to be valid, a FR-127 Extension of Time to File form is due by April 18, 2016. If the due date falls on a Saturday, Sunday, or legal holiday, the request for extension of time is timely if filed on the next business day. The submission of the extension of time to file is subject to the following considerations:

- 1. If you expect to have a balance due when you file your D-40, you must pay with your timely filed extension.
- 2. If you do not expect to have a balance due when you file your D-40, you would not be required to file a Form FR-127, if you have:
  - a. Reasonably estimated your D-40 tax liability and paid the estimated amount of DC income taxes through withholding or estimated tax payment; and
  - b. Filed a request to extend the time to file your federal individual income tax return with the IRS. The timely filed federal extension to file form will satisfy the requirement for filing a Form FR-127 with DC.
- 3. If you do not expect to have a balance due and you have not filed an extension of time to file for your federal individual income tax return and wish to request an extension for your DC income tax return, you should submit a Form FR-127.

Penalty and interest charges are imposed on any tax found owing and not paid on time with the extension request.

### Filing your return

This booklet has all the forms and instructions you will need. You are responsible for filing and paying taxes on time whether or not you receive the printed forms.

#### Substitute forms

You may file your DC tax return using a computer-prepared or computer-generated substitute form, provided the form is approved in advance by the Office of Tax and Revenue (OTR). The fact that a software package is available for retail purchase does not mean that the substitute form has been approved for use. Call or check with the software developer to determine if their form is a DC OTR approved form.

#### By mail

- If mailing a return with a payment, send it to: Office of Tax and Revenue
   PO Box 96169
   Washington, DC 20090-6169
- If mailing a refund request return or a 'no money due'

return, send it to: Office of Tax and Revenue PO Box 96145 Washington, DC 20090-6145

There are two adhesive mailing labels on the back flap of your return envelope. If you are sending a <u>payment</u> with your return, use the PO Box 96169 mailing label on your return envelope.

If you are filing a <u>no money due</u> or a <u>refund request</u> return, use the PO Box 96145 mail label on your return envelope.

Do not include more than one return per envelope.

## By DC electronic filing (e-File)

e-File offers most DC individual income taxpayers a full federal/ state electronic filing program. There are three ways in which taxpayers can file their federal and District returns together electronically:

- 1. Through an authorized software provider listed on the Internal Revenue Service (IRS) website;
- Through a tax practitioner who is an authorized e-File provider; or
- 3. Through a commercial online filing service. This allows taxpayers to transmit their DC and federal returns from their PC for a fee.



The DCfreefile fillable forms e-File program provides an online version of the D-40/D-40EZ and related schedules. The DCfreefile fillable forms program allows the taxpayer to complete the return online by entering the DC state tax information as if the taxpayer were filling out a paper return. The DCfreefile fillable forms option is available only to DC residents, but there are no income or age restrictions. Once the return is completed, it can be e-Filed at no charge or printed for mailing. The DCfreefile fillable forms program also performs basic calculations. If you usually file on paper forms, the DCfreefile fillable forms e-File program may be a good choice for you.

# **DCfreefile**

DCfreefile is a free federal and state income tax preparation and electronic filing program for eligible taxpayers, based on the IRS Free File Alliance program. Eligible taxpayers may prepare and e-File their federal and state income tax returns for free using commercial online software provided by specific Free File vendors. Each participating vendor sets its own eligibility requirements and not all taxpayers will qualify for all companies. Please select a product from our Free File page to assure yourself the opportunity to e-File both your federal and District returns.

DCfreefile fillable forms and DCfreefile will be available at the same time as the IRS.

If you use one of the e-File options to file your DC return, you also have three options to receive your refund:

- 1. Direct Deposit:
- 2. DC Tax Refund Visa® Prepaid Card; or
- 3. Paper Check.

Be sure to make a selection on the return for the refund option that you want. If no choice is made, and your refund is within the threshold of a refund card, you will receive a refund card. However, refund cards will not be mailed to a foreign address. Please review the information about the refund card at the front of the book. Instructions for direct deposit can be found on page 15. Note: All new direct deposit requests (taxpayers requesting a direct deposit for the first time) will receive a paper check.

#### **Electronic Filing Instructions**

The instructions in this booklet are specifically for filers of paper returns. When you file electronically, note that the instructions may differ. Follow the "on screen" instructions. If you need further explanations, review the instructions in this booklet.

### **Payment Options**

#### **Check or money order (US dollars)**

Include a check or money order (US dollars), payable to the DC Treasurer, with your completed return. Write your social security number, daytime telephone number, tax year "2015" and the type of form filed ("D-40" or "D-40EZ") on your payment. Attach your payment to the Form D-40P voucher provided in this booklet. Do not attach either to your return.

#### Form D-40P, Payment Voucher

Use this form when sending a check or money order. Do not staple the voucher to the D-40 or D-40EZ. Include the D-40P with your D-40 or D-40EZ in the return envelope provided. Use the PO Box 96169 mail label from the back flap of the return envelope.

#### **By Phone**

- 1. Dial 1-800-272-9829 (available 7 days a week, 24 hours a day)
- 2. Enter code 6000 (District of Columbia's Jurisdiction Code)
- Complete the telephone transaction directly with the credit card processing vendor or electronic check processing vendor. You will be given a confirmation number, please keep it with your records.

#### Electronic Check (e-check)

e-check is similar to ACH debit, but it is a one-time transaction where the taxpayer provides the banking information at the time of payment instead of storing the information. There is no fee for e-check payments.

#### **Credit/Debit Card**

The taxpayer may pay the amount owed using Visa®, MasterCard®, Discover® or American Express®. You will be charged a fee that is paid directly to the District's credit card service provider. Payment is effective on the day it is charged.

#### **Direct Debit**

**Electronic filers** have the ability to pay their tax due or estimated payment by direct debit. Enter your banking information, including the routing and account numbers, checking or savings account and the date of withdrawal. The date of withdrawal cannot be greater than thirty (30) days from the due date of the return.

Visit the website <a href="http://www.taxpayerservicecenter.com">http://www.taxpayerservicecenter.com</a> for Credit/Debit Card Payment or Electronic Check (e-check) Payment Information.

**Note:** International ACH Transaction (IAT). Your payment cannot be drawn on a foreign account. You must pay by money order (US dollars) or credit card instead.

#### **Penalties and Interest**

OTR will charge -

- A penalty of 5% per month if you fail to file a return or pay any tax due on time. It is computed on the unpaid tax for each month, or fraction of a month, that the return is not filed or the tax is not paid. It may not exceed an additional amount equal to 25% of the tax due;
- A 20% penalty on the portion of an underpayment of taxes if attributable to negligence. Negligence is a failure to make a reasonable attempt to comply with the law or to exercise ordinary and reasonable care in preparing tax returns without the intent to defraud. One indication of negligence is failure to keep adequate books and records;
- Interest of 10% per year, compounded daily, on a late payment;
- A one-time fee to cover internal collection efforts on any unpaid balance. The collection fee assessed is 10% of the tax balance due after 90 days. Payments received by OTR on accounts subject to the collection fee are first applied to the collection fee, then to the penalty, interest and tax owed;
- A civil fraud penalty of 75% of the underpayment which is attributable to fraud (see DC Code §47-4212).

Penalties and interest accrued may be reported on Line 17 of the D-40EZ or Lines 36, 43a and/or 43b of the D-40. For Estimated Tax Underpayment Interest, Form D-2210, use Line 37 or Line 44. The form can also be located at <a href="https://www.taxpayerservicecenter.com">www.taxpayerservicecenter.com</a>. File the Form D-2210 with your return.

#### **Criminal Penalties**

You will be penalized under the criminal provisions of the DC Code, Title 47, if you are required to file a return or report, or to perform any act, and you:

- Fail to file the return or report timely. If convicted, you will be fined not more than \$1,000 or imprisoned for not more than 180 days, or both, for each failure or neglect;
- Willfully fail to file the return or report timely. If convicted, you
  will be fined not more than \$5,000 or imprisoned for not more
  than 180 days, or both;
- Willfully attempt to evade or defeat a tax; willfully fail to collect, account for, or pay a tax; or willfully make fraudulent and false statements or fail to provide information. See DC Official Code §47-4101 through 4107.

These penalties are in addition to penalties under DC Code §22-2405 for false statements (and any other applicable penalties).

## **Enforcement Actions**

OTR may use lien, levy, seizure, collection agencies, and liability offset if the taxpayer fails to pay the District within 20 days after receiving a Notice of Tax Due and a demand for payment. Visit <a href="https://www.taxpayerservicecenter.com">www.taxpayerservicecenter.com</a>.

## **Special filing circumstances**

#### Amended return

File an amended DC return if your DC tax liability for a prior open tax year (usually 3 years from date of filing) has changed on the D-40 or D-40EZ return **for the tax year** you are amending. To file an amended return for the current year, complete another 2015 DC individual income return and fill in the "amended return" oval on the form. Attach a list with explanations of the changes covered by your amended return.

If you are filing an amended return for a prior year, attach a copy of the original and any amended returns filed for that tax year. You can download forms from <a href="https://www.taxpayerservicecenter.com">www.taxpayerservicecenter.com</a> or call 202-442-6546 to request forms by mail.

If the IRS adjusts your individual federal tax return, you must file an amended DC return within 90 days of receiving notice of the federal adjustment. Attach a copy of the adjusted federal return and/or determination letter.

#### **Joint Returns After Separate Returns**

You can change your filing status from a separate return to a joint return by filing an amended return. You generally can change a joint return anytime within three (3) years from the due date of the separate return or returns. This does not include any extensions. A separate return includes a return filed by you or your spouse/registered domestic partner claiming married filing separately, registered domestic partners filing separately, single, or head of household filing status.

#### **Separate Returns After Joint Return**

Once you file a joint return, you cannot choose to file separate returns for that year after the due date of the return. **Exception**. A personal representative for a decedent can change from a joint return elected by the surviving spouse to a separate return for the decedent. The personal representative has one (1) year from the due date of the return (including extensions) to make this change.

## **Getting Started**

To complete the paper Forms D-40 or D-40EZ, in general you will need:

- A copy of your completed 2015 federal return, as applicable (Form 1040, 1040A, 1040EZ, 1040NR, or 1040NR-EZ) and any additional forms or worksheets related to the return. You can copy many entries directly from federal forms 1040, 1040A, 1040EZ, 1040NR, or 1040NR-EZ. Please be careful since the line numbers may differ from the District Forms D-40 or D-40EZ line numbers;
- A copy of your completed state returns if you filed an income tax return with another state;
- Your W-2 and applicable 1099 forms with DC withholding tax or taxable income;
- A pen with black ink;
- A calculator.

Not all items will apply. Fill in only those that do. If an amount is zero, make no entry, leave the line blank.

Do not enter cents. Round to the nearest dollar. Examples:

\$10,500.50 rounds to \$10,501

\$10,500.49 rounds to \$10,500

#### Taxpayer Identification Number(s) (TIN)

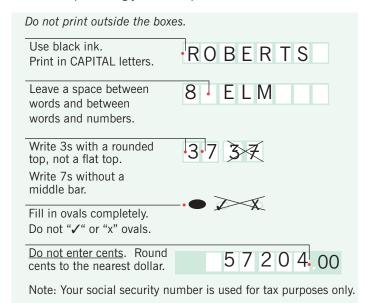
You must have a TIN, whether it is a SSN or ITIN.

- A SSN is a valid number issued by the Social Security Administration (SSA) of the United States Government. To apply for a SSN, get Form SS-5, Application for a Social Security Card, from your local SSA office or online at <a href="https://www.ssa.gov">www.ssa.gov</a>. You may also get this form by calling 1-800-772-1213;
- An ITIN is a valid number issued by the Internal Revenue Service (IRS). To apply for an ITIN, get Form W-7, Application for IRS Individual Taxpayer Identification Number online at <a href="https://www.irs.gov">www.irs.gov</a>. You may also get this form by calling 1-800-TAX-FORM (1-800-829-3676).

You must wait until you receive either number before you file a DC return. Your return may be rejected if your TIN is missing, incorrect or invalid. You could be subject to a balance due or disallowance of credits or exemptions, if your dependents or other qualifying person TIN's are missing, incorrect or invalid.

#### Filling out the form

To aid us in processing your return please follow these rules.



#### **Personal information**

Complete the personal information as instructed using CAPITAL letters and black ink. Use one block per letter, including using a space between address fields. Please write clearly, as this can delay processing your return.

#### Wages, tips and salaries

Enter the amount from your federal 1040, 1040A, or 1040EZ, or 1040NR, or 1040NR-EZ, <u>plus</u> any unemployment compensation received on Line 1 of the D-40EZ or Line a, Income Information on the D-40.

#### DC income tax withheld

Add the DC income tax withheld as shown on your 2015 federal Forms W-2 and applicable Forms 1099. Attach all copies of your Forms W-2 and 1099 that show DC tax withheld to the Forms D-40 or D-40EZ.

### Filing Status

More than one filing status may apply to you. Use the one that will give you the lowest tax. Please ensure the oval to the left of the filing status is filled in.

Generally, you will use the same filing status on your DC return as that used on your federal return. However, if you used married filing jointly on your federal return, it may be better for you to file your DC return using either married filing separately or filing separately on the same return. If both have income, figure the tax both ways.

#### Single (D-40 and D-40EZ)

You were unmarried, divorced or legally separated as of December 31, 2015, or were widowed prior to January 1, 2015, and did not remarry before January 1, 2016.

#### Filing Jointly (D-40 and D-40EZ)

You were married or have a registered domestic partner and both spouses/registered domestic partners were DC residents as of December 31, 2015, or your spouse/registered domestic partner died in 2015 and you did not remarry/register in 2015. If legally separated, do not file jointly. If your spouse died during the year, you are considered married for the whole year for filing status purposes. If you did not remarry before the end of the tax year, you can file a joint return for yourself and your deceased spouse.

If you are filing a joint return or filing separately on the same return, enter the name and SSN shown first on your previous year return, then enter the name and SSN shown second on your previous year return.

#### Registered domestic partners (D-40 and D-40EZ)

To be considered as a registered domestic partner for DC tax purposes, the parties must be registered with the Vital Record Division of the DC Department of Health. If you have registered your relationship you may either file a joint return (D-40 or D-40EZ) or file separately on the same return (D-40). You may also file separately using the single filing status.

**Domestic partners or other similar relationship registered in other jurisdictions.** If you have registered your relationship in another jurisdiction, you may file a joint return, or file separately on the same return, or file a separate return using the single status.

If you are visiting the DC OTR for assistance in preparing your DC Income Tax Return, registered domestic partners must first prepare a "not to be filed" (mock) joint federal return.

- If filing jointly is chosen, enter the total federal adjusted gross income of both registered domestic partners on Line 1 of the Form D-40EZ or Line 3 of the Form D-40.
- If you are married or registered domestic partners, you may file either a joint return or file separately on the same return. If filing jointly is chosen, enter the total federal adjusted gross income of both spouses/partners on Line 3, Form D-40.
- If filing separately on the same return is chosen, follow the instructions under Married or Registered Domestic Partners filing separately on the same return.

## Married filing separately or registered domestic partner filing separately on separate returns (D-40)

If you are married or have a registered domestic partner and both spouses/partners had income, you can use this filing status. Include your spouse/registered domestic partner's name and social security number in the <u>Personal Information</u> section.

You will each report only your own income, exemptions, deductions, and credits. You will each report one-half of the income from any securities, bank accounts, real estate, etc., that are registered or titled in both names.

Registered domestic partners who choose to file as married and married individuals must use this filing status if:

 You and/or your spouse/registered domestic partner were partyear residents of DC during different periods of 2015;

- You were a DC resident and your spouse/registered domestic partner was one of the following:
  - A member of the US armed forces and not considered a DC resident, but you are required to report income in DC;
  - A member of the US Congress or an employee on the personal staff of a member of Congress who is considered a resident of the member's state of residency;
  - An officer of the US Executive Branch whose primary residence was not in DC, who is appointed by the President, confirmed by the US Senate and serves at the pleasure of the President; or
  - A justice of the US Supreme Court whose primary residence was not in DC.

#### Dependent claimed by someone else

If you are claimed as a dependent on someone else's return, fill in the 'dependent claimed' oval on the D-40 or D-40EZ return.

## Married or registered domestic partners filing separately on the same return (D-40)

If you claim either status, you and your spouse/registered domestic partner must combine your separate amounts using Calculation J on Schedule S so that you will either receive one refund or make one tax payment. You may also claim a credit for child and dependent care expenses, which you are not allowed to claim if you file separate returns. Using this filing status may reduce the amount of tax you owe by allowing each spouse/registered domestic partner to take advantage of lower tax brackets.

Before completing Calculation J, and the Form D-40, you will need to figure the following for you and your spouse/registered domestic partner:

- Each person's federal adjusted gross income;
- Each person's additions to federal income;
- Each person's subtractions from federal income;
- Each person's deductions; and
- · Each person's exemptions.

NOTE: If you and your spouse/registered domestic partner were partyear residents of DC during different periods of 2015, you cannot file separately on the same return. You must file separate returns.

#### **Injured Spouse Protection**

If either spouse/registered domestic partner has an outstanding liability for prior DC taxes, DC unemployment compensation debt, or child support, the non-liable party may request that his/her portion of the refund, if any, not be offset to satisfy the other spouse's/registered domestic partner's debt by requesting "injured spouse" protection. To request injured spouse protection, please attach DC Schedule S, Calculation J and IRS form 8379 (Injured Spouse Allocation) to your return and mail to:

Office of Tax and Revenue PO Box 96145 Washington, DC 20090-6145

## Head of Household (D-40)

You may claim this status if you were unmarried or legally separated as of December 31, 2015, and paid over half of the costs of maintaining a home for a qualifying person, such as a child or parent. Certain individuals who lived apart from the spouse/domestic partner for the last six (6) months of 2015 may also be able to use this filling status. Use the appropriate section of Schedule S to enter the full name, SSN, relationship and Date of Birth (DOB) of the qualifying person whether that person is a dependent or the non-qualifying dependent. Failure to provide a Schedule S can delay processing and exclude any exemptions claimed for dependents. All the information must be complete, i.e., name, SSN, relationship and DOB.

#### **Qualifying Widow(er) with Dependent Child**

If your spouse/registered domestic partner died in 2015, you can use married filing jointly as your filing status for 2015 if you otherwise qualify to use this status. The year of death is the last year for which you can file jointly with your deceased spouse. You may be eligible to use qualifying widow(er) with dependent child as your filing status for 2 years following the year your spouse/registered domestic partner died. For example, if your spouse/registered domestic partner died in 2013, and you have not remarried, you may be able to use this filling status for 2015.

This filing status entitles you to use joint return tax rates and the highest standard deduction amount (if you do not itemize deductions) but it does not entitle you to file a joint return.

**Eligibility rules.** You are eligible to file your 2015 return as a qualifying widow(er) with dependent child if you meet all of the following tests:

- You were entitled to file a joint return with your spouse/registered domestic partner for the year your spouse/registered domestic partner died. It does not matter whether you actually filed a joint return.
- Your spouse/registered domestic partner died in 2013 or 2014 and you did not remarry by the end of 2015.
- You have a child or stepchild for whom you can claim an exemption. This does not include a foster child.
- Your child lived in your home all year, except for temporary absences. There are exceptions for a child who was born or died during the year and for a kidnapped child.
- You paid more than half the cost of keeping up your home for the year.

## Standard Deduction and Exemption Amounts (D-40 and D-40EZ)

You are not entitled to the standard deduction if you itemize on your federal return. You are entitled to the itemized deductions excluding the state and local taxes and subject to the DC 5 percent limitation.

District Code §47-1803.03 (c) states "Every individual who claims the standard deduction on his or her federal income tax return shall claim the applicable standard deduction specified in District Code §47-1801.04 (44). Every individual who itemizes the deductions on his or her federal income tax return shall itemize the deductions permissible under this chapter. If a husband and wife or registered domestic partners file separate returns, the applicable standard deduction shall not be allowed to either spouse or registered domestic partner if the net income of one of the spouses/registered domestic partners is determined by itemizing deductions." Each spouse/registered domestic partner can claim only his/her own itemized deduction.

#### **Standard Deduction**

Single individuals, dependents, and married/registered domestic partners filing separately are allowed a standard deduction amount of \$5,200. Head of household filers are allowed a standard deduction of \$6,500. Married/registered domestic partners filing jointly, qualifying widow(ers) with dependent children, and married/registered domestic partners filing separately on the same return are allowed a standard deduction of \$8,350.

#### **Number of Exemptions**

If you are a 'dependent claimed by someone else', **do not claim any exemptions.** Leave Lines 17 and 18 blank on the D-40. If you are filing:

- · single and claiming more than one exemption;
- married or registered domestic partners filing jointly, and claiming more than two exemptions; or
- Head of household and claiming more than one exemption; or
- Qualifying widow(er) with dependent child.

Complete Calculation G on page 2 of the Schedule S and attach the schedule to the return, Form D-40.

#### **Exemption Amount**

Multiply \$1,775 by Line 17 of the D-40 number of exemptions. If you do not have exemptions, leave Line 18 blank on the D-40.

See D-40EZ form for standard deduction and exemption amounts.

Taxpayers with adjusted gross income greater than \$150,000 must reduce the Line 18 exemption amount by 2% for every \$2,500 (or fraction thereof) by which the taxpayer's adjusted gross income for the taxable year exceeds \$150,000. No amount of the personal exemption shall be available for an adjusted gross income in excess of \$275,000.

## DC Low Income Credit (LIC) and DC Earned Income Tax Credit

The LIC is a non-refundable credit, which means it can reduce the DC tax you owe, but it will not directly result in a tax refund. The EITC is a refundable credit. If you have a qualifying child, calculate your federal EITC according to the federal 1040, 1040A, or 1040EZ, before you determine your DC EITC.

If you do not have a qualifying child, you must use the DC Earned Income Tax Credit (EITC) Worksheet For Filers Without A Qualifying Child on page 12, to determine your DC EITC.

If you take the federal earned income credit, it may be better for you to take the DC Earned Income Tax Credit instead of the DC Low Income Credit. **You cannot take both DC credits.** 

#### **DC Low Income Credit (LIC)**

To qualify for this credit:

- You cannot have computed your federal income tax using the Alternative Minimum Tax (AMT) calculation;
- You cannot have net federal adjusted gross income in excess of the minimum federal income tax filing requirements;
- The amount of DC taxable income on Line 20 of your D-40 or Line 5 of the D-40EZ is more than zero; and
- Your DC Adjusted Gross Income (AGI) D-40, Line 14 or D-40EZ, Line 3; is greater than the sum of DC personal exemptions and DC standard deduction and is less than or equal to the sum of your federal personal exemptions and your federal standard deduction.

The LIC for part-year residents must be prorated to the time of residency.

#### **Calculation of Eligibility**

If your DC taxable income is greater than zero, complete this chart to determine if you are eligible for the low income credit.

determine if you are eligible for the low meome credit.								
Line 1	Net federal AGI	\$						
Line 2	Federal personal exemptions Amount	\$						
("D	("Dependents claimed by someone else", enter 0)							
Line 3	Federal standard deduction Amount	\$						
Line 4	Sum of Line 2 and Line 3	\$						
Line 5	If Line 1 is greater than Line 4 You do not qualify	STOP						
Line 6	DC AGI	\$						
Line 7	DC personal exemption Amount	\$						
Line 8	DC standard deduction Amount	\$						
Line 9	Sum of Line 7 and Line 8	\$						
Line 10	) If Line 6 is greater than Line 9 c	continue.						
	To determine the low income credit, see the Low Income Credit Table on page 17.							
tion at	Dependents claimed by someone else should use the calculation at the bottom of page 17 to determine the low income credit available.							

Complete Calculation LIC/EITC for D-40EZ or Calculation L on page 27 for D-40 taxpayers to determine which DC credit is better for you.

You must enter the number of federal exemptions to claim the LIC, Forms D-40EZ, Line 7a, or D-40, Line 24a.

The LIC shall not be allowed to a resident:

- who has computed their federal income tax using the Alternative Minimum Tax (AMT) calculation;
- who has net federal adjusted gross income in excess of the minimum federal income tax filing requirements. Net federal adjusted gross income means federal adjusted gross income less:

   (i) taxable refunds, credits, or offsets of state and local income tax;
   (ii) tax-exempt municipal bond interest income; and
   (iii) federal taxable amount of social security or tier 1 railroad retirement income;
- who has elected to claim the earned income tax credit

## **DC Earned Income Tax Credit (EITC)**

If your filing status is "Married or registered domestic partner filing separately" or "Dependent claimed by someone else", you cannot claim the DC EITC.

Taxpayers who claim the DC LIC credit may not claim the EITC. You may take only one of these DC credits. Complete the calculation on the back of the D-40EZ or Calculation L on page 27 of the D-40.

#### **Taxpayers with a Qualifying Child**

Taxpayers with a qualifying child who are eligible for and who claim the federal EITC may also claim a DC EITC of 40% of the federal credit.

DC Law also allows the same 40% of federal EITC to those who are not allowed to claim the EITC at the federal level but who meet other DC requirements, such as a non-custodial parent who is a District resident between the ages of 18 and 30, and paying child support under a court order for a minor child. The taxpayer must have paid the child support of at least the amount due for the year through a government sponsored support collection unit and the order must have been in effect for at least one-half of the year. You must file a D-40 form to use this exception. Complete Schedule N, DC Non- Custodial Parent EITC Claim, and attach to the D-40. Also enter the amount to be claimed on the Schedule U, Part 1B, Line 1. Please enter the number of qualified EITC dependents on Line 13a of the D-40EZ, or Line 27a of the D-40.

#### **Qualifying Child for EITC Purposes**

A qualifying child as defined by the IRS for the EITC is a child who is your son, daughter, stepchild, foster child, brother, sister, stepbrother, stepsister, or a descendant of any of them (for example, your grandchild, niece or nephew) and was:

- Under age 19 at the end of 2015; or
- Under age 24 at the end of 2015 and a full-time student; or
- Any age and permanently and totally disabled.

In addition, they must have lived with you in the US for more than half of 2015, unless you are claiming the EITC as a non-custodial parent (see D-40 instructions for Schedule N).

If your child was married at the end of the year, the child is not a qualifying child <u>unless</u> you can claim the child's exemption or you have been given the right to claim the exemption in an agreement signed by the child's custodial parent releasing the dependency exemption.

#### **Taxpayers Without A Qualifying Child**

Taxpayers without a qualifying child must use the DC Earned Income Tax Credit (EITC) Worksheet For Filers Without a Qualifying Child on page 12 to determine the DC EITC. You may need information from the federal instruction booklet concerning the Earned Income Credit to determine your eligibility for the DC Earned Income Tax Credit. If you do not have a qualifying child for the EITC and did not qualify for the federal credit due to your income, you may still qualify for the DC EITC.

# District of Columbia Earned Income Tax Credit (EITC) Worksheet For Filers Without A Qualifying Child

This worksheet is for taxpayers who do not have a qualifying child for the Earned Income Credit. If you have a qualifying child DO NOT USE THIS WORKSHEET.

If your earned income or federal adjusted gross income (fed AGI) is greater than \$24,040



#### YOU CANNOT CLAIM THIS CREDIT

## Section A: General Eligibility for the DC Childless Worker EITC.

If you qualified for the federal Earned Income Credit, go directly to Section B, below. If you did not qualify for the federal Earned Income Credit, answer these questions:

- 1. Were you, or your spouse/registered domestic partner if married filing jointly, or married filing separately on the same return, at least age 25, but not age 65 at the end of 2015? (born after December 31, 1950, and before January 2, 1991). If your spouse died in 2015 or if you are preparing a return for someone who died in 2015, see IRS Pub. 596 before you answer. If YES continue. If NO, STOP, you cannot claim the EITC.
- 2. Do you, and your spouse/registered domestic partner (if filing on the same tax return) have a social security number that allows you to work, or is valid for EITC purposes? (See the federal tax return instruction booklet for more information.) If YES, continue.
- 3. If you answer YES to any of the following questions, STOP, you are not eligible for the EITC. If you can answer NO to all the questions, go to step 4.
  - a. Is the filing status on your DC return "Married Filing separately"?
  - b. If you are unmarried, can you be claimed as a dependent on someone else's 2015 tax return, or are you someone else's qualifying child?
  - c. If you are married, and you are not filing with your spouse, can you be claimed as a dependent on someone else's 2015 tax return, or are you someone else's qualifying child?
  - d. On your federal return are you filing form 2555, or 2555EZ?
  - e. Is your investment income more than \$3400? (Investment income includes: taxable interest, tax-exempt interest, ordinary dividends and capital gains more than \$0)
  - f. Did you file form 4797 with your federal return?
  - g. Did you file Schedule E with your federal return?
  - h. Did you have income from the rental of personal property not used in trade or business on your federal return?
  - i. Did you elect to report child's interest and dividends on your federal return?
  - j. Are you a qualifying child of another person for the Earned Income Credit?

- 4. Were you or your spouse a nonresident alien for any part of 2015? If NO, continue. If YES, see the special rule. Special Rule for nonresident Aliens. If you are not married, and were a non-resident alien for any part of the year, STOP, you do not qualify for the EITC. If you were married, and both spouses were nonresident aliens for any part of the tax year, STOP, you do not qualify for the EITC. If only one spouse was a nonresident alien for any part of the year, you cannot claim the EITC unless your federal filing status is married filing jointly.
- 5. If you had income or loss from a passive activity, see IRS Pub. 596 to see if you can claim the EITC.

#### **SECTION B: Calculating Your Earned Income**

(For Individuals without federal Schedule SE, Schedule C, Schedule C-EZ, and who were not members of the clergy or statutory employees)

If you were self-employed at any time in 2015, or are filing federal Schedule SE because you were a member of the clergy or had church employee income, or are filing federal Schedule C or C-EZ as a statutory employee, <u>DO</u> NOT USE THIS WORKSHEET to figure out your earned income. See special instructions below.

This worksheet is for taxpayers without a qualifying child only. If you claimed the federal EITC on a 1040, 1040A, or 1040EZ, DO NOT USE THIS WORKSHEET to figure out your earned income. Report the earned income amount derived from the federal worksheet used to make your federal EITC claim on your 1040, 1040A, or 1040EZ.

1.	Enter the amount of your wages, salaries, tips, etc., (from federal Form 1040, 1040A, or 1040EZ)	1	
	TOTHI 1040, 1040A, 01 1040LZ)	1.	
2.	Enter any amount included on Line 1, that is a taxable scholarship or		
	fellowship grant not reported on a Form W-2	2.	
3.	Enter any amount included on Line 1, for work performed while an inmate in a penal institution	3.	
4.	Enter any amount included on Line 1 that you received as a pension or annuity from a nonqualified deferred compensation plan or nongovernmental section 457 plan. This amount may be shown in box 11 of Form W-2. If you received such an amount but box 11 is blank, contact your employer for the amount received	4.	
5.	Enter any amount included on Line 1, that is a Medicaid waiver payment you exclude from income	5.	
6.	Add Lines 2, 3, 4, and 5		
7.	Subtract Line 6 from Line 1	7.	
8.	Enter all of your nontaxable combat pay if you elect to include it in earned income	8.	
9	Add Lines 7 and 8. This is your earned income	9.	

Special instructions for Members of the Clergy, Statutory employees and those filing Schedule SE, Schedule C, or Schedule C-EZ. See IRS 1040 instruction, Worksheet B. Use the amount on line 4b as your earned income. (Ignore line 5). Clergy and Church employees take note of special instructions.

## **SECTION C: Figuring your DC Earned Income Credit**

Note: This Earned Income Credit Worksheet is for filers without a qualifying child only. If you are a filer with a qualifying child , DO NOT USE THIS WORKSHEET.

If your earned income or federal adjusted gross income (fed AGI) is greater than \$24,040, STOP, you cannot claim this credit.

1.	Enter your earned income from the Earned Income Worksheet	
2.	If earned income is less than \$6,580, multiply the amount by .0765, otherwise enter \$503. \$503 is the maximum amount that can be claimed.	
	This is your tentative EITC amount based on your earned income.  Complete the Lines below to determine the actual EITC amount	
3.	Enter your federal adjusted gross income (from Form 1040, 1040A or 1040EZ) 3.	
4.	Enter the higher of Line 1 or Line 34.	
E	If Line A is less than \$10.111 and the array the array they are line 2. This is	
Э.	If Line 4 is less than \$18,111, enter the amount from Line 2. This is your actual EITC. If you are a part-year resident, you must prorate the	
	credit attributable to the time of your DC residency. Enter this amount on Form D-40EZ, Line 13e or Form D-40, Line 27e	
6	If Line 4 is between \$18,111 and \$24,040 subtract \$18,111 from the	
0.	amount on Line 4, enter result	
7	Multiply the amount on Line 6 by 0.0848, enter result	
, .	manip, the amount on time of street is, once i social minimum.	
8.	Subtract line 7 from Line 2, enter result here. If less than zero, enter zero. If you are a part-year resident, you must prorate the credit	
	attributable to the time of your DC residency. This is your actual EITC. Enter this amount on Form D-40EZ, Line 13e, or Form D-40, Line 27e	

#### **Contributions**

There are three (3) DC contributions. Contributions will be deducted from the refund due or added to the tax due. You can contribute as much as you would like, however the smallest contribution you can make to any one fund is \$1.00.

#### DC Statehood Delegation Fund

Enter in Line 9B of the D-40EZ, or Part II Contribution, Line 1 of the Schedule U, and attach to the D-40.

Public Fund for Drug Prevention and Children at Risk

Enter in Line 9a of the D40EZ, or Part II Contribution, Line 2 of the Schedule U, and attach to the D-40.

#### Anacostia River Cleanup and Protection Fund

Enter in Line 9c of the D-40EZ, or Part II Contribution, Line 3 of the Schedule U, and attach to the D-40.

#### Tax tables

If your taxable income is \$100,000 or less, use the tax tables on pages 59 - 68 to find the tax on the Line 6 amount of the Form D-40EZ or Line 21 of the D-40.

If your taxable income is greater than \$100,000, for D-40EZ filers, use the Form D-40. D-40 filers use Calculation I on page 27 to determine your tax.

#### Tax paid with extensions

Report tax paid with extension of time to file or with original return if this is an amended return on Line 12 of the D-40EZ or Line 32 of the D-40.

#### **Refund Options**

There are three refund options offered for individual income tax returns. All individual income tax returns require that one of three refund options be selected.

#### 1. Direct deposit of refund

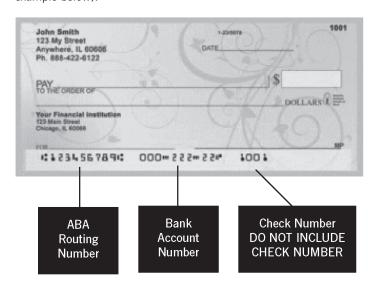
Direct Deposit Facts:

- 1. It's simple. You don't have to go to the bank to cash your check.
- 2. It's safe. No more lost, stolen or misplaced checks.
- 3. It's fast. Your money will be available the morning of the payment.

All new direct deposit requests (taxpayers requesting a direct deposit for the first time) will receive a paper check.

If you want your refund deposited directly in your bank account, complete the Direct Deposit Information above the signature line on the D-40 or D-40EZ. If the routing or account number begins with zeros, include the zeros.

Fill in the bank routing and account number information. You can obtain this information from the lower left portion of your check (see example below).



**NOTE:** Refer to your own check or financial institution for your numbers. The routing and account numbers may be in different places on your check.

Your routing number is the left-most number located on your check, identified as the American Banking Association (ABA) routing number. The ABA number identifies your bank uniquely within the direct deposit system. It must be:

- Nine (9) digits in length, including zeros;
- A current valid bank routing number.

Your account number:

- Is usually just to the right of your ABA routing number including zeros;
- Can be up to 17 digits long; and
- Can be both letters and numbers.

You may want to verify your account and routing numbers with your financial institution before filling in the information.

Fill in the oval to show the type of bank account. If you want the refund to go to a savings account instead of your checking account, you may need to contact your financial institution for the account and routing number information.

Check the ABA routing number and account number carefully. If your bank account information is incorrect or missing digits, the money can be deposited in someone else's account. Please double check your routing and account number. OTR is not liable for any ABA routing and account numbers reported on the return in error.

If you do not select the checking or savings oval, we will assume the refund will be deposited in your checking account. If the funds are returned to OTR, a paper check will be issued.

In the event of a rejection of direct deposit, refunds will be re-issued on a paper check.

**Note:** Identify theft and fraud using direct deposit has grown significantly nationally and locally in recent years. To minimize direct deposit/ identity theft refund fraud, OTR is converting new direct deposit refund requests to paper checks mailed to the taxpayer's address of record. Also see number 3, Paper Check section below for when paper checks will be issued.

## Refund direct deposit to a foreign account – International ACH Transaction (IAT)

If you request your refund to be direct deposited to an account outside of the United States, you will receive a paper check.

#### 2. DC Tax Refund Visa® Prepaid Card

If you want your refund on a **Visa® Prepaid Card**, choose Tax Refund Card under the Refund Options on the D-40 or D-40EZ form. However, refunds under \$2 or greater than \$4,000 do not qualify for the refund card. Non-qualified refunds will receive a paper check if direct deposit is not selected. If taxpayer is a first time filer, they can receive a refund card if it is within the threshold.

#### 3. Paper Check

A paper check will be issued if:

- no refund option is selected;
- the taxpayer selects this option, or direct deposit is not selected or if the taxpayer selects "Tax Refund Card" and the tax refund card is beyond the threshold for a refund card;
- taxpayer is a first time filer, even if they select direct deposit;
- there is a gap between filing i.e., filed in 2012 and 2013, but did not file in 2014; or
- the bank account changes from one year to the next.

#### **Refund status inquiry**

To check the status of your refund visit <a href="https://www.taxpayerservicecenter.com">www.taxpayerservicecenter.com</a>. You will need to enter your SSN and the refund amount you requested on your return.

#### **Third Party Designee**

If you want to authorize another person to discuss your 2015 tax return with the OTR, check the oval in the Third Party Designee block on page 2 of the D-40, or page 1 of the D-40EZ, and enter the designee's name and phone number. If you want to authorize your paid preparer, enter 'preparer' in the 'third party designee' block. If you are filing a joint return, checking the third party designee block oval constitutes authorization by both filers.

Checking the oval also gives the designee authorization to:

- Give OTR any information missing from your return;
- Contact OTR for information about processing your return and the status of any refund or payment; and
- Request, receive and/or respond to OTR notices related to your return.

The authorization does not:

- Give the designee the right to receive your refund;
- Bind you to any additional tax liability related to your return; or
- Otherwise represent you before OTR.

This authorization automatically ends on April 18, 2016 (without regard to extensions).

#### **Signature**

Sign and date your return. If your filing status is married filing jointly or married filing separately on the same return, both spouses/registered domestic partners must sign. If the return is not signed, it will be sent back to you. If the return was prepared by a paid tax preparer, the tax preparer must also sign the return and provide his or her identification (PTIN) and telephone number. You, the taxpayer(s) is/are responsible for the information prepared and submitted by a paid preparer.

Send in your original return and attachments, if applicable; <u>please</u> keep a copy for your records.

#### Do not understate your taxes

There may be a penalty if an understatement of the tax required to be shown on your return exceeds the greater of:

- 10% of the tax required to be shown on the return; or
- \$2,000

The penalty is 20% of the excess of the amount required to be shown on the return over the tax shown on the return.

#### **Preparer Tax Identification Number (PTIN)**

If you are a paid tax preparer, you are required to have an IRS PTIN issued by the IRS. If you use a paid preparer, they are required to have an IRS PTIN issued by the IRS. Although you may use a paid preparer, **you** the taxpayer(s) are responsible for the filing and payment of your tax return. A PTIN is a number issued and authorized by the IRS to file a return on your behalf. Please review the tax return before you allow a paid preparer to issue a return on your behalf.

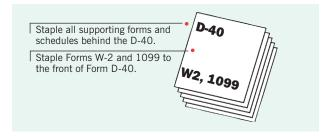
## Paid preparers must pay a penalty for understating taxes where:

- The refund or amount due is based on unrealistic information; or
- The preparer should have been aware of a relevant law or regulation; or
- Relevant facts about the return are not adequately disclosed.

Penalties range from \$250 to \$10,000.

## Assembling your D-40EZ or D-40 return

- Do not staple or otherwise damage the Bar Code located in the upper right hand corner of the form or schedule being attached;
- Do not cross out the tax year on the 2015 return. If you are not filing a 2015 individual income tax return, do not use this booklet. Request a booklet for the specific year you are filing by calling our Forms Center at (202) 442-6546, or visit our Customer Service Administration (CSA) at 1101 4th Street, SW, Washington, DC 20024. You may also visit our website at <a href="http://www.taxpayerservicecenter.com">http://www.taxpayerservicecenter.com</a> for prior year(s) individual income tax booklets/returns;
- Staple check or money order to the D-40P, Payment Voucher;
- Staple Forms W-2 and applicable 1099 to the front of your return;
- Staple any of the other required documents listed on this page in the upper left corner behind the return;



- Send in an original, signed DC return with attachments, if applicable, not a copy. Please fold your return once and use the return envelope provided;
- There are two adhesive mail labels on the back flap of the return envelope. If you are sending a <u>payment</u> with your return, use the PO Box 96169 label on the return envelope. If you are filing a return with <u>no payment due or refund return</u>, use the PO Box 96145 label.
- Copies of the federal return and schedules are not required to be filed with DC and should not be attached.

#### List of other required documents for D-40 filers.

Staple these behind the D-40 return in file order. (File order numbers can be found at the bottom of the forms)

- DC Schedule S (if claiming exemptions other than yourself);
- DC Schedule H;
- DC Schedule U;
- DC Schedule I;
- DC Schedule N;
- DC Form D-2210, Underpayment of Estimated Income Tax by Individuals;
- DC Form FR-147, Refund Claim for Deceased Taxpayer, with letters of administration and a copy of the death certificate;
- DC Form D-2440, Disability Income Exclusion (and any certification);
- DC Form D-2441, Child and Dependent Care Credit for <u>Part-Year</u> Residents.

If any of the above-referenced forms are needed, visit <a href="https://www.taxpayerservicecenter.com">www.taxpayerservicecenter.com</a>. Click "Tax Forms and Publications", "Individual Income Forms", and select form needed.

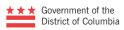
You may also contact our Forms Center at (202) 442-6546.

## **Low Income Credit Table**

## (This is not a tax table)

Use this table to determine the DC low income credit amount that you can claim. This is a non-refundable credit, which means it can reduce the DC tax you owe, but it will not directly result in a tax refund.

	Personal	exemptio	ons claime	ed on you	r federal re	eturn				
	1	2	3	4	5	6	7	8	9	10
Single										
Under 65 and not blind	133	223	311	402	534	669	801	936	1068	1203
Under 65 and blind	125	213	303	391	522	654	789	921	1056	1188
65 or over and not blind	125	213	303	391	522	654	789	921	1056	1188
65 or over and blind	115	205	293	383	507	642	774	909	1041	1176
Married or registered domestic partners filing	jointly (	or filing s	eparate	ly on the	e same re	eturn				
Both spouses/partners are under 65 and not blind		349	456	591	723	858	990	1125	1257	1392
Both spouses/partners are under 65 and one is bli	nd	327	426	558	693	825	960	1092	1227	1359
Both spouses/partners are under 65 and both are	blind	307	395	528	660	795	927	1062	1194	1329
One spouse/partner is 65 or over and neither is bli	nd	327	426	558	693	825	960	1092	1227	1359
One spouse/partner is 65 or over and one is blind		307	395	528	660	795	927	1062	1194	1329
One spouse/partner is 65 or over and both are blir	nd	285	375	495	630	762	897	1029	1164	1296
Both spouses/partners are 65 or over and not bline	d	307	395	528	660	795	927	1062	1194	1329
Both spouses/partners are 65 or over and one is b	lind	285	375	495	630	762	897	1029	1164	1296
Both spouses/partners are 65 or over and both are	blind	265	353	465	597	732	864	996	1131	1266
Married or registered domestic partners filing	separat	ely								
Under 65 and not blind	133	223	311	402	534	669	801	936	1068	1203
Under 65 and blind	113	201	291	379	504	636	771	903	1038	1170
65 or over and not blind	113	201	291	379	504	636	771	903	1038	1170
65 or over and blind	91	181	269	359	471	606	738	873	1005	1140
Head of household										
Under 65 and not blind	129	217	307	395	528	660	795	927	1062	1194
Under 65 and blind	119	209	297	387	513	648	780	915	1047	1182
65 or over and not blind	119	209	297	387	513	648	780	915	1047	1182
65 or over and blind	111	199	289	377	501	633	768	900	1035	1167
Qualifying Widow(er) with Dependent Child										
Under 65 and not blind		349	456	591	723	858	990	1125	1257	1392
Under 65 and blind		327	426	558	693	825	960	1092	1227	1359
65 or over and not blind		327	426	558	693	825	960	1092	1227	1359
65 or over and blind		307	395	528	660	795	927	1062	1194	1329
Low Income credit for dependent claimed by s										
a Your federal standard deduction from 1040, Li	ne 40; 10	040A, Lir	ne 24; or	1040EZ	, Line 5.		a \$			
b DC standard deduction							b \$		- 5,2	200
c Subtract Line b from Line a							c \$			
d Low Income Credit Using line c, refer to the tax tab tax amount. Enter it here and or			o find the o	correspond	ing		d \$			



2015 D-40EZ Income Tax Return for Single and Joint Filers with No Dependents

1 5	 1 0	 2 1	0 0	0 0

Tax	period	ending	(MMYY
	P		,

Revised 04/15

Personal inform	nation			Filing statu	Is: Singl	le, 🔘	Married f	ling joint	ly, R	egister	ed domestic p	artners filing jo
Your telephone n		and Data of Birth (MMDDV)	·///	Chausal	a/vagiatavad	damast	Depende		-			if amended ref
Tour Social Secur	ity number (SSN)	and Date of Birth (MMDDY	111)	Spouse	s/registereu	domest	ic partner	S 33IN &	ina Date	OI DITU	ı (MMDDYYYY	
Your first name		M.I. Last	name									
Spouse's/register	ed domestic partner's first	name M.I. Last	name									
Home address (n	umber, street and suite/ap	artment number if applicable	)								OFFICIAL	USE ONLY
											Vendor	ID#0000
City					State		Zip Code	+4				
1 Total wa	iges, salaries, tips,	unemployment compe	nsation	. etc.					1 \$			.00
	-	ry dividends. (If more th			D-40 )				2 \$			00
	sted gross income.	•	απ φ του <b>ι</b>	o, 1110 101111	2 10.)				3 \$			00
•			00.075	15 511		011.00	•				-	
or if clain	ned as a dependent on	temption. <i>If single, enter</i> another's tax return, enter	\$5,200						4 5			.00
	ible income. Line 3 n nan \$100,000 file form i	ninus Line 4. If Line 4 is eq D-40.	ual to or	more than	n Line 3, m	ake no	entry.		5 \$			.00
Tax. Us	e the tax tables to find	the tax on the Line 5 amοι	ınt.						6			.00
DC Low	Income Credit. Use	Calc. LIC/EITC to see if L	.IC <u>or</u> EI	TC is a gre	eater bene	fit. See	e instruct	ions.	7			.00
'a Enter ni	umber of exemption	s claimed on your fed	eral retu	urn.			7a					
Net tax.	Subtract Line 7 from I	ine 6. If Line 7 is equal to	or more	than Line	6, make n	o entry	<u>′</u> .		8			.00
a Contrib	ution to Public Fund	for Drug Prevention a	nd Chil	dren at F	Risk.				9a			.00
b Contrib	ution to DC Stateho	od Delegation Fund.							9b			.00
		tiver Cleanup and Prot		Fund.					9c			.00
)d		RESERVE	)						9d			.00
10 Tax and	/or contribution(s).	Add Lines 8, 9a, 9b, 9c ar	nd 9d.						10			.00
11 Total Do	c income tax withher	eld, shown on Forms W-2	and 1099	9 – attach	these form	ıs.			11			.00
12 Tax paid	d with extension of t	ime to file or with origi	nal retu	ırn if this	is an am	ende	d returr		12			.00
3 DC Ear	ned Income Tax Cre	<u>dit.</u> Leave blank if you took L	ine 7 DC	Low Incom	e Credit (LIC	C)						
3a Enter no	umber of qualified E	ITC children.	13	b Enter	your earn	ned in	come a	mount	13b			.00
3c For filer	s <b>with</b> qualifying ch	ildren. Enter federal E	IC \$		00	x.40	Enter re	esult >	13d			.00
3e For filer	s without qualifying	children. See instruction	s for spec	cial calculat	ions. Enter	r result	>		13e			.00
4 Total tax	c payments and cre	dits. Add lines 11, 12 and	1 13d or 1	13e.					14			.00
I5 Refund.	If Line 14 is the larger,	subtract Line 10 from Line	14.						15			.00
l6 Amount	owed. If Line 10 is the	e larger, subtract Line 14 fro	om Line 1	0. See pa	yment optic	ons in i	nstructio	1S.	16			.00
7 Penalty	\$	.00 Interest \$		.0	00 See insti	ructions	s. Enter r	esult >	17			.00
8 TOTAL	AMOUNT DUE. Add	l lines 16 and 17.							18			.00
	nt come from an accou			Yes	No S	See ins	struction	S.				00
		ine 17 (results) from Line			notruotion	_			19			.00
	go to an account outsi		O No		nstructions					! .!	ual a	
<u>etuna Optioi</u> Iark one refu		the tax refund card and pect deposit Tax re	orogram efund ca		<b>s, visit our</b> Paper cl		ile <u>otr.do</u>	.gov/ref	unaprep	<u>Jaiucai</u>	ius.	
	. To have your refund dep				· ·		d ontor he	nk routin	a and as	oount :	numbors Sca	instructions
•		posited to your checking		<i>avings</i> acco ccount Nu		уат апс	i enter Da	rik routiñ	g and ac	count f	numbers. See	IIISU UCUONS.
	g Number	was to dia this				tor t	nor:-	1 mk = :		£ 41 '	0 moon C :	two atteres
hird party design esignee's name	ee 10 autnorize another pe	erson to discuss this return wi	th OIR, fil	II In here (	and en		name and ne numbe		iumber o	ı that p	erson. See ins	structions.
ignature Under p our signature	penalties of law, I declare that	I have examined this return and, to Date	the best o	f my knowled Preparer's s		ct. Decla	ration of pa	id prepare	r is based	on inforr	mation available Date	to the preparer.
ouse's/registered d	omestic partner's signature if f	iling jointly Date		Preparer's Ta	ax Identification	on Numb	er (PTIN)	PTII	N telephon	e numbe	er	

## Instructions for the D-40EZ

#### Personal information (SSN, name, address, telephone number)

Refer to page 8 of the General Instructions to prepare personal information.

#### Filing status

Refer to page 8 of the General Instructions regarding filing status, and fill in the appropriate filing status.

**Line 1** Total wages, salaries, tips, unemployment compensation, etc. Enter amount from 1040, 1040A, 1040EZ, 1040NR, or 1040NR-EZ.

Line 2 Taxable interest and ordinary dividends. If more than \$1,500, file the Form D-40.

Taxable interest should be shown on your Forms 1099-INT, 1099-OID, or substitute statements. Include interest from series EE, HH and I US savings bonds. Do not report any tax-exempt interest from box 8 or 9 of Form 1099-INT. Report on Line 2:

- If you have any interest received from a seller-financed mortgage and the buyer used the property as a personal residence;
- If you have accrued interest from a bond;
- If you are reporting original issue discount (OID) in an amount less than the amount shown on the IRS Form 1099-OID;
- If you are reducing your interest income on a bond by the amount of the amortized bond premium;
- · If you received interest or ordinary dividends as a nominee; or
- If you had a foreign account or you received a distribution from, or were a grantor of, or transferor to, a foreign trust.

<u>Foreign accounts.</u> If you own more than 50% of the stock in any corporation that owns one or more foreign bank accounts; or if any time during 2015 you had an interest in or signature or other authority over a financial account in a foreign country (such as a bank account, securities account, or other financial account) unless:

- The combined value of the accounts was \$10,000 or less during the whole year:
- The accounts were with a US military banking facility operated by a US financial institution;
- You were an officer or employee of a commercial bank that is supervised by the Comptroller of the Federal Reserve System, or the Federal Deposit Insurance Corporation; the account was in your employer's name; and you did not have a personal financial interest in the account;
- You were an officer or employee of a domestic corporation with securities listed on a national securities exchange or with assets of more than \$10 million and 500 or more shareholders of record; the account was in your

employer's name; you did not have a personal financial interest in the account; and the corporation's chief financial officer has given you written notice that the corporation has filed a current report that includes the account.

Report any income shown in Box 1a of the Forms 1099-DIV or substitute statements. You may refer to the General Instructions for Schedule B – Interest and Ordinary Dividends from <a href="http://www.irs.gov.">http://www.irs.gov.</a>

**Line 3** DC Adjusted Gross Income. Add Lines 1 and 2.

**Line 4** Standard deduction plus exemption. Refer to page 9 of the General Instructions regarding standard deduction and personal exemptions.

**Line 5** DC taxable income. Line 3 minus Line 4. If Line 4 is equal to or more than Line 3, make no entry. If more than \$100,000, file the Form D-40. Refer to page 15 of the General Instructions.

**Line 6** Tax. Refer to page 15 of the General Instructions.

Line 7 DC Low Income Credit. Refer to page 10 of the General Instructions.

**Line 7a** Number of exemptions claimed on federal return. Enter the number of federal exemptions.

**Line 8** Net Tax. Subtract Line 7 from Line 6. If Line 7 is equal to or more than Line 6, make no entry.

Lines 9a, 9b and 9c Refer to page 15 of the General Instructions.

#### Line 9d RESERVED

Line 10 Tax and/or contributions. Add Lines 8, 9a, 9b, 9c, and 9d (if applicable)

 $\mbox{\bf Line}~\mbox{\bf 11}$  Total DC income tax withheld. Refer to page 8 of the General Instructions.

**Line 12** Tax paid with extension of time to file or with original return if this is an amended return. Refer to page 15 of the General Instructions.

 $\mbox{\bf Line~13}$  DC Earned Income Tax Credit. Refer to page 11 of the General Instructions.

**Line 13a** Number of Qualified EITC Children. Enter the number of qualified children as defined on page 11 of the General Instructions.

**Line 13b** Enter your earned income amount.

**Line 13c** Enter your federal earned income credit (for taxpayers with qualifying children only).

**Line 13d** Multiply federal EIC x .40 and enter result (for taxpayers with qualifying children only).

**Line 13e** For filers without qualifying children, use the DC Earned Income Tax Credit Worksheet For Filers Without A Qualifying Child on page 12 to determine DC EITC credit. Enter result.

Line 14 Total tax payments and credits. Add lines 11-13.

**Line 15** Refund. If Line 14 is the larger, subtract Line 10 from Line 14. Include contributions. Answer the IAT question; refer to page 15 of the General Instructions.

**Line 16** Amount Owed. If Line 10 is the larger, subtract Line 14 from Line 10. Refer to payment options on page 6 of the General Instructions.

**Line 17** Penalty and interest. Enter any underestimated penalty and interest owed in the appropriate boxes. Refer to page 7 of the General Instructions.

## **DC Low Income Credit or DC Earned Income Tax Credit**

**Calculation LIC/EITC** <u>Take only one</u> of these credits. (Use this calculation to determine which is better for you to claim. Both credits must be prorated to the time of residency for part-year residents.)

a Tax from D-40EZ, Line 6 a
b Low income credit b
c Enter the lesser of Line a or Line b c

d

е

d Federal Earned Income Credit (claimed on 1040, 1040A, or 1040EZ)

e DC Earned Income Tax Credit rate for filers with qualifying children. Multiply Line d x .40

f DC Earned Income Tax Credit for filers without qualifying children. From DC Earned Income Tax Credit Worksheet For Filers Without a Qualifying Child

Compare Line c to Line e or Line f

If Line c amount is greater or equal to Line e or Line f, enter it on D-40EZ, Line 7. If Line e or Line f amount is greater than line c, enter the Line e or Line f amount on D-40EZ, Line 13d or Line 13e, as applicable.

**Line 18** Total amount due. Add lines 16 and 17.


**Line 19** Total refund. Subtract Line 17 (results) from Line 15.

**Refund Options.** Refer to page 15 of the General Instructions.

**Third Party Designee.** Refer to page 16 of the General Instructions.

**Signature.** Refer to page 16 of the General Instructions.

**PTIN.** Refer to page 16 of the General Instructions.



2015 D-40EZ Income Tax Return for Single and Joint Filers with No Dependents

1 5	 1 0	 2 1	0 0	0 0

Tax	period	ending	(MMYY
	P		,

Revised 04/15

Personal inform	nation			Filing statu	Is: Singl	le, 🔘	Married f	ling joint	ly, R	egister	ed domestic p	artners filing jo
Your telephone n		and Data of Birth (MMDDV)	·///	Chausal	a/vagiatavad	damast	Depende		-			if amended ref
Tour Social Secur	ity number (SSN)	and Date of Birth (MMDDY	111)	Spouse	s/registereu	domest	ic partner	S 33IN &	ina Date	OI DITU	ı (MMDDYYYY	
Your first name		M.I. Last	name									
Spouse's/register	ed domestic partner's first	name M.I. Last	name									
Home address (n	umber, street and suite/ap	artment number if applicable	)								OFFICIAL	USE ONLY
											Vendor	ID#0000
City					State		Zip Code	+4				
1 Total wa	iges, salaries, tips,	unemployment compe	nsation	. etc.					1 \$			.00
	-	ry dividends. (If more th			D-40)				2 \$			00
	sted gross income.	•	απ φ του <b>ι</b>	o, 1110 101111	2 10.)				3 \$			00
•			00.075	15 511		011.00	•				-	
or if clain	ned as a dependent on	temption. <i>If single, enter</i> another's tax return, enter	\$5,200						4 5			.00
	ible income. Line 3 n nan \$100,000 file form i	ninus Line 4. If Line 4 is eq D-40.	ual to or	more than	n Line 3, m	ake no	entry.		5 \$			.00
Tax. Us	e the tax tables to find	the tax on the Line 5 amοι	ınt.						6			.00
DC Low	Income Credit. Use	Calc. LIC/EITC to see if L	.IC <u>or</u> EI	TC is a gre	eater bene	fit. See	e instruct	ions.	7			.00
'a Enter ni	umber of exemption	s claimed on your fed	eral retu	urn.			7a					
Net tax.	Subtract Line 7 from I	ine 6. If Line 7 is equal to	or more	than Line	6, make n	o entry	<u>′</u> .		8			.00
a Contrib	ution to Public Fund	for Drug Prevention a	nd Chil	dren at F	Risk.				9a			.00
b Contrib	ution to DC Stateho	od Delegation Fund.							9b			.00
		tiver Cleanup and Prot		Fund.					9c			.00
)d		RESERVE	)						9d			.00
10 Tax and	/or contribution(s).	Add Lines 8, 9a, 9b, 9c ar	nd 9d.						10			.00
11 Total Do	c income tax withher	eld, shown on Forms W-2	and 1099	9 – attach	these form	ıs.			11			.00
12 Tax paid	d with extension of t	ime to file or with origi	nal retu	ırn if this	is an am	ende	d returr		12			.00
3 DC Ear	ned Income Tax Cre	<u>dit.</u> Leave blank if you took L	ine 7 DC	Low Incom	e Credit (LIC	C)						
3a Enter no	umber of qualified E	ITC children.	13	b Enter	your earn	ned in	come a	mount	13b			.00
3c For filer	s <b>with</b> qualifying ch	ildren. Enter federal E	IC \$		00	x.40	Enter re	esult >	13d			.00
3e For filer	s without qualifying	children. See instruction	s for spec	cial calculat	ions. Enter	r result	>		13e			.00
4 Total tax	c payments and cre	dits. Add lines 11, 12 and	1 13d or 1	13e.					14			.00
I5 Refund.	If Line 14 is the larger,	subtract Line 10 from Line	14.						15			.00
l6 Amount	owed. If Line 10 is the	e larger, subtract Line 14 fro	om Line 1	0. See pa	yment optic	ons in i	nstructio	1S.	16			.00
7 Penalty	\$	.00 Interest \$		.0	00 See insti	ructions	s. Enter r	esult >	17			.00
8 TOTAL	AMOUNT DUE. Add	l lines 16 and 17.							18			.00
	nt come from an accou			Yes	No S	See ins	struction	S.				00
		ine 17 (results) from Line			notruotion	_			19			.00
	go to an account outsi		O No		nstructions					! .!	ual a	
<u>etuna Optioi</u> Iark one refu		the tax refund card and pect deposit Tax re	orogram efund ca		<b>s, visit our</b> Paper cl		ile <u>otr.do</u>	.gov/ref	unaprep	<u>Jaiucai</u>	ius.	
	. To have your refund dep				· ·		d ontor he	nk routin	a and as	oount :	numbors Sca	instructions
•		posited to your checking		<i>avings</i> acco ccount Nu		уат апс	i enter Da	rik routiñ	g and ac	count f	numbers. See	IIISU UCUONS.
	g Number	was to dia this				tor t	nor:-	1 mk = :		£ 41 '	0 moon C :	two atteres
hird party design esignee's name	ee 10 autnorize another pe	erson to discuss this return wi	th OIR, fil	II In here (	and en		name and ne numbe		iumber o	ı that p	erson. See ins	structions.
ignature Under p our signature	penalties of law, I declare that	I have examined this return and, to Date	the best o	f my knowled Preparer's s		ct. Decla	ration of pa	id prepare	r is based	on inforr	mation available Date	to the preparer.
ouse's/registered d	omestic partner's signature if f	iling jointly Date		Preparer's Ta	ax Identification	on Numb	er (PTIN)	PTII	N telephon	e numbe	er	

## Instructions for the D-40EZ

#### Personal information (SSN, name, address, telephone number)

Refer to page 8 of the General Instructions to prepare personal information.

#### Filing status

Refer to page 8 of the General Instructions regarding filing status, and fill in the appropriate filing status.

**Line 1** Total wages, salaries, tips, unemployment compensation, etc. Enter amount from 1040, 1040A, 1040EZ, 1040NR, or 1040NR-EZ.

Line 2 Taxable interest and ordinary dividends. If more than \$1,500, file the Form D-40.

Taxable interest should be shown on your Forms 1099-INT, 1099-OID, or substitute statements. Include interest from series EE, HH and I US savings bonds. Do not report any tax-exempt interest from box 8 or 9 of Form 1099-INT. Report on Line 2:

- If you have any interest received from a seller-financed mortgage and the buyer used the property as a personal residence;
- If you have accrued interest from a bond;
- If you are reporting original issue discount (OID) in an amount less than the amount shown on the IRS Form 1099-OID;
- If you are reducing your interest income on a bond by the amount of the amortized bond premium;
- · If you received interest or ordinary dividends as a nominee; or
- If you had a foreign account or you received a distribution from, or were a grantor of, or transferor to, a foreign trust.

<u>Foreign accounts.</u> If you own more than 50% of the stock in any corporation that owns one or more foreign bank accounts; or if any time during 2015 you had an interest in or signature or other authority over a financial account in a foreign country (such as a bank account, securities account, or other financial account) unless:

- The combined value of the accounts was \$10,000 or less during the whole year:
- The accounts were with a US military banking facility operated by a US financial institution;
- You were an officer or employee of a commercial bank that is supervised by the Comptroller of the Federal Reserve System, or the Federal Deposit Insurance Corporation; the account was in your employer's name; and you did not have a personal financial interest in the account;
- You were an officer or employee of a domestic corporation with securities listed on a national securities exchange or with assets of more than \$10 million and 500 or more shareholders of record; the account was in your

employer's name; you did not have a personal financial interest in the account; and the corporation's chief financial officer has given you written notice that the corporation has filed a current report that includes the account.

Report any income shown in Box 1a of the Forms 1099-DIV or substitute statements. You may refer to the General Instructions for Schedule B – Interest and Ordinary Dividends from <a href="http://www.irs.gov.">http://www.irs.gov.</a>

**Line 3** DC Adjusted Gross Income. Add Lines 1 and 2.

**Line 4** Standard deduction plus exemption. Refer to page 9 of the General Instructions regarding standard deduction and personal exemptions.

**Line 5** DC taxable income. Line 3 minus Line 4. If Line 4 is equal to or more than Line 3, make no entry. If more than \$100,000, file the Form D-40. Refer to page 15 of the General Instructions.

**Line 6** Tax. Refer to page 15 of the General Instructions.

Line 7 DC Low Income Credit. Refer to page 10 of the General Instructions.

**Line 7a** Number of exemptions claimed on federal return. Enter the number of federal exemptions.

**Line 8** Net Tax. Subtract Line 7 from Line 6. If Line 7 is equal to or more than Line 6, make no entry.

**Lines 9a, 9b and 9c** Refer to page 15 of the General Instructions.

#### Line 9d RESERVED

Line 10 Tax and/or contributions. Add Lines 8, 9a, 9b, 9c, and 9d (if applicable)

 $\mbox{\bf Line 11}$  Total DC income tax withheld. Refer to page 8 of the General Instructions.

**Line 12** Tax paid with extension of time to file or with original return if this is an amended return. Refer to page 15 of the General Instructions.

 $\mbox{\bf Line~13}$  DC Earned Income Tax Credit. Refer to page 11 of the General Instructions.

**Line 13a** Number of Qualified EITC Children. Enter the number of qualified children as defined on page 11 of the General Instructions.

**Line 13b** Enter your earned income amount.

**Line 13c** Enter your federal earned income credit (for taxpayers with qualifying children only).

**Line 13d** Multiply federal EIC x .40 and enter result (for taxpayers with qualifying children only).

**Line 13e** For filers without qualifying children, use the DC Earned Income Tax Credit Worksheet For Filers Without A Qualifying Child on page 12 to determine DC EITC credit. Enter result.

Line 14 Total tax payments and credits. Add lines 11-13.

**Line 15** Refund. If Line 14 is the larger, subtract Line 10 from Line 14. Include contributions. Answer the IAT question; refer to page 15 of the General Instructions.

**Line 16** Amount Owed. If Line 10 is the larger, subtract Line 14 from Line 10. Refer to payment options on page 6 of the General Instructions.

**Line 17** Penalty and interest. Enter any underestimated penalty and interest owed in the appropriate boxes. Refer to page 7 of the General Instructions.

## **DC Low Income Credit or DC Earned Income Tax Credit**

**Calculation LIC/EITC** <u>Take only one</u> of these credits. (Use this calculation to determine which is better for you to claim. Both credits must be prorated to the time of residency for part-year residents.)

a Tax from D-40EZ, Line 6 a
b Low income credit b
c Enter the lesser of Line a or Line b c

d

е

d Federal Earned Income Credit (claimed on 1040, 1040A, or 1040EZ)

e DC Earned Income Tax Credit rate for filers with qualifying children. Multiply Line d x .40

f DC Earned Income Tax Credit for filers without qualifying children. From DC Earned Income Tax Credit Worksheet For Filers Without a Qualifying Child

Compare Line c to Line e or Line f

If Line c amount is greater or equal to Line e or Line f, enter it on D-40EZ, Line 7. If Line e or Line f amount is greater than line c, enter the Line e or Line f amount on D-40EZ, Line 13d or Line 13e, as applicable.

**Line 18** Total amount due. Add lines 16 and 17.

**Line 19** Total refund. Subtract Line 17 (results) from Line 15.

**Refund Options.** Refer to page 15 of the General Instructions.

**Third Party Designee.** Refer to page 16 of the General Instructions.

**Signature.** Refer to page 16 of the General Instructions.

**PTIN.** Refer to page 16 of the General Instructions.

## **Instructions for the D-40**

To complete your D-40 return, you will need to do a series of calculations contained in these instructions and copy many of the line items and totals on your D-40. You may also need to attach DC schedules, forms and worksheets to your D-40 if you complete any of the DC forms. Unless instructed otherwise, if you complete any part of any Schedules H, I, N, S, or U, attach it to your return, in the order defined in General Instructions, page 16.

#### Schedule H, Homeowners and Renter Property Tax Credit.

This schedule allows eligible residents to claim a property tax credit against their DC income tax liability. The total 2015 federal adjusted gross income (AGI) of your "tax filing unit" cannot exceed \$40,000 (under age 70) or \$60,000 (age 70 or older). Do not claim this credit for an exempt property owned by a government, a house of worship or a non-profit organization. See Schedule H in this booklet.

Note: If you are filing a D-40, you must file DC Schedule H with it. If you are not required to file a D-40 (or D-40EZ), the DC Schedule H can be filed by itself.

#### Schedule I, Additions to and Subtractions from Federal AGI.

This schedule contains two calculations, one for additions and another for subtractions from federal AGI. See Schedule I in this booklet.

If you took the 30% or 50% federal bonus depreciation and/or the additional Internal Revenue Code (IRC) Section 179 expenses on your federal return, enter the total on Schedule I, Calculation A, Line 3.

#### Schedule N. DC Non-Custodial Parent EITC Claim.

Use this schedule to determine whether a non-custodial parent making court-ordered child support payments may claim the DC EITC. See Schedule N in this booklet.

#### Schedule S, Supplemental Information and Dependents.

If claiming dependents, use Schedule S to list each dependent's name, social security number (SSN), relationship and date of birth (DOB). If filing head of household use Schedule S to report dependents or other qualifying non-dependent person. Do not include an exemption for the qualifying non-dependent person. Calculation G is used to determine the number of exemptions you may claim. Calculation J is used to determine the DC tax amount for married or registered domestic partners filing separately on the same return. You may also use Schedule S to claim an exemption for yourself or your spouse/registered domestic partner for being blind and/or over 65.

#### Schedule U, Additional Miscellaneous Credits and Contributions.

This schedule lists certain additional non-refundable and refundable credits you may be able to claim. It also lists several contributions funds to which you may wish to contribute. See Schedule U in this booklet.

Schedule U includes the amount DC domiciliary taxpayers may claim as a credit for individual income tax paid to other state(s) if the income taxed by that state is derived from that state and that income would be taxable in DC is of a kind taxed by DC. The tax paid to a state is the total state tax liability shown on the state tax return. (It is not the state withholding shown on your Form W-2.) The credit is limited to the rate of tax charged in the District. If you are a statutory resident, the state in which you are domiciled gives you a credit for the taxes paid to DC.

Complete Calculation K on page 23, to determine your out of state credit. Enter the credit amount on Schedule U, Part 1a, Line 2. If you paid tax to more than one state, enter the respective amounts and other state codes in the spaces provided.

**Credit for certain DC Government employees who are DC residents and first-time DC homebuyers.** This \$2,000 credit is available to all DC government employees, employees of a DC public charter school, and any person who has accepted an offer to be a DC police officer, firefighter, emergency medical technician, public school teacher or a teacher at a DC public charter school. Except for DC police officers, the tax credit is limited to those employees who purchased <a href="thirst-principal residence">their first-principal residence</a> in DC on or after October 1, 2007, and who are enrolled in the **Employer Assisted Housing Program (EAHP)** offered by the DC Department of Housing and Community Development. The credit is available for a 5-year period. This credit is being phased out and shall not apply to a home purchase with a settlement date after March 30, 2015. Enter \$2,000 on Schedule U, Part 1a, Line 5.

No DC credit is allowed for any other tax imposed by a state, including the following:

- Corporate franchise tax;
- License tax;
- Excise tax;
- Unincorporated business franchise tax; and
- Occupation tax.

Non-refundable Credits - There are two non-refundable credits, which took effect in 2014, for alternative fuel vehicle conversion and infrastructure. See D.C. Code Sections 47-1806.12 and 47-1806.13. A credit up to 50% of the costs for purchase and installation of qualified alternative fuel storage and dispensing or charging equipment per qualified alternative fuel vehicle refueling property or private residence. The credit shall not exceed \$1,000 per vehicle charging station for a private residence and \$10,000 per qualified alternative fuel vehicle refueling property or vehicle charging station. The cost of the purchase of the land on which the refueling or charging station will be located or the construction or purchase of any structure is not included in the equipment or labor costs. The unused credit can be carried over for two future years.

Calculation K Out-of-state income tax credit							
a Amount of income tax paid to other state(s), enter from the other state(s) return(s).	а						
b Income subject to income tax in other states and received while a resident of DC.	b						
c DC adjusted gross income from D-40, Line 14.	С						
d Divide Line b by Line c. (Enter the percent.)	d						
e DC Tax from D-40, Line 21.	е						
f Maximum out-of-state credit. Multiply Line e by Line d.	f						
g Enter the lesser of Line a or Line f. Also enter on Schedule U, Part 1a Line 2.	g						

A credit, not to exceed \$19,000 per vehicle, up to the tax liability, for 50% of the cost of equipment and labor per vehicle for vehicle owners who modify their existing petroleum derived gasoline or diesel fuel vehicle into a vehicle capable of operating on one of a list of the listed acceptable operating fuels:

- a. At least 85% Ethanol,
- b. Natural gas,
- c. Compressed natural gas,
- d. Liquefied natural gas,
- e. Liquefied petroleum gas,
- f. Biodiesel (excluding kerosene),
- g. Electricity from a vehicle charging station, or
- h. Hydrogen.

Any unused credit for vehicle conversion cannot be carried forward.

If you are claiming one of these credits, complete the residential form, Alternative Fuel Vehicle Conversion and Infrastructure Credits available online only. Retrieve this form at <a href="https://www.taxpayerservicecenter.com">www.taxpayerservicecenter.com</a>, by clicking on 'Forms', 'Alternative Fuel Vehicle Infrastructure and Conversion Residential Form' under Individual Income and Fiduciary Tax Forms and Publications; attach it to the D-40, Schedule U.

If gross income derived from the operation of an alternative fuel dispensing or charging station exceeds \$12,000, you must file a DC Form D-30, Unincorporated Franchise Tax Return.

**Personal Information.** Refer to General Instructions page 8.

**Filing for a deceased taxpayer.** Fill in the oval for a deceased taxpayer at the top of the page of the D-40.

If a taxpayer died in 2015 or 2016 before filing a return, a return must be filed for that person. Complete a D-40 on the correct year's tax return and provide the deceased person's information, not your own. Do not adjust the deceased's income, exemptions or deductions to reflect the date of death, unless a D-41 is being filed for the remainder of the year after the date of death. Tax preparers, other than the surviving spouse/registered domestic partner, such as executors, attorneys, or other personal representatives, must attach letters of administration. If a refund is due, all tax preparers must attach a completed FR-147, Statement of Persons Claiming Refund Due a Deceased Taxpayer, found on <a href="https://www.taxpayerservicecenter.com">www.taxpayerservicecenter.com</a> and a copy of the death certificate. Do not use the federal form to request a DC refund.

## **Filing Status**

Refer to General Instructions, page 8.

#### (Note: Calculations A and B are on Schedule I)

Calculation C Standard deduction for part-year DC residents							
a Your standard deduction. See instructions, page 9.	а						
b Number of months you lived in DC from D-40, Line 2.	b						
C Divide Line a by the number 12.	С						
d Part-year DC standard deduction. Multiply Line c by Line b, enter here and on D-40, Line 16.	d						
Calculation D DC Itemized deductions for part-year DC residents.							
a Total Itemized Deductions from Schedule A, Forms 1040 or 1040NR.	a						
b Portion of Line a that applies to the time you were a DC resident.	b						
c Portion of your state and local tax or state and local sales tax deduction from Schedule A, Line 5; or 1040NR, Schedule A, Line 1, that was paid to DC.	С						
d DC itemized deductions Subtract Line c from Line b. If your District AGI is equal to or less than \$200,000 (\$100,000 if Married filing separately) stop here and enter this amount on Line 16 of the D-40.	d						

**Note:** If your District AGI is greater than \$200,000 (\$100,000 if Married filing separately) continue below to determine the allowable itemized deductions

e Enter the sum of Form 1040 Schedule A Lines 4, 14 & 20 allocable to the time you were a DC resident.	е
f Subtract amount on Line e from the amount on Line d.	f
g Enter the amount of DC AGI.	g
h Enter \$200,000 (or \$100,000 if MFS).	h
i Subtract Line h entry from Line g entry.	i
j Multiply Line i entry by 5%.	j
k Subtract amount on Line j from amount on Line f (If < 0, enter 0).	k
I Add the amounts on Lines e and k (enter this on Line 16 of the D-40).	1

### **Part-Year Residents**

**NOTE:** A temporary absence (even a lengthy one) from your permanent home does not make you a part-year resident. If filing as a part-year resident, you will be given guidance for completing your D-40 throughout these instructions.

You are a part-year DC resident if, during the year, you moved out of DC with the intent to permanently leave or moved into DC with the intent to permanently stay.

A DC taxpayer domiciled in DC during the tax year, is a full-time DC resident unless he or she changes domicile during the tax year. In such case, he or she will be a part-year resident for the period not domiciled in DC.

A DC taxpayer present in DC for 183 days or more and not domiciled in DC during the tax year is a part-time resident for the period present in DC. Number of months of DC residency. Divide the number of days lived in DC by 30 to determine the number of months of residency. Any remainder over 15 days counts as a full month.

Example: 196 days of residency in DC divided by 30 = 7 months (6 months plus one month due to the 16 day remainder).

"Domicile" is where a person has his or her permanent home. To change domicile, you have to abandon the previous domicile and establish a new one in another state with the intent to remain. If you resided in DC for only part of 2015, allocate your DC income and deductions attributable to the time of your DC residency. Also prorate your exemptions and credits.

If DC was your home or permanent residence for less than a year, fill in the oval on Line 2 of the D-40, complete the applicable months in the "from" and "to" boxes, and enter the number of months in DC. Complete Calculation C for standard deduction and Calculation D for DC itemized deductions showing the type and amount of income received:

- During the time you resided in DC;
- During the time you were a non-resident; and
- The total income reported on your federal return.

Before completing the D-40, calculate the following:

- Income received when you were a resident of DC, and when you resided outside of DC; and
- Deductible expenses paid when you resided in DC and when you resided outside of DC. The same allocation is required for exemptions, credits, and other deductions.

If you received a state income tax refund while not a resident of DC; do not include it in DC income.

If you claimed itemized deductions on your federal income tax return, include, for DC purposes, only those relating to the time you were a DC resident. Your federal worksheet will assist you in completing Schedule I (Calculations A and B) and Calculation D (if applicable). Keep a copy of your worksheet, a copy of your tax return and all calculations.

If you resided in DC for only part of 2015, allocate your DC income and deductions attributable to the time of your DC residency. Also prorate your exemptions and credits.

**Standard deduction for part-year DC residents.** Adjust your standard deduction to reflect the number of months you were a DC resident. Complete Calculation C on page 24.

**Itemized deductions for part-year DC residents.** If your DC AGI is \$200,000 or less and you were a part-year resident, complete Calculation D on page 24.

Calculation E DC exemption amount	t for part-year DC residents
a Number of exemptions from D-40 Line 17.	
b Exemption amount per month (\$1,775 divided by 12).	x \$147.92
C Multiply Line b by Line a.	
d Number of months you lived in DC from D-40, Line 2.	
e Exemption amount  Multiply Line c by Line d. Enter here and on D-40, Line 18.	

Effective January 1, 2011, DC Official Code \$47-1803.03 (b-4) provides that certain DC itemized deductions of DC taxpayers with over \$200,000 of DC AGI (\$100,000 for a separate return filed by a married individual) will be limited. Reduce the DC itemized deduction amount by 5% of DC AGI in excess of \$200,000 (\$100,000 for a separate return filed by a married individual). The itemized deductions that are not subject to the 5% limitation are medical and dental expenses, expenses incurred in the production of investment interest and casualty or theft loss deduction.

If your DC deductions are limited and you were a part-year DC resident, complete Calculation D on page 24.

**Number of exemptions for part-year DC residents.** Reduce the full exemption amount to reflect the number of months you were a DC resident. Complete Calculation E on page 25.

NOTE: Calculation G - Number of exemptions is on Schedule S - Supplemental Information and Dependents.

Credit for child and dependent care expenses for part-year DC residents. Complete the DC Form D-2441 and enter the amount from Line 5 on Line 22 of the D-40. Attach a copy of your DC Form D-2441.

Do not include income tax withheld for other states in the DC tax withheld, Line 30, D-40.

#### **Income Information Section**

- Copy Line a through d from the appropriate lines on the federal return. Do not recalculate any amounts or totals.
- Not all items will apply to you. Fill in only those that do. If the amount is zero, leave the line blank.
- If you had a loss for Lines b, c, d, 3, 6, 14 or 20, fill in the "Fill in if loss" oval to indicate that the figure entered is a negative one. Do not enter a minus sign or brackets in the boxes.

**Line a Wages, salaries, unemployment compensation, and/or tips** Enter the amount from your federal 1040,1040a, 1040EZ, 1040NR, or 1040NREZ, plus any unemployment compensation received.

All unemployment compensation received in 2015 is taxable.

#### Line b Business income or loss

Enter the amount from your 1040 or 1040NR. If you had gross income from DC sources, of more than \$12,000 from a non-incorporated business or business activity, do not include on the D-40. You are required to file a D-30 return.

#### Line c Capital gains or losses

Enter the amount from your 1040 or 1040NR. The maximum allowable annual capital loss claim is \$3000 (\$1500 if married or registered domestic partner filing separately).

Calculation F DC Itemized deductions for full-year DC residents									
a Total itemized deductions from Form 1040, 1040NR, 1040NR-EZ.									
b State and local income tax <u>or</u> state and local general sales tax deduction from 1040, or 1040NR.									
c DC itemized deductions. Subtract Line b from Line a, If your District AGI is equal to or less than \$200,000									
(\$100,000 if Married filing separately), stop here and enter this amount on Line 16 of the D-40.									

**Note:** If your District AGI is greater than \$200,000 (\$100,000 if Married filing separately) continue below to determine the allowable itemized deductions

determine the allowable itemized deductions		
d Enter the sum of Form 1040 Schedule A Lines 4, 14 & 20.	d	
e Subtract amount on Line d from the amount on Line c.	е	
f Enter the amount of DC AGI.	f	
g Enter \$200,000 (or \$100,000 if MFS).	g	
h Subtract Line g entry from Line f entry.	h	
i Multiply Line h entry by 5%.	i	
j Subtract amount on Line i from amount on Line e (if < 0, enter 0).	j	
k Add the amounts on Lines d and j (enter this on Line 16 of the D-40).	k	

Note: Calculation G - Number of exemptions is on Schedule S - Supplemental Information and Dependents.

If you had farm income or loss, enter on Line c the amount on Line 18 of your 1040 or Line 19 of your 1040NR in the amount entered on Line c. If a loss, fill in the oval.

For DC tax purposes, upon disposing of an asset not fully depreciated, compute the capital gain/loss reported on your federal return for the year of disposition excluding any bonus depreciation.

## **Line d Rental real estate, royalties, S corporations, trusts, etc** Enter the amount from your 1040 or 1040NR.

If you had gross income, from DC sources, of more than \$12,000 from a non-incorporated business or business activity, including rents and royalties, do not include on D-40. You are required to file a D-30 return. File a DC Form D-30, Unincorporated Franchise Tax Return if capital is a material income producing factor. An S Corporation must file a D-20, Corporate Franchise Tax Return.

## Computation of DC Gross and Adjusted Gross Income

## Line 3 Federal adjusted gross income

Enter the amount from 1040, 1040A, 1040EZ, 1040NR, or 1040NR. Include your taxable portion of pension/annuity in your federal adjusted gross income.

NOTE: Any grants and stipends received by certain DC public or charter school teachers under the Housing Support for Teachers Act of 2007 are subject to both federal and DC income tax.

#### **Additions to DC Income**

#### **Line 4 Franchise Tax**

Enter any franchise tax deducted on a federal business tax return, from federal Forms 1065 or 1120S.

## Line 5 Other additions from DC Schedule I

Enter the amount from Line 8 of Calculation A, Schedule I.

## Line 6 Add Lines 3, 4 and 5

Add federal adjusted gross income, franchise tax deducted and additions to DC income. Fill in oval if loss.

## **Subtractions from DC Income**

## Line 7 Income received during period of non-residence

For each type of income reported on your federal 1040, determine the amount you received when you resided in DC. Subtract that amount from your total income and enter the results on Line 7.

Line 8 Taxable refunds, credits or offset of state and local income tax Enter the amount from your 1040 or 1040 NR.

**Line 9 Taxable amount of social security and tier 1 railroad retirement**Enter the amount from 1040 or 1040A.

## Line 10 Income reported and taxed this year on a DC franchise or fiduciary return (D-20, D-30 or D-41)

If the income reported on your 1040 included income reported and taxed on a DC franchise or DC fiduciary return, enter that amount here. Provide

## **Calculation I/Tax Rate Schedule**

#### If your taxable income from D-40, Line 20 is:

Not over \$10,000 4% of the taxable income

Over \$10,000 but not over \$40,000 \$400, plus 6% of the excess over \$10,000 Over \$40,000 but not over \$60,000 \$2,200, plus 7% of the excess over

\$40,000

Over \$60,000 but not over \$350,000 \$3,600, plus 8.5% of the excess over \$60,000 Over \$350,000 \$28,250, plus 8.95% of the excess above

\$350,000

the ITIN or SSN, and your share of the income reported. Refer to General Instructions, page 8 regarding TINs. Include the ITIN/SSN on page 2 of the Schedule S.

#### Line 11 DC and federal government survivor benefits

If you are an annuitant's survivor and 62 years of age or older as of December 31, 2015, enter the total survivor benefits (do not include Social Security survivor benefits).

#### Line 12 Other subtractions from DC Schedule I

## Line 13 Total subtractions from DC Income

Add Lines 7-12

## **DC Adjusted Gross Income**

#### Line 14 DC adjusted gross income

Line 6 minus Line 13.

#### **DC Taxable Income**

#### **Line 15 Deduction type**

Indicate which type of deduction (itemized or standard) you are taking by filling in the appropriate oval. You must take the same type of deduction on your DC return as you took on your federal return.

#### Line 16 DC deduction amount

Do not copy the amount from your federal return. DC amounts are different from those allowed on your federal return.

<u>Standard deduction.</u> Reference page 9 of the General Instructions. Partyear DC residents, reference page 25.

<u>Itemized deductions.</u> Do not copy the amount from your federal return. DC amounts are different from those allowed on your federal return.

Clarification: To the extent that a taxpayer's itemized deductions are limited at the federal level because IRS Form 1040 Line 38 is greater than \$150,000, only the pro rata amount of the state and local tax deduction that was actually allowed after the limitation, should be subtracted from the federal Schedule A Line 29 amount. The only time 100% of the state and local taxes should be subtracted from the federal itemized deductions allowed is when the amount on Line 38 of the Form 1040 is equal to or less than \$150,000.

If your DC AGI is \$200,000 or less, complete Calculation F on page 26. DC income taxes paid are not deductible on your DC return. Therefore, reduce your federal itemized deductions amount by those taxes before entering the total on your DC return.

Effective January 1, 2011, DC Official Code §47-1803.03 (b-4) provides that certain DC itemized deductions of DC taxpayers with over \$200,000 of DC AGI (\$100,000 for a separate return filed by a married individual) will be limited. Reduce the DC itemized deduction amount by 5% of DC AGI in excess of \$200,000 (\$100,000 for a separate return filed by a married individual). The itemized deductions that are not subject to the 5% limitation are medical and dental expenses, expenses incurred in the production of investment interest and casualty or theft loss deduction.

If your DC deductions are limited, complete Calculation F on page 26.

#### **Line 17 Number of exemptions**

Reference page 10 of the General Instructions.

#### **Line 18 Exemption amount**

Reference page 10 of the General Instructions. The amount of the personal exemption otherwise allowable for the taxable year in the case of an individual whose adjusted gross income exceeds \$150,000 shall be reduced 2% for every \$2,500 (or fraction thereof) by which the taxpayer's adjusted gross income for the taxable year exceeds \$150,000. No amount of the personal exemption shall be available for an adjusted gross income in excess of \$275,000.

Calculation L - Comparison of DC Low Income Credit and the DC Earned Income Tax Credit	. DO NOT TAKE	BOTH
a Child and dependent care credit from D-40, Line 22.	а	
b DC Schedule U, Line 7 (nonrefundable credits).	b	
C Add Line a and Line b.	С	
d Tax from D-40, Line 21.	d	
e Subtract Line c amount from Line d amount.	е	
f DC Low Income Credit from table on page 17.	f	
g Enter the lesser of Line e or Line f amounts.	g	
h Federal Earned Income Credit from Federal Form 1040, 1040A, or 1040EZ.	h	
i DC Earned Income Tax Credit for filers with qualifying children. Multiply Line H X .40	i	
j DC Earned Income Tax Credit for filers without qualifying children. From DC Earned Income Tax Credit Worksheet for Filers Without a Qualifying Child.	j	
The Line f Low Income Credit and the Line i and Line j Earned Income Tax Credit have to be prorated to the time of residency for part-year residents.		
If Line g amount exceeds Line i or Line j amount, enter it on D-40, Line 24.		
If Line i or Line j amount exceeds Line g amount, enter it on D-40, Line 27d or Line 27e.		

#### Line 19

Add Lines 16 and 18.

#### Line 20 DC taxable income

Subtract Line 19 from Line 14. Enter the result, if it is a minus, fill in the oval.

#### Line 21 Tax

If Line 20 is \$100,000 or less, use the tax tables on pages 59-68 to determine your tax. If Line 20 is more than \$100,000, use Calculation I on page 27 to determine your tax.

Married or registered domestic partners filing separately on the same return Before completing Calculation J, the tax computation, on Schedule S, you must determine each person's separate federal AGI, additions to income, subtractions from income, deductions and exemptions. You must combine the separate amounts for each person before making entries on Lines 22-32 of the D-40.

## DC tax, credits, and payments

The credits claimed on Lines 22, 23 and 24 are non-refundable, which means they can reduce the taxes you owe, but they will not result in a tax refund. The credits you claim on Lines 27d or 27e, 28 and 29 are refundable credits, which means if these credits plus any tax payments are greater than your total tax due, you may receive a refund.

#### Line 22 Credit for child and dependent care expenses

Do not claim this credit if your filing status is married filing separately. If your status is married or registered domestic partner filing separately on the same return, you may claim the credit and divide it between spouses/registered domestic partners any way you wish.

If you were a full-year DC resident, to figure your DC credit, multiply by .32, the amount from federal Form 2441, Line 9. Enter the result on Line 22 of the D-40. (Do not use the DC Form D-2441.)

If you were eligible for the Child and Dependent Care Credit but did not claim it for federal purposes, complete the federal Form 2441, multiply the result by .32 and claim the DC credit for child and dependent care expenses.

#### Line 23 Non-refundable credits from DC Schedule U

This entry is the total of non-refundable amounts from DC Schedule U, Part 1a, Line 7.

#### **Line 24 DC Low Income Credit**

Refer to General Instructions, page 10.

## Line 25 Total non-refundable credits

Add Lines 22, 23 and 24.

#### Line 26 Total tax

Subtract Line 25 from Line 21. If Line 21 is less than Line 25, leave Line 26 blank.

#### Line 27 DC EITC

Refer to General Instructions, page 11.

#### Line 27a Qualified EITC children

Refer to General Instructions, page 11.

Line 27b Enter your earned income amount

**Line 27c** Enter your federal earned income credit (for taxpayers with qualifying children only)

**Line 27d** Multiply federal EIC x.40 and enter result (for taxpayers with qualifying children only).

**Line 27e** For filers without qualifying children, use the DC Earned Income Tax Credit Worksheet For Filer Without a Qualifying Child to determine your DC EITC and enter result.

#### Line 28 Property tax credit

If you filed a DC Schedule H, Homeowner and Renter Property Tax Credit, enter the amount from the appropriate Line (6 or 10). See the instructions in this booklet for assistance in completing Schedule H. If you are filing a D-40 and Schedule H, attach Schedule H to your D-40.

#### Line 29 Refundable credits from DC Schedule U

Complete Schedule U, Part 1b. Attach Schedule U to your D-40. See Schedule N, DC Non-Custodial Parent EITC Claim, to determine if you are eligible to claim this credit. If you complete a Schedule N, attach it to your D-40.

#### Line 30 DC income tax withheld

Add the amount of DC income tax withheld as shown on your 2015 federal Forms W-2 and applicable 1099 that show DC tax withheld.

## Line 31 2015 Estimated income tax payments and amount applied from 2014 return

Enter the total of your 2015 DC estimated income tax payments and any amount applied from your 2014 return as a carry forward. If you are filing separate returns and paid estimated income tax payments, you and your spouse/registered domestic partner must divide the payments according to which spouse/registered domestic partner paid them. You cannot arbitrarily allocate the estimated payments between you.

## Line 32 Payment made with an extension of time to file or with original return

If you filed Form FR-127, Extension of Time to file a DC Income Tax Return, enter the amount you paid with the FR-127 or with the original return, if filing an amended return.

#### Line 33 Total payments and refundable credits

Add Lines 27d or 27e, and Lines 28-32. If Line 33 is more than Line 26, go to Line 34 in the *Refund* section. If Line 33 is equal to or less than Line 26, go to Line 41 in the *Amount owed* section.

#### Refund

## Line 34 Amount you overpaid

Subtract Line 26 from Line 33.

## Line 35 Amount to be applied to your 2016 estimated tax

Enter the amount of overpayment, if any, you want credited to your 2016 estimated tax. This amount will not be refunded.

#### **Line 36 Penalty**

Enter penalty for non-payment.

#### D-2210: Underpayment of Estimated Income Tax By Individuals

You may use this form to calculate your underpayment interest when submitting your D-40 form. If you do, fill in the oval, attach it to your tax return and add the interest to the amount you calculate for Line 37 or 44 of the D-40. If you do not wish to calculate the interest, the Office of Tax and Revenue (OTR) will do it when your return is processed and will notify you of the amount due. You may also complete this form if you believe the interest assessed by OTR for underpayment of estimated income tax is incorrect.

#### Line 39 Contribution amount from Schedule U, Part II

Reference General Instructions, page 15.

#### **Line 40 Net Refund**

Subtract Line 39 from Line 38.

Be sure to use the PO Box 96145 mail label from the back flap of the return envelope when mailing your return.

If you answer yes to the question, "will the refund you requested go to an account outside of the US", you will be issued a paper check in lieu of direct deposit. See page 15 of the General Instructions.

#### **Amount owed**

#### Line 41 Tax due

Subtract Line 34 from Line 26.

#### Line 42 Contribution amount from Schedule U, Part II

Reference General Instructions, page 15.

#### Line 43a Penalty

Enter penalty for non-payment.

#### **Line 43b Interest**

Enter interest amount due.

#### Line 43 Enter total penalty and interest

#### D-2210: Underpayment of Estimated Income Tax By Individuals

You may use this form to calculate your underpayment interest when submitting your D-40 form. If you do, fill in the oval, attach it to your tax return and add the interest to the amount you calculate for Line 37 or 44 of the D-40. If you do not wish to calculate the interest, the Office of Tax and Revenue (OTR) will do it when your return is processed and will notify you of the amount due. You may also complete this form if you believe the interest assessed by OTR for underpayment of estimated income tax is incorrect.

#### **Line 44 Underpayment Interest**

#### **Line 45 Total Amount Due**

Add Lines 41 - 44.

You must pay this amount in full with your return. See page 6 for payment options under General Instructions.

If you wish to contribute and you are not due a refund or do not owe additional tax, please enter the total contribution amount on Line 42. Make your payment payable to the DC Treasurer and include it with your return.

## **Key website resources**

Designate the specific contributions on Schedule U. Attach Schedule U to your return.

## **DC Official Code**

www.lexisnexis.com/hottopics/dccode/

## **DC Regulations**

www.dcregs.dc.gov/

## **US Department of State Tax Exemption Cards**

www.state.gov/ofm/tax/

## **DC Tax Forms/Publications**

www.otr.cfo.dc.gov/page/tax-forms-and-publications

## **Mailing Address for Returns**

www.otr.cfo.dc.gov/node/392882

## **Electronic Funds Transfer (EFT) Guide**

www.otr.cfo.dc.gov/publication/electronic-funds-transfer-payment-guide-eft

### **NACHA Guidelines**


www.nacha.org/

## **Social Security Administration**

www.ssa.gov/

### **Internal Revenue Service**

www.irs.gov



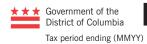


# D-40 Individual Income Tax Return



Do	ersonal information Fill in if: Filing an		
You	ur telephone number Fill in if: Filing an	amended return. See instructions.  r a deceased taxpayer See instructions	official use only Vendor ID#0000
N BAC		estic partner's SSN and Date of Birth	
PER L	ur first name M.I. Last name		
N Sp	ouse's/registered domestic partner's first name M.I. Last name		
STAPLE OTHER DOCUMENTS IN UPPER LEFT IN BACK			
COM OH	me address (number, street and suite/apartment number if applicable)		
H D0			
J Cit	y State	Zip Code +4	
S			
	ing status Single, Married filing jointly, Married filing separately,		neone else
1	Fill in only one: Married filing separately on same return Enter combined amounts for		
	Registered domestic partners filing jointly or filing separately  Head of household Enter qualifying dependent and/or non-depender		
2	Qualifying widow(er) with dependent child Enter qualifying dependent		
2	Fill in if you are: Part-year resident in DC from (month) to	onth); number of months in DC	See instructions.
	Complete your federal return first – Enter your dependents' inform	mation on DC Schedule S	
7	<u></u>	r. If zero, <u>leave the line blank</u> .	
i a	Wages, salaries, unemployment compensation and/or tips, see instructions.	.00	
\$ b	Business income or loss, see instructions. Fill in if loss	.00	
C	Capital gain (or loss).	.00	
d Co S AIND AIN 3	Rental real estate, royalties, partnerships, etc. Fill in if loss O d 5	.00	)
<u>Co</u>	mputation of DC Gross and Adjusted Gross Income		
3	Federal adjusted gross income. From adjusted gross income lines on federal Forms 1040, 1040A, 1040EZ, 1040NR, or 1040NR-EZ	3 \$	00
	ditions to DC Income	A C	00
4	Franchise tax deducted on federal forms, see instructions.	4 \$	.00
5	Other additions from DC Schedule I, Calculation A, Line 8.  Add Lines 3, 4 and 5.  Fill in if loss	5 \$	
6	Add Lilies 5, 4 alid 5.	6 \$	.00
	btractions from DC Income		
7	Part year residents, enter income received during period of nonresidence, see instructions.	7 \$	
8	Taxable refunds, credits or offsets of state and local income tax.	8 \$	.00
9	Taxable amount of social security and tier 1 railroad retirement	9 \$	.00
10	Income reported and taxed this year on a DC franchise or fiduciary return.	10 \$	.00
11	DC and federal government survivor benefits, see instructions.	11 \$	.00
12	Other subtractions from DC Schedule I, Calculation B, Line 16.	12 \$	.00
13	Total subtractions from DC income, Lines 7-12.	13 \$	
14	DC adjusted gross income, Line 6 minus Line 13.	14 \$	.00

D-40 PAGE 2									
Enter your last name.	ter your last name.								
Enter your SSN.					1 5 0 4	0	0 1 2 0	0 0 0	
15 Deduction typ  Standar		e same type as you to Itemized See in							
16 DC deduction		Do not copy from fee	deral return. For am	16		.00			
		If more than 1 (more							
		partner are over 65 of			ation G, Schedule S. lents see Calculation E in instructions.	10			00
		ultiply \$1,775 by nur 000, see instructions							
19 Add Lines 16		,	,,,,,,,,,,,,,,,,,,,,,,,,,,,,,,,,,,,,,,,			19			00
20 DC taxable inc	come. Sui	btract Line 19 from L	ine 14. Enter result	•	Fill in if loss	20			00
DC tax, credits an	id payme	<u>nts</u>				0.1	ф <b>П</b>		00
		O or less, use tax table ately on same ret			ulation I in instructions. chedule S	21			.00
		endent care expe		\$	.00 X .32 Enter result >	22			00
		art-year DC resident,				00			00
23 Non-refundab						23	Φ		.00
24 DC Low Incon					nefit. See instructions.	24			.00
24a Enter the num			-	I return.		0.5			00
25 Total non-refu						25	Φ		.00
26 Total tax. Sub						26			00
		Credit Leave blan				27b			.00
27a Enter the nur 27c For filers with				2/D Elite	r earned income amount .00 X .40 Enter result >				00
27e For filers with		_		enecial calculati		27e			00
28 Property Tax C	-			special calculati	ons. Enter result >	28			00
		n DC Schedule U		3. Attach Sche	dule U.	29	\$		00
		shown on Forms W				30			00
31 2015 estimate					14 return.	31			00
		· ·	s an amended return.	32			00		
33 Total payment				33			00		
Refund - Complete	if Line 33 is	more than Line 26			Amount owed - Complete	if Line 3	33 is <u>equal to or</u>	less than Line 26	
34 Amount you	overpaid	34 \$		00	41 Tax due Subtract Line		41 \$		00
Subtract Line 26 from Li	ine 33	010			33 from Line 26				
35 Amount to be a to your 2016 estimate		35 \$		.00	42 Contribution amount from Sched. U, Part II, Line 6		42 \$		00
36 Penalty See instru		36 \$		.00	43a Penalty \$		00		
Fill in the oval if F					43b Interest \$		00		
37 Underpayment		0,		.00	Enter total P	& 1 ,	43 \$		00
38 Refund Subtract 35,36 and 37 from	sum of Lines	38 \$		00					00
39 Contribution an	nount	39 \$		00	Fill in the oval if Form D-				0.0
from Sched. U, Part II, Lir Can not exceed refund amt.					44 Underpayment Interes	st 4	44 \$		00
Put additional amt. on Line		40 ¢		00	45 Total amount due  Add Lines 41–44	4	45 \$		.00
40 Net refund Subt Line 39 from Line 38		40 S this refund request	or amount owed		from an account outside the U	U.S.?	Yes O	No See	e instructions.
	or informat	· ·		ram limitatior	ns, see instructions or visit ou  Paper check				
Direct Deposit. To his	ave your ref	und deposited to your	checking OR	savings acco	unt, fill in oval and enter bank rou	uting an	d account numbe	ers. See instructions.	
Routing Nur	mber				nt Number				
Third party designee <i>To a</i> Designee's name	authorize an	other person to discus	s this return with O	TR, fill in here	and enter the name and pho	one num	ber of that person	n. See instructions.	
	s of law, I dec	lare that I have examined			edge, it is correct. Declaration of paid pr	eparer is	based on informatio		er.
Your signature			D	ate	Preparer's signature			Date	
Spouse's/registered domestic p	partner's signat	ture if filing jointly or separ	ately on same return Da	ate	Preparer's Tax Identification Number (	(PTIN)	PTIN telepho	ne number	





# D-40 Individual Income Tax Return

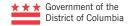


Do	ersonal information Fill in if: Filing an		
You	ur telephone number Fill in if: Filing an	amended return. See instructions.  r a deceased taxpayer See instructions	official use only Vendor ID#0000
N BAC		estic partner's SSN and Date of Birth	
PER L	ur first name M.I. Last name		
N Sp	ouse's/registered domestic partner's first name M.I. Last name		
STAPLE OTHER DOCUMENTS IN UPPER LEFT IN BACK			
COM OH	me address (number, street and suite/apartment number if applicable)		
H D0			
J Cit	y State	Zip Code +4	
S			
	ing status Single, Married filing jointly, Married filing separately,		neone else
1	Fill in only one: Married filing separately on same return Enter combined amounts for		
	Registered domestic partners filing jointly or filing separately  Head of household Enter qualifying dependent and/or non-depender		
2	Qualifying widow(er) with dependent child Enter qualifying dependent		
2	Fill in if you are: Part-year resident in DC from (month) to	onth); number of months in DC	See instructions.
	Complete your federal return first – Enter your dependents' inform	mation on DC Schedule S	
7	<u></u>	r. If zero, <u>leave the line blank</u> .	
i a	Wages, salaries, unemployment compensation and/or tips, see instructions.	.00	
\$ b	Business income or loss, see instructions. Fill in if loss	.00	
C	Capital gain (or loss).	.00	
d Co S AIND AIN 3	Rental real estate, royalties, partnerships, etc. Fill in if loss O d 5	.00	)
<u>Co</u>	mputation of DC Gross and Adjusted Gross Income		
3	Federal adjusted gross income. From adjusted gross income lines on federal Forms 1040, 1040A, 1040EZ, 1040NR, or 1040NR-EZ	3 \$	00
	ditions to DC Income	A C	00
4	Franchise tax deducted on federal forms, see instructions.	4 \$	.00
5	Other additions from DC Schedule I, Calculation A, Line 8.  Add Lines 3, 4 and 5.  Fill in if loss	5 \$	
6	Add Lilies 5, 4 alid 5.	6 \$	.00
	btractions from DC Income		
7	Part year residents, enter income received during period of nonresidence, see instructions.	7 \$	
8	Taxable refunds, credits or offsets of state and local income tax.	8 \$	.00
9	Taxable amount of social security and tier 1 railroad retirement	9 \$	.00
10	Income reported and taxed this year on a DC franchise or fiduciary return.	10 \$	.00
11	DC and federal government survivor benefits, see instructions.	11 \$	.00
12	Other subtractions from DC Schedule I, Calculation B, Line 16.	12 \$	.00
13	Total subtractions from DC income, Lines 7-12.	13 \$	
14	DC adjusted gross income, Line 6 minus Line 13.	14 \$	.00

Revised 04/15

2015 D-40 P1

D-4	10 PAGE 2										
Enter your last name.											
Ente	er your SSN.					1 5 0 4	0	0 1 2	0 0 0 0		
15	Deduction type Standard		e same type as you to Itemized See ii	ok on your federal re							
16			Do not copy from fee				16				00
17			If more than 1 (mor								
1.0			oartner are over 65 o				10				00
18			ultiply \$1,775 by nun 000, see instructions		ents see Calculation E in instructions					00	
19	Add Lines 16		700, 000 mon detrone	on page 27.			19				00
20	DC taxable inc	come. Sui	btract Line 19 from L	ine 14. Enter result.		Fill in if loss	20	<b>5</b>			00
DC ·	tax, credits an	d payme	<u>nts</u>				0.1	<b>↑</b>			
21			O or less, use tax table ately on same ret			ulation I in instructions. chedule S.	21				00
22	Credit for child	d and dep	endent care expe	enses		.00 X .32 Enter result >	22				00
00			art-year DC resident,				23				00
23			from DC Schedul				24				00
24			emptions claimed			nefit. See instructions.	24				00
25 25			edits. Add Lines 22	•	i return.		25				00
26			5 from Line 21. If Lin		ina 25 laava Lir	na 26 hlank	26				00
27			Credit Leave blan				20				00
			ualified EITC ch			earned income amount	27b				00
			ng children. Ent		\$	.00 X .40 Enter result >					00
			ifying children.		special calculati		27e				00
28		•	om your DC Schedule				28				00
29			n DC Schedule U		3. Attach Sched	dule U.	29				00
30	DC income tax	x withheld	d shown on Forms W	-2 and 1099. Attack		30				00	
31	2015 estimate	ed incom	e tax payments a	nd amount appl	ied from 20	14 return.	31				00
32 Tax paid with extension of time to file or with original return if this is an amended return.											00
Total payments and refundable credits. Add Lines 27d or 27e and 28–32.								\$			00
Refu	<u>und</u> – Complete	if Line 33 is	more than Line 26			Amount owed - Complete	if Line	33 is <u>equal to</u>	or less than Line 2	26	
	Amount you of act Line 26 from Line	•	34 \$		.00	41 Tax due Subtract Line 33 from Line 26		41 \$			00
	Amount to be a ur 2016 estimate		35 \$		.00	42 Contribution amount from Sched. U, Part II, Line 6		42 \$			00
	Penalty See instru		36 \$		.00	43a Penalty \$		00			
			210 is attached			43b Interest \$		00			
	Underpayment		0,		.00	Enter total P	& 1	13 \$			00
38	Refund Subtract s 35,36 and 37 from	sum of Lines Line 34	38 \$		.00						00
39	Contribution am Sched. U, Part II, Lin	nount	39 \$		00	Fill in the oval if Form D-			a		00
Can no	ot exceed refund amt.	on Line 38				44 Underpayment Interes	st '	14 \$			00
	Iditional amt. on Line 4	-	40 0		00	45 Total amount due Add Lines 41–44	4	45 \$			00
	Net refund Subt. 39 from Line 38		40 Sthis refund request	or amount owed a		from an account outside the	U.S.?	Yes	No O	See instruction	ons.
Refu		or informat	·		ram limitatior	s, see instructions or visit ou Paper check		te <u>otr.dc.go</u> v	v/refundprepaido		
Dire	ct Deposit. <i>To ha</i>	ave your ref	und deposited to your	checking OR	savings acco	unt, fill in oval and enter bank ro	uting an	d account nur	nbers. See instruct	tions.	
	Routing Nun	mber			Accou	nt Number					
	party designee <i>To a</i> nee's name	authorize an	other person to discus	s this return with Oi	TR, fill in here	and enter the name and pho	one num	ber of that pe	rson. See instruction	ons.	
	ature Under penalties gnature	s of law, I dec	are that I have examined		best of my knowle	dge, it is correct. Declaration of paid pr Preparer's signature	reparer is	based on inform	ation available to the p		
Spouse	e's/registered domestic p	oartner's signat	ture if filing jointly or separa	ately on same return Da	ite	Preparer's Tax Identification Number (	(PIIN)	PTIN tele	phone number		



# 2015 SCHEDULE S Supplemental Information and Dependents

Unless instructed otherwise – If you fill in <u>any part</u> of this schedule, attach it to your D-40. Print in CAPITAL letters using black ink.


OFFICIAL USE ONLY
Vendor ID#0000

Enter your last name.		En	ter your social security number.	
Dependents If you have more than 8 dep	pendents, list them on ar	n attac	chment.	
First name		M.I.	Last Name	
Social security number	Relationship			Date of Birth (MMDDYYYY)
First name		M.I.	Last Name	
Social security number	Relationship			Date of Birth (MMDDYYYY)
First name		M.I.	Last Name	
	B.1.: 1:			D. L. (D. II. (MMDD)0000
Social security number	Relationship			Date of Birth (MMDDYYYY)
First name		M.I.	Last Name	
Social security number	Relationship			Date of Birth (MMDDYYYY)
Social security maniper	Relationship			Date of Birth (MNDB1111)
First name		M.I.	Last Name	
riist name		IVI.I.	Last Name	
Social security number	Relationship			Date of Birth (MMDDYYYY)
First name		M.I.	Last Name	
Social security number	Relationship			Date of Birth (MMDDYYYY)
First name		M.I.	Last Name	
Social security number	Relationship			Date of Birth (MMDDYYYY)
First name		M.I.	Last Name	
Social security number	Relationship			Date of Birth (MMDDYYYY)
Head of household filers SSN of qual	ifying non-dependent person		Date of Birth of qualifying non-depe	endent person (MMDDYYYY)
Do not enter your information				
First name of qualifying non-dependent person		M.I.	Last Name	

Last name and SSN



C	alculation G Number of exemptions.									
	o not attach Schedule S to your D-40 if you only filled in Lines a and i and have not filled in any other section of Schedule S.									
a Enter 1 for yourself and										
b Enter 1 if you are filing as a head of household and										
С	Enter 1 if you are age 65 or over and	С								
d	Enter 1 if you are blind	d								
е	Enter number of dependents	е								
f Enter 1 for your spouse or registered domestic partner filing jointly or filing separately on same return										
	Enter 1 if married or registered domestic partner filing jointly or filing separately on same return and your spouse or registered domestic partner is 65 or over	g								
h	Enter 1 if married or registered domestic partner filing jointly or filing separately on same return and your spouse or registered domestic partner is blind	h								
i	Total number of exemptions Add Lines a–h, enter here and on D-40, Line 17.	i								
C	Calculation J Tax computation for married or registered domestic partners filing separately on the same DC return.			T						
	nter separate amounts in each column. Combine amounts on line k. You Your spouse/registered of	lomes	tic partne	er.						
а	Federal adjusted gross income.		.00	0						
	If you and your spouse filed a joint federal return, enter each person's portion of federal adjusted gross income. Registered domestic partners should enter the federal AGI reported on their separate federal returns.									
b	Total additions to federal adjusted gross income.  Enter each person's portion of additions entered on D-40, Lines 4 and 5.		00	0						
С	Add Lines a and b.		.00	0						
d	Total subtractions from federal adjusted gross income.  Enter each person's portion of subtractions entered on D-40, Line 13.		.00	0						
	DC adjusted gross income. Subtract Line d from Line c. e		.00	0						
f	Deduction amount.  Enter each person's portion of the amount entered on D-40, Line 16.  (You may allocate this amount as you wish.)		.00	0						
g	Exemption amount. *  Enter each person's portion of exemption amount entered on D-40, Line 18.  **Interval of the state of		.00	0						
h	*If AGI from either column exceeds \$150,000, see instructions page 27. Add Lines f and g. h \$ .00		.00	0						
i	Taxable income. Subtract Line h from Line e. Fill in if loss i \$		.00							
j	Tax. If Line i is \$100,000 or less, use tax tables. j \$ .00 \$ If more than \$100,000, use Calculation I in instructions.		.00	0						
k		)O 7	Total tax							
Е	INs associated with Income reported and taxed on Franchise and Fiduciary Returns for the amount listed on D-40, Line 10	).								
	a b c									
	d e f									
	g h i									



# 2015 SCHEDULE S Supplemental Information and Dependents

Unless instructed otherwise – If you fill in <u>any part</u> of this schedule, attach it to your D-40. Print in CAPITAL letters using black ink.

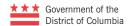
OFFICIAL USE ONLY
Vendor ID#0000

Enter your last name.		Ent	ter your social security number.	
Dependents If you have more than 8 dep	pendents, list them on a	an attac	chment.	
First name		M.I.	Last Name	
i iist iidiile			Edot Hame	
Social security number	Relationship			Date of Birth (MMDDYYYY)
First name		M.I.	Last Name	
Social security number	Relationship			Date of Birth (MMDDYYYY)
First name		M.I.	Last Name	
Social security number	Relationship			Date of Birth (MMDDYYYY)
First name		M.I.	Last Name	
Social security number	Relationship			Date of Birth (MMDDYYYY)
First name		M.I.	Last Name	
Social security number	Relationship			Date of Birth (MMDDYYYY)
First name		M.I.	Last Name	
Social security number	Relationship			Date of Birth (MMDDYYYY)
First name		M.I.	Last Name	
Social security number	Relationship			Date of Birth (MMDDYYYY)
First name		M.I.	Last Name	
Social security number	Relationship			Date of Birth (MMDDYYYY)
	ifying non-dependent perso	n	Date of Birth of qualifying non-d	ependent person (MMDDYYYY)
Do not enter your information				
First name of qualifying non-dependent person		M.I.	Last Name	
, , , , , , , , , , , , , , , , , , , ,				

Last name and SSN



Calculation C. Number of exemptions			
Calculation G Number of exemptions.  Do not attach Schedule S to your D-40 if you only filled in Lines a and i and i	have not filled in any other section of Sc.	hedule S.	
a Enter 1 for yourself and	, , , , , , , , , , , , , , , , , , ,	a	
b Enter 1 if you are filing as a head of household and		b	
c Enter 1 if you are age 65 or over and		С	
d Enter 1 if you are blind		d	
e Enter number of dependents		е	
f Enter 1 for your spouse or registered domestic partner filing jointly of	or filing separately on same return	f	
g Enter 1 if married or registered domestic partner filing jointly or filing sidomestic partner is 65 or over h Enter 1 if married or registered domestic partner filing jointly or filing sidomestic partner fili			
domestic partner is blind  Total number of exemptions. Add Lines a h. enter here and en D. 40.	Line 17	i	
i Total number of exemptions Add Lines a–h, enter here and on D-40,	Line 17.		
Coloulation   Tourse was taking for recognised on registered descention	naukaana filian aananakalu an klaa aa	DC veture	
Calculation J Tax computation for married or registered domestic Enter separate amounts in each column. Combine amounts on line k.		ur spouse/registered domestic	: partner
a Federal adjusted gross income.	a \$ .00		.00
If you and your spouse filed a joint federal return, enter each person's portion of federal adjusted gross income. Registered domestic partners should enter the federal AGI reported on their separate federal returns.	Ψ		
b Total additions to federal adjusted gross income.  Enter each person's portion of additions entered on D-40, Lines 4 and 5.	b \$ 00		00
c Add Lines a and b.	c \$ .00		00
d Total subtractions from federal adjusted gross income.  Enter each person's portion of subtractions entered on D-40, Line 13.	d \$ .00		00
e DC adjusted gross income. Subtract Line d from Line c.	e \$ .00		00
f Deduction amount.  Enter each person's portion of the amount entered on D-40, Line 16.  (You may allocate this amount as you wish.)	f \$ .00		00
g Exemption amount. *	g \$ .00		.00
Enter each person's portion of exemption amount entered on D-40, Line 18.  *If AGI from either column exceeds \$150,000, see instructions page 27.			
h Add Lines f and g.	h \$	\$	00
i Taxable income. Subtract Line h from Line e. Fill in if loss  j Tax. If Line i is \$100,000 or less, use tax tables.	i \$ .00 0	<b>)</b> \$	00
If more than \$100,000, use Calculation I in instructions.	j \$ .00	\$	.00
k Add the amounts on Line j, enter here and on D-40, Line 21.	k \$	00 Tot	al tax
EINs associated with Income <b>reported and taxed</b> on Franchise and Fi	С	on D-40, Line 10.	
d e e	f		
g h	i		



# 2015 SCHEDULE H Homeowner and Renter Property Tax Credit



Important: Read eligibility requirements before completing.

Personal information			OFFICIAL	use only Vendor ID	#0000
Your daytime telephone number  Your social security number (SSN)	Spouse's/registered d	omestic partner's SSI	1		
Your first name	M.I. Las	t name			
Spouse's/registered domestic partner's first name	M.I. Last	t name			
Mailing address (number, street and suite/apartm	ent number if applicable)				
City			State	Zip Code +4	
Address of <b>DC</b> property (number, street and suite	e/apartment number if app	licable) for which you	are claiming the c	redit if different from above	
Type of property for which you are claiming the c	redit. Fill in only one:	House A	partment	Rooming house Co	ondominium
<ul> <li>Complete Section A or Section B, w a house of worship or a non-profit org</li> </ul>		Do not claim this	credit for an e		
Section A Credit claim based on ren					o the nearest dollar. or less, <u>leave the line blank</u> .
1 Federal adjusted gross income of the ta		32, on page 2 (see	instructions)	1 \$	.00
2 Money from other sources used to pa	ay rent not included i	in AGI:			
a. Source	-		.00		
b. Source	¢		00		
	φ			- A	00
3 Rent paid on the property in 2015			.00 x.20 =	3 \$	
4 Property tax credit. Use the "Computing				4 \$	00
5 Rent supplements received in 2015				5 \$	00
6 Property tax credit. Subtract Line 5 from	Line 4, D-40 filers enter he	ere and on Line 28 of	the D-40.	6 \$	.00
7 Landlord's name					
Landlord's address (number and street)					Apartment number
		Landlord's	telephone numb	er	
City			State	Zip Code +4	
			_		
Section B Credit claim based on rea					the nearest dollar. r less, leave the line blank.
8 Federal adjusted gross income of th From Line 32 on page 2.	e tax filing unit (see i	nstructions).		8 \$	00
9 DC real property tax paid by you or	the property in 201	15			
				9 \$	
10 Property tax credit Use the "Computing You	ur Property Tax Credit" worksh	eet. Enter here and on L	ne 28 of the D-40. 1	.0 \$	.00
11 Enter information from your real property	y tax bill or assessment.	If a section is blan	k on your propert	y tax bill, <u>leave it blank h</u>	ere.
Square number	Suffix number	Lot	number		



Federal Adjusted Gross Income of the tax filing unit (see instructions) - Report the AGI of every member of your tax filing unit, including

IIICC	me subject to federal but not DC income tax. See following	pages	·	UMN B (SPOUSE/DP) COLUMN C (DEPENDENT #1)
	Name (Last, First)		<u>0020MIT/T(100)</u> <u>0020</u>	SWIT B (OF GOOL) GOLOWING (BEI ENDENT #1)
	Social Security Number (SSN)			
	Date of Birth (MMDDYYYY)			
			•	•
1	Wages, salaries, tips, etc.	1 \$	\$	\$
2	Taxable interest	2		
3	Ordinary Dividends	3		
4	Taxable refunds, credits, or offsets of state and local income taxes	4		
5	Alimony received	5		
6	Business Income Fill in if minus	6	<u> </u>	0
7	Capital gain Fill in if minus	7	0	0
8	Other gains Fill in if minus	8	0	0
9	IRA distributions: Taxable amount	9		
10	Pensions and annuities: Taxable amount	10		
11	Rental real estate, royalties, partnerships, S-Corp., trusts, etc. Fill in if minus	11	0	0
12	Farm income Fill in if minus	12		
13	Unemployment compensation	13		
14	Social security benefits: Taxable amount	14		
15	Other income. Attach separate sheet(s) Fill in if minus	15		
16	Add Lines 1 through 15 in each column. Fill in if minus	16		
17	Educator expenses	17		
18	Certain business expenses of reservists, performing artists, and fee-basis government officials	18		
19	Health savings account deduction	19		
20	Moving expenses	20		
21	Deductible part of self-employment tax	21		
22	Self-employed SEP, SIMPLE, and qualified plans	22		
23	Self-employed health insurance deduction	23		
24	Penalty on early withdrawal of savings	24		
25	Alimony paid	25		
26	IRA deduction	26		
27	Student loan interest deduction	27		
28	Tuition and fees per Federal form 8917	28		
29	Domestic production activities deduction	29		
30	Add Lines 17 through 29 in each column	30		
31	Subtract Line 30 from Line 16 Fill in if minus	31		
32	Total federal adjusted gross income. <b>Add amounts entered on Line 3</b> and enter total here on Line 32 <b>and</b> on Section A, Line 1 or Section	-		us 🔘 💲
	TANDALONE FILERS only, please complete the following "Re		•	nd go to an account outside of the US? Yes No
	Refund Options: For information on the tax refund card an			r visit our website otr.dc.gov/refundprepaidcards.
	•		d card Paper check	
L		ng OR		ter bank routing and account numbers. See instructions.
				on of naid preparer is based on information available to the preparer
	Routing Number  Signature Under penalties of law, I declare that I have examined this return an	Acc	unt Number	

Your signature

Spouse's/domestic partner's signature if filing jointly or separately on same return.

Date

Date

Preparer's Tax Identification Number (PTIN)

PTIN telephone number

Date



Preparer's signature



Federal Adjusted Gross Income of the tax filing unit (see instructions) — Report the AGI of every member of your tax filing unit, including income subject to federal but not DC income tax. See following page to add additional dependents.

ĺ	,,,,,	me subject to rederal but not DC Income tax. See following	pago	COLUMN D (DEPENDENT #2)	<u>COLUMN E</u> (DEPENDENT #3)	<u>COLUMN F</u> (DEPENDENT #4)
		Name (Last, First)				
		Social Security Number (SSN)				
		Date of Birth (MMDDYYYY)				
	1	Wages, salaries, tips, etc.	1 \$	\$	Ç	5
	2	Taxable interest	2			
	3	Ordinary Dividends	3			
	4	Taxable refunds, credits, or offsets of state and local income taxes	4			
	5	Alimony received	5			
	6	Business Income Fill in if minus	6			
	7	Capital gain Fill in if minus	7			
1	8	Other gains Fill in if minus	8			
	9	IRA distributions: Taxable amount	9			
	10	Pensions and annuities: Taxable amount	10			
	11	Rental real estate, royalties, partnerships, S-Corp., trusts, etc. Fill in if minus	11			
	12	Farm income Fill in if minus	12			
	13	Unemployment compensation	13			
	14	Social security benefits: Taxable amount	14			
	15	Other income. Attach separate sheet(s) Fill in if minus	15			
	16	Add Lines 1 through 15 in each column. Fill in if minus	16			
	17	Educator expenses	17			
	18	Certain business expenses of reservists, performing artists, and fee-basis government officials	18			
	19	Health savings account deduction	19			
	20	Moving expenses	20			
	21	Deductible part of self-employment tax	21			
	22	Self-employed SEP, SIMPLE, and qualified plans	22			
:	23	Self-employed health insurance deduction	23			
	24	Penalty on early withdrawal of savings	24			
:	25	Alimony paid	25			
:	26	IRA deduction	26			
	27	Student loan interest deduction	27			
	28	Tuition and fees per Federal form 8917	28			
-	29	Domestic production activities deduction	29			
	30	Add Lines 17 through 29 in each column	30			
	31	Subtract Line 30 from Line 16 Fill in if minus	31			

Federal Adjusted Gross Income of the tax filing unit (see instructions) — Report the AGI of every member of your tax filing unit, including income subject to federal but not DC income tax. If you have more than 7 dependents, list them on an attachment.

	·		COLUMN G (DEPENDENT #5)	<u>COLUMN H</u> (DEPENDENT #6)	<u>COLUMN I</u> (DEPENDENT #7)
	Name (Last, First)				
	Social Security Number (SSN)				
	Date of Birth (MMDDYYYY)				
1	Wages, salaries, tips, etc.	1 \$		\$	\$
2	Taxable interest	2			
3	Ordinary Dividends	3			
4	Taxable refunds, credits, or offsets of state and local income taxes	4			
5	Alimony received	5			
6	Business Income Fill in if minus	6			
7	Capital gain Fill in if minus	7			
8	Other gains Fill in if minus	8			
9	IRA distributions: Taxable amount	9			
10	Pensions and annuities: Taxable amount	10			
11	Rental real estate, royalties, partnerships, S-Corp., trusts, etc. Fill in if minus	11			0
12	Farm income Fill in if minus	12			0
13	Unemployment compensation	13			
14	Social security benefits: Taxable amount	14			
15	Other income. Attach separate sheet(s) Fill in if minus	15			
	Add Lines 1 through 15 in each column. Fill in if minus	16			
	Educator expenses	17			
18	Certain business expenses of reservists, performing artists, and fee-basis government officials	18			
19	Health savings account deduction	19			
20	Moving expenses	20			
21	Deductible part of self-employment tax	21			
22	Self-employed SEP, SIMPLE, and qualified plans	22			
	Self-employed health insurance deduction	23			
24	Penalty on early withdrawal of savings	24			
25	Alimony paid	25			
26	IRA deduction	26			
27	Student loan interest deduction	27			
28	Tuition and fees per Federal form 8917	28			
	Domestic production activities deduction	29			
	Add Lines 17 through 29 in each column	30			
31	Subtract Line 30 from Line 16 Fill in if minus	31			

#### **COMPUTING YOUR PROPERTY TAX CREDIT WORKSHEET**

This credit may not be claimed if you live in a property owned by a government, a house of worship or a nonprofit organization.

The credit equals a percentage of the property taxes paid *or* the portion of the rent paid that is equivalent to property taxes (20% of rent paid) *in* excess of the applicable percentage of the total federal adjusted gross income of the tax filing unit. The maximum credit amount is \$1000.

If you are under age 70 and the			
Federal AGI of your tax filing unit is:	Percentage -		
\$0 - \$24,999	The amount of property tax that ex	xceeds 3.0% of the adjusted gross income of the tax	filing unit
\$25,000 - \$40,000	The amount of property tax that ex	xceeds 4.0% of the adjusted gross income of the tax	filing unit
If you are age 70 or older and the			
Federal AGI of your tax filing unit is:	Percentage -		
\$0 - \$60,000	The amount of property tax that ex	xceeds 3.0% of the adjusted gross income of the tax	filing unit
<ol> <li>Enter federal AGI of tax filing unit (Li Line 8, Section B, Schedule H).</li> <li>Enter property taxes paid in 2015 or</li> <li>Multiply Line 1 by the applicable per</li> </ol>	20% of rent paid in 2015.	1	
4. Balance (Subtract Line 3 from Line 2	2).	4	
5. Property Tax Credit Limit.		5\$1000.00	
6. <b>Enter</b> the smaller of Line 4 or Line 5 of Schedule H, Section A for credit b of Schedule H, Section B for credit b Round to the nearest whole dollar.	ased on rent paid, or Line 10	6	

#### Instructions for Schedule H

(Note: These instructions are for tax year 2015 only.)

#### Homeowner and Renter Property Tax Credit

#### **Home Defined**

The term "home" refers to houses, apartments, rooming houses, and condominiums.

#### **Eligibility**

You must meet the following requirements to claim this credit:

- You were a District of Columbia (DC) resident from Jan 1. through Dec. 31, 2015;
- Your residence is not part of a public housing dwelling;
- You rented or owned and lived in your home, apartment, rooming house, or condominium in DC during all of 2015;
- The total 2015 federal adjusted gross income (AGI) of your "tax filing unit" was \$40,000 or less (\$60,000 or less if you are age 70 or older);
- You did not rent from a landlord whose property was either exempt from real property taxes or who paid a percentage of rental income to DC instead of paying a real estate tax;
- You must not be claimed as a dependent on someone else's federal, state, or DC income tax return unless you reached age 65 on or before December 31, 2015.

#### **Additional Information:**

- Only one claimant per "tax filing unit"
   can claim the property tax credit and the
   claimant must have lived in the property
   during all of 2015, unless the claimant
   moved to a new address within the
   District of Columbia during 2015.
   (See instructions for "Line 3: Rent
   paid on property").
- A Homeowner and Renter Property Tax Credit cannot be claimed on behalf of a taxpayer who died on or before December 31, 2015.

#### Tax Filing Unit Defined

A tax filing unit is defined as an individual or married couple that would –were their income above the federal filing threshold—file one individual income tax return. The tax filing unit also includes any persons who would be claimed as dependents on that tax return. Refer to the federal Forms 1040, 1040A or

1040EZ and use the Schedule H pages 2, 3 and 4 to determine the federal adjusted gross income of each person included in your tax filing unit. If any individual did not file a federal income tax return, enter amounts based on the federal instructions. Combine the federal adjusted gross incomes of all persons in the tax filing unit to determine the total federal adjusted gross income of the tax filing unit. If you are required to file a DC individual income tax return attach Schedule H to your D-40 return. If you are not required to file an individual income tax return because you are below the income tax filing threshold, you can file Schedule H as a standalone return.

A tax filing unit can consist of the following combinations:

- 1. An individual, including a registered domestic partner, who files an individual income tax return using the single status, (or would file if their income was above the federal filing threshold). Also included would be all other persons who are claimed as dependents on the individual tax return, or who would be claimed as dependents on an individual tax return if that claimant had income above the filing threshold to file an income tax return;
- 2. A married couple, whether filing jointly, separately on the same return, or who lived together and file separately on separate returns, who files (or would file if their income was above the federal filing threshold). Also included would be all other persons who are claimed as dependents on the individual income tax return, or who would be claimed as dependents on an individual income tax return if that claimant had income above the filing threshold to file an income tax return;
- 3. Registered domestic partners filing jointly or separately on the same return, who file (or would file if their income was above the federal filing threshold). Also included would be all other persons who are claimed as dependents on the individual income tax return, or who would be claimed as dependents on an individual income tax return if that claimant had income above the filing threshold to file an income tax return.

In the case of spouses or domestic partners who, during the entire calendar year for which this claim is filed, maintain separate homes, apartments, rooming houses or condominiums, each spouse or registered domestic partner is considered to be in a separate tax filing unit for the purpose of claiming the credit on each respective home that spouse or partner lived in and maintained. In such cases, if each claimant has income above the filing threshold, each spouse or registered domestic partner must file a separate income tax return to claim the credit for their respective tax filing unit. Any claimant below the filing threshold can file a Standalone Schedule H.

An individual who is claimed as a dependent on someone else's individual income tax return is eligible to file the claim for his/her tax filing unit only if the individual is 65 years of age or older.

There can be more than one tax filing unit in a home, apartment, rooming house or condominium.

#### When is Schedule H due?

The Schedule H is due by April 18, 2016.

#### Where to Mail Schedule H

If you are required to file a DC income tax return, attach Schedule H to your DC income tax return. Whether mailing a DC income tax return with Schedule H attached, or mailing Schedule H as a standalone return only, send it to:

Office of Tax and Revenue PO Box 96145 Washington, DC 20090-6145

#### Do I Use Section A or Section B?

If you **rent** your home, apartment, rooming house or condominium, use Section A.

If you **own** your home, apartment, rooming house or condominium, use Section B.

#### Section A—Credit claim based on rent paid

#### Line 1 Total federal AGI of the tax filing unit

Report the federal AGI of every member of your tax filing unit including income subject to federal but not DC income tax. Use pages 2, 3 and 4 to determine the federal AGI of the tax filing unit. To help you complete the page, refer to the federal Forms 1040, 1040A or 1040EZ. If the federal AGI of the tax filing unit is more than \$40,000, (\$60,000 if you are age 70 or older) do not claim the property tax credit, you are not eligible.

On the Schedule H pages 2, 3 and 4, list the name, social security number, and date of birth of all persons whose income is included in the federal AGI of the tax filing unit.

#### Line 2 Money from other sources used to pay rent

If you are claiming the property tax credit based upon rent paid, report the source of money or income not included in AGI that is used to pay rent. Money reported on this line is not used to calculate the amount of the credit, but to assist OTR in determining the reasonableness of the claim. Examples of money or income that is not included in AGI are: money in a bank account; money acquired by bequest, devise, inheritance or gift; veteran and disability payments not subject to federal tax; TANF; money received as damages on account of physical injuries or sickness; life insurance proceeds paid on death of the insured; social security and railroad retirement benefits that are excluded from federal AGI; Supplemental Security (SSI) payments and other sources of non-taxable income.

#### Line 3 Rent paid on the property in 2015

Enter the total rent you paid for the property during the year and multiply it by .20. If you sublet part of your home to another person, the rent that you received is gross income and must be

reported on your D-40, or D-30 if gross rental income is greater than \$12,000.

Note: If a claimant rents more than one home in the District in the same calendar year, rent paid by the claimant during the year is determined by dividing the rent paid pursuant to the last rental agreement in force during the year by the number of months during the year for which this rent was paid and by multiplying the result by 12. Multiply the rent entered by .20.

#### Line 4 Property tax credit

Using the amounts entered on Lines 1 and 2, calculate your property tax credit amount using the "Computing Your Property Tax Credit Worksheet".

# Line 5 Rent supplements received in 2015 by you or your landlord on your behalf

Enter the amount of any federal or state rental housing subsidies you received, or any received on your behalf by your landlord during the year. If the rental housing subsidy is \$1,000 or more, do not claim the property tax credit. If no subsidies were received, leave the line blank.

# Section B—Credit claim based on real property tax paid

#### Line 8 Total federal AGI of the tax filing unit

Report the federal AGI of every member of your tax filing unit including income subject to federal but not subject to DC income tax. Use pages 2, 3 and 4 to determine the federal AGI of the tax filing unit. To help you complete those pages, refer to the federal Forms 1040, 1040A or 1040EZ.

If the federal AGI of the tax filing unit is more than \$40,000, (\$60,000 for a claimant age 70 or older) do not claim the property tax credit.

#### Line 9 DC real property tax paid by you in 2015


Enter the amount of DC real property tax you paid on the property in 2015 (refer to your real property tax bills). Do not include interest or penalties paid and do not include taxes paid for earlier tax periods. In determining your property tax credit, you may include any deferred portion of your real property tax as part of the real property tax paid. If a home is an integral part of a larger unit such as a multi-purpose building or a multi-dwelling building, property taxes accrued shall be that percentage of the total property taxes accrued as the value of the home bears to the total value of the property.

REMINDER: If you rent out part of your residence to another person, the rent you receive is gross income and needs to be reported on your federal and DC tax returns. If gross rental income is greater than \$12,000, you will need to file a DC Form D-30.

#### Line 10 Property tax credit

Using the amounts entered on Lines 8 and 9, find your property tax credit amount using the "Computing Your Property Tax Credit Worksheet".

1.0
!
;
i i
i
!
- 1
1
!
1
i i
i
!
i i
- 1
!
1
-
i i
i i
i i
i
I .
i
i i
!
i
1
i
!
i
!
i
!
i
!
i
!
i i
- 1
1
1
İ
i
İ
i i
İ
I



#### District of Columbia 2015 SCHEDULE U Additional Miscellaneous Credits and Contributions



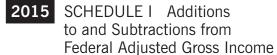
**Important:** Print in CAPITAL letters using black ink. Attach to D-40. **NOTE:** Contribution(s) will either decrease a refund or increase the tax owed by the amount of the contribution(s).

OFFICIAL USE ONLY Vendor ID#0000

Enter your last name	Social Security Number
Part I Credits  a. Nonrefundable Credits  1 Enter state income tax credit. List additional states on a separate sheet, attach i (Enter total of all state tax credits on Line 2 below.	
State (a) \$ .00 (b) \$	00
2 Total of Line 1 state tax credits and any additional tax credits from the atta	achments. 2 \$ .00
3 Enter alternative fuel credits, see instructions. 3(a) Alternative fuel infrastructure - private residence. # of stations  3(b) Alternative fuel infrastructure - public use. # of stations  3(c) Alternative fuel vehicle conversion. # of yehicles	00
4 Total of Line 3 alternative fuel credits. Add Lines 3(a) - 3(c) only and enter	r here. 4 \$ 00
5 DC Government Employee first-time homebuyer credit, see instructions.  Dependents cannot claim this credit.	5 \$ 00
6 RESERVED	6 \$ 00
7 Total your nonrefundable credits, enter here and on Form D-40, Line 23.	. 7 \$ 00
b. Refundable Credits	
1 DC Non-custodial parent EITC (see Schedule N).	1 \$
2 RESERVED	2 \$ 00
3 Total your refundable credits, enter here and on Form D-40, Line 29.	3 \$
Part II Contributions (The minimum contribution is \$1.00.)	
1 DC Statehood Delegation Fund.	1 \$
2 Public Fund for Drug Prevention and Children at Risk.	2 \$ 00
3 Anacostia River Cleanup and Protection Fund.	3 \$
4 RESERVED	4 \$ 00
5 If due a refund, total your contribution(s), enter here and on Form D-40, Line	e 39. 5 \$ 00
6 If you owe tax, total your contribution(s), enter here and on Form D-40, Line	42. 6 \$ 00
If you are not due a refund and do not owe additional tax, total your contribution(s)  If you owe tax, make the payment plus any contribution(s), payable to the DC Tre	

Attach this schedule to your D-40 Return.







Make entries using black ink. Attach to your D-40.

Las	t name Sc	ocial Security Number			CIAL USE		0	
				ver	idor ID#	-000	U	
Cal	culation A Additions to federal adjusted gross incom	e. Fill in only those that apply.		Dollar	s only, do	not e	nter ce	nts
1	Part-year DC resident – enter the portion of adjustm 1040A; or 1040NR) that relate to the time you <u>resided</u> For Lines 2 – 7 below include only the amounts related to the	outside DC.	1 \$					.00
2	Income distributions eligible for income averaging or (from federal Form 4972).	n your federal tax return	2 \$					00
3	30% or 50% federal bonus depreciation and/or extra on <i>federal return</i> .	IRC §179 expenses claimed	3 \$					00
4	Any part of a discrimination award subject to incom-	e averaging.	4 \$					00
5	Deductions for S Corporations from Schedule K-I, Fo	orm 1120 S.	5 \$					.00
6	Other pass through losses from DC unincorporated by threshold (reported as a loss on federal 1040 return		6 \$					00
7	Other. See instructions on other side.		7 \$					.00
8	Total additions. Add entries on Lines 1–7. Enter the total	here and on D-40, Line 5.	8 \$					00
Cal	culation B Subtractions from federal adjusted gross	income. Fill in only those that apply.						
1	Taxable interest from US Treasury bonds and other o	bligations. See instructions on other side.	1 \$					00
2	Disability income exclusion from DC Form D-2440, Line	10. See instructions on other side.	2 \$					00
3	Interest and dividend income of a child from Federal	Form 8814*.	3 \$					00
4	Awards, other than front and back pay, received due employment discrimination.	to unlawful	4 \$					00
5	Excess of DC allowable depreciation over federal allo	wable depreciation. See instructions.	5 \$					00
6	Amount paid (or carried over) to DC College Savings person, \$8,000 for joint filers if each is an account over	· · · · · · · · · · · · · · · · · · ·	6 \$					00
7a	Exclusion of up to \$10,000 for DC residents (certified as disabled) with adjusted annual household income	by the Social Security Adm.	7a \$		П			00
7b	Annual household adjusted gross income.	.00						
8	Expenditures by DC teachers for necessary classroom per person. See instructions on other side.	teaching materials, \$500 annual limit	8 \$					00
9	Expenditures by DC teachers for certain tuition and fe See instructions on other side.	es, \$1500 annual limit per person.	9 \$					00
10	Loan repayment awards received by health-care profe See instructions on other side.	ssionals from DC government.	10 \$					00
11	Health-care insurance premiums paid by an employe domestic partner or same sex spouse.  Make no entry if the premium was deducted on your federal re-		11 \$					.00
12	DC Poverty Lawyer Loan Assistance. See instructions of	n other side.	12 \$					00
13	Other. See instructions on other side.		13 \$				$\vdash$	00
14	Military Spouse Residency Relief Act. See instructions of	on other side.	14 \$	$\Box$		T		00
15	RESERV	ED	15 \$					00
16	Total subtractions. Add entries on Lines 1–7a and 8-15. Ed	nter the total here and on D-40, Line 12.	16 \$					00

<sup>\*</sup>Note: Since income reported on Federal Form 8814, Parents' Election to Report Child's Interest and Dividends, and included in the parents' federal return income is subtracted above on Line 3 of Calculation B, the child must file a separate DC return reporting this income.

#### SCHEDULE I Additions to and Subtractions from Federal Adjusted Gross Income

#### **Calculation A Instructions**

Additions to federal adjusted gross income

**Line 6** Other is for pass through losses from DC unincorporated businesses that exceed the \$12,000 threshold (reported as a loss on federal 1040 return).

**Line 7 Other** is for those items not subject to federal tax but subject to DC tax. Please attach a list.

#### **Calculation B Instructions**

Subtractions from federal adjusted gross income

- Line 1 Taxable interest from US Treasury bonds and other obligations. This interest is included on your federal Forms 1040 or 1040A, Line 8a or 1040EZ, Line 2. It may be all or part of that amount, or it may be 0. Also see your federal Form 1099-INT, Line 3.
- Line 2 Disability income exclusion from DC Form D-2440. Enter the amount from Form D-2440, Line 10. Attach a completed D-2440. If disability payments were included in your federal gross income, you may be able to claim an exclusion for them on your DC return.
- Line 5 Excess of DC allowable depreciation over federal allowable depreciation. If you claimed the federal bonus depreciation (30% or 50%) on your federal return, the DC basis for the depreciated property will be more than the federal basis. Use this line to subtract the excess depreciation from the federal AGI to show the proper DC depreciation allowable.
- Line 6 DC College Savings Plan payments. Enter the amount contributed to a qualified DC "529" College Savings Plan. You may deduct up to \$4,000 annually for contributions you made to all qualified college savings accounts of which you are the owner. If you are married and file a joint or combined separate return, each spouse/domestic partner may deduct up to \$4,000 for contributions made to all accounts for which that spouse/domestic partner is the sole owner. A rollover distribution is not a contribution for purposes of this deduction. Contributions made to one or more accounts in excess of the allowable \$4,000 (\$8,000 for eligible joint filers) annual deduction may be carried forward as a deduction (subject to the annual limitation) for up to five years. If you were a part-year DC resident during the tax year, you may deduct only the amount contributed when you resided in DC.
- Line 7a Exclusions for DC residents. Income not to exceed \$10,000 is excludable in computing DC gross income for persons determined by the Social Security Administration to be totally and permanently disabled and who are receiving: Supplemental Security Income or Social Security Disability; or railroad retirement disability benefits; or federal or DC government disability benefits; and whose annual household adjusted gross income is less than \$100,000.
- **Line 7b** Household income includes income received by all household members in the year, even income excluded from federal adjusted gross income. Adjusted gross income is that of all persons residing in a household, excluding the adjusted gross income of any person who is a tenant under a written lease for fair market value. Do not add Line 7b as a subtraction under Calculation B.

#### **Lines 8 and 9 Expenditures by DC teachers.** An individual who:

- 1) has been approved by the DC public schools; and
- has been a classroom teacher in a DC public school or public charter school for this entire tax year or the entire prior tax year may deduct:
  - the amount the teacher paid during the year for basic and necessary classroom teaching materials and supplies up to \$500 per person whether filing individually or jointly.

the tuition and fees paid during the year for postgraduate education, professional development, or state licensing examination and testing for improving teaching credentials or maintaining professional certification – up to \$1,500 per person whether filing individually or jointly.

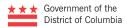
Interaction between DC deductions and similar federal deductions. To prevent a "double deduction" situation – if a DC classroom teacher claims a deduction on his/her federal return for personal expenses, the federal tax deduction claimed reduces the amount that may be claimed for those same expenses on the DC return. For example: a DC classroom teacher who claims \$1,500 or more for tuition and fees on the federal return (Form 1040, Line 34) may not take any deduction for these same expenses on the DC return.

- **Line 10 Loan repayment awards.** "Loan repayment awards" of up to \$120,000 paid over four years by DC to healthcare professionals to reduce their medical education debt are not taxed by DC. (This program is administered by the DC Department of Health.)
- Line 11 Healthcare insurance premiums. Any healthcare insurance premium paid by an employer for an employee's domestic partner registered with the Vital Records Division of the DC Department of Health (see DC Code §32-701 (3) and 702) or same sex spouse is deductible, unless on your federal return the employee's registered domestic partner or same sex spouse is considered a dependent pursuant to IRC §152 and a deduction from income was taken for the premium on the employee's federal tax return.
- Line 12 DC Poverty Lawyer Loan Assistance. Attach a copy of your Form 1099C (Cancellation of Debt) issued by the DC Office of the Attorney General (OAG). Lawyers eligible for this award are those whose legal practice has been certified by the DC OAG as serving the public interest.
- **Line 13** Other is for those items not subject to DC tax but subject to federal tax. Please list.

#### Line 14 Military Spouse Residency Relief Act

If you have determined that you are required to file a District of Columbia tax return and you are in one of the U.S. military services, one of the following may apply:

- (1) If a servicemember's legal residence for taxes is not in DC but the servicemember and spouse reside in DC due to military orders, the military compensation and the non-military spouse's compensation should be deducted on Schedule I, Line 14. If this applies to you, a copy of the Department of Defense form providing the servicemember's legal residence for taxes and a copy of the non-military spouse's legal residence for taxes driver's license should be kept with your tax records in case it is subsequently needed.
- (2) If a servicemember's legal residence for taxes is not in DC but the servicemember resides in DC due to military orders and subsequently marries a DC resident, the servicemember's military compensation should be deducted on Schedule I, Line 14. The non-military spouse's income is not exempt in this case since the non-military spouse is a DC resident and has not moved to DC to be with a transferred servicemember. If this applies to you, a copy of the Department of Defense form providing the servicemember's legal residence for taxes should be kept with your tax records in case it is subsequently needed.
- (3) If a servicemember's legal residence for taxes is in DC and the servicemember and spouse reside in DC in compliance with the servicemember's military orders, they will file Form D-40 and will report all their income in DC, as either married filing jointly or married filing separately.







**Important:** Print in CAPITAL letters using black ink.
Attach to Schedule U. File Schedules N and U with your D-40.

OFFICIAL USE ONLY Vendor ID#0000

First name of non-custodial parent	M.I. Last name		
Address (number, street and suite/apartment number if a	pplicable)		
City	State Zip Code + 4		
0 : 10 : 1 N   1 (00N)	L'IL (AMADDYAAA)		
Social Security Number (SSN)  Date of	birth (MMDDYYYY)		
Even if you are not eligible to claim the Federal Earned I	ncome Credit you may be able to claim the DC Earne	ed Income T	ax Credit.
DC Non-Custodial Parent EITC Eligibility – Please compl You may claim the DC Non-Custodial Parent EITC only if		Schedule N.	
		YES	NO
1 Is your Federal Adjusted Gross Income for 2015 less to one qualifying child is \$39,131 (\$44,651 married filing two qualifying children is \$44,454 (\$49,974 married two quali	ng jointly) filing jointly)		
three or more qualifying children is \$47,747 (\$53,26	/ married filing jointly)		
2 Were you a DC resident taxpayer during the year?			
3 Were you between the ages of 18 and 30 as of Decem	nber 31, 2015?		
4 Are you a parent of a minor child(ren) with whom you	do not reside?		
5 Are you under a court order requiring you to make chil	d support payments?		
6 Was the effective date of the child support payment or	der on or before 6/30/2015?		
7 Did you make child support payment(s) through a gove	ernment sponsored support collection unit?		
8 Did you pay all of the court ordered child support due	for 2015 by December 31, 2015?		
If you answered "Yes" to the above questions, you may cl Complete Schedule N and attach it, and Schedule U, to y			



Qualifying Child Informat	ion First Name	M.I. Last Name	
1. Child's name, #1	Hot Hallo	IIIII Edot I Vallio	
Child's name, #2			
Child's name, #3			
If you have more than thre	ee qualifying children, you only need to list th	rree to get the maximum credit.	
2. Child's SSN	#1	#2	#3
3. Child's date of birth	#1	#2	#3
4. Custodian's name	First Name	M.I. Last Name	
	Number, street and suite/apartment number	er	
5. Custodian's address			
	City	State Zip Code	+ 4
6. Custodian's SSN			
Location of the court that ordered support payments for	#1 r: #2	#3	
8. Case or Docket numb	per for:	9. Name of government agency	to which you make payments for:
#1		#1	
#2		#2	
#3		#3	
10. Address of the government	<b>#</b> 1		
a mana si s fa si	#2		
#	#3		
	, 9		
11. Amount of court ordered	#1 \$ 00 per month	#3 \$	00 per month
payment	#2 \$ 00 per month		
12. Date payments were	#1 (MMDDYYYY)	#2 (MMDDYYYY)	#3 (MMDDYYYY)
ordered to start			
	#1	#2	#3
13. Total payments made	e during 2015 \$ 00	\$ .00	\$ 00

Revised 04/15

2015 SCHEDULE N P2

DC Non-Custodial Parent EITC Claim

<sup>14.</sup> Computation: Using the amount on Line 3 of Form D-40, find the correct Earned Income Credit (EIC) amount from the EIC table in the Federal 1040 tax return booklet. Multiply that amount by .40 to determine the DC Non-Custodial Parent EITC amount to claim on Schedule U, Part 1b, Line 1. If you are a part-year filer, see part-year resident instructions in the D-40 booklet on prorating the credit to be claimed.



# D-2210 Underpayment of Estimated Income Tax By Individuals

#### IMPORTANT: Please read the instructions on the reverse before completing this form.

Your First name, M.I., Last name	SSN
Spouse's/domestic partner's First name, M.I., Last name	Spouse's/domestic partner's SSN
	Daytime telephone number

#### No underpayment interest is due and this form should not be filed if:

A. Your tax liability on taxable income after deducting your District of Columbia withholding tax and applicable credits is less than \$100, or

	applicable credits is less than \$100, or B. You made periodic estimated tax payments a is equal to or more than 110% of your last y taxes. Note: You must have been a 12-mont 110% exception.	year	's taxes or is	at least 90% o	of your current	year's							
	Computation of Underp	ayr	nent Intere	est									
1	2015 DC Tax Liability "total tax" from your DC Individual Inc	come	: Tax Return.	\$									
2	Multiply the amount on Line 1 by 90% (.90)			\$									
3	2014 DC Tax Liability "total tax" from your DC Individual Inc	ome	Tax Return x	110%. \$									
4	Minimum withholding and estimated tax payment required for (lesser of Line 2 and 3).	or tax	x year 2015	\$									
5	Multiply Line 4 amount by 25% (.25) for amount required fo	r ead	ch periodic pa	yment \$									
	Note: If your income was not evenly divided over 4 periods, see instructions on the reverse of this form on the "Annualized Income" method.  Due date of Payments												
			1st Period	2nd Period	3rd Period	4th Period							
6	Enter Line 5 amount or the annualized income amount in each period (The $2^{nd}$ period includes the $1^{st}$ period amount, $3^{rd}$ period includes to $1^{st}$ and $2^{nd}$ period amounts, the $4^{th}$ period includes all period amounts).		04/15/15	06/15/15	09/15/15	01/15/16							
Che	eck here $\square$ if you are using the "Annualized Income" method.												
7	DC withholding and estimated tax paid each period (The $2^{nd}$ period includes the $1^{st}$ period amount, $3^{rd}$ period includes the $1^{st}$ and $2^{nd}$ period amounts, the $4^{th}$ period includes all period amounts).												
8	Underpayment each period (Line 6 minus Line 7)												
9	Underpayment interest factors		.0175	.0265	.0351	.0259							
10	Line 8 multiplied by Line 9												
11	Underpayment interest – Total of amounts from Line 10. (See <i>instructions on reverse</i> )		Pay	this amount	\$								
	Make check or money orde	er pa	yable to: DC Tre	asurer									

Revised 7/2015 D-2210 page 1

#### Instructions for Underpayment of Estimated Income Tax by Individuals

#### **Estimated Tax Interest**

DC law requires every individual or couple filing jointly, to pay estimated tax if they:

- receive taxable income which is not subject to DC withholding;
   or
- · receive wages with insufficient withholding; or
- the tax on this taxable income is expected to be more than \$100. The law states that anyone required to file and pay estimated tax who fails to pay the amount required by the periodic payment due date is subject to interest on the underpayment of estimated income tax.

### When is interest assessed for underpayment of estimated income tax?

Underpayment interest is assessed if your total DC estimated income tax payments (and withheld amounts) compared to your DC tax liability do not equal at least the smaller of:

- 90% of the tax due shown on your 2015 DC return; or
- 110% of the tax due shown on your 2014 DC tax return. You must have been a DC resident during all of 2014 to use the 110% exception.

#### Are there any exceptions to imposition of interest?

You are not subject to interest for underpayment of estimated tax if:

- You had no DC income tax liability for the tax year 2014 and in that year, you lived in DC the entire 12 months;
- The tax due for 2015 minus income tax withheld and/or estimated tax payments is less than \$100;
- Your DC estimated tax payments plus any DC income tax withheld equals at least 110% of your 2014 DC income tax liability; or
- Your remaining tax due after totaling all credits, estimated tax payments and withholding, is less than 10% of your total DC tax liability for the year.

#### When may you use this form?

- You may use this form to calculate your underpayment interest, when submitting your D-40 form. If you do, fill in the oval, attach it to your tax return and add the underpayment interest to the amount you calculate for Line 37 or 44 on the D-40. If you do not wish to calculate the interest, the Office of Tax and Revenue (OTR) will do it when your return is processed and will notify you of the amount due.
- You may also complete this form if you believe the underpayment interest assessed by OTR for an underpayment of estimated income tax is incorrect.

#### How do you file this form?

Attach this form D-2210 to your return D-40, if you complete it <u>before</u> filing your D-40 return. If you complete this form <u>after</u> filing and/or receiving a notice of an underpayment interest assessment, send it to:

Office of Tax and Revenue Attn: Customer Service Administration 1101 4th St SW, 2nd Floor Washington DC 20024

#### **Completing this form**

#### Line 1

Enter the amount from your D-40, Line 26.

#### Line 2

Multiply the amount on Line 1 by 90% (.90). Your withheld taxes and/or estimated tax payments must be equal to or greater than this amount.

#### Line 3

Enter 110% of the amount from your 2014 DC Form D-40, Line 27. If your 2014 return was amended or corrected, multiply 110% times the corrected amount. You must have been a DC resident during all of 2014 to use this exception.

#### Line 4

Enter the lesser of the amounts on Line 2 and Line 3. If you did not file a DC return for 2014, use only the Line 2 amount.

#### Line 5

Multiply the amount on Line 4 by 25% (.25). This gives you an even distribution of your liability, payable over four periods.

#### Line 6

Enter the amount required from Line 5 under each of the payment columns. For example, if Line 5 is \$2000, you would enter \$2000 for the 1st period, \$4000 for the 2nd period, \$6000 for the 3rd period and \$8000 for the 4th period.

**Annualized Income method:** If your income was different for each period, you may want to determine the percentage for each period (divide the period income by the full year's income). Multiply Line 4 by each period's percentage and enter the amounts as shown above. Check the "Annualized Income" method box.

#### Line 7

Enter the amounts withheld and estimated tax payments made for each period. Include the amounts from the previous period in with the 2nd, 3rd and 4th periods. For example, if your withheld and estimated tax payment amount is \$1000 in each period, you would enter \$1000 in the 1st Period, \$2000 in the 2nd Period, \$3000 in the 3rd Period and \$4000 in the 4th Period.

#### Line 8 Underpayment each period

For each column, subtract Line 7 from Line 6. If Line 7 exceeds Line 6, you have no underpayment interest. If there is an amount remaining, this is your periodic underpayment amount.

**Line 9 Underpayment interest factors** These are the underpayment interest factors by period.

#### Line 10

For each column, multiply the amount on Line 8 by the penalty factor on Line 9. This is your underpayment interest amount by period.

#### **Line 11 Underpayment interest**

Add the amounts from each period on Line 10. This is your total underpayment interest for your estimated income tax underpayment.

- If you are filing the D-2210 with your D-40 return, include the underpayment interest on Lines 37 and 44 on page 2 of the D-40 in the amount you owe and pay it with the return.
- If you are filing the D-2210 separately, pay the amount you owe. Attach payment to Form D-40P, Payment Voucher.

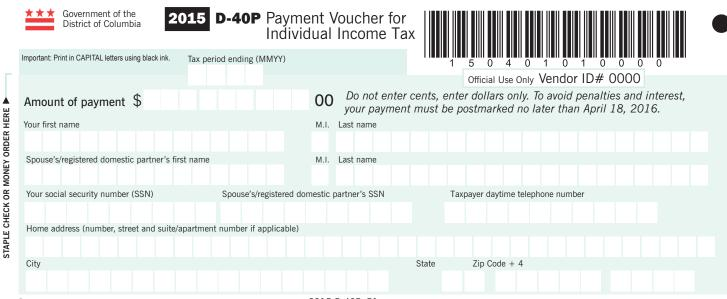
Make the check or money order payable to the **DC Treasurer** and mail the D-2210 and D-40P with payment to:

Office of Tax and Revenue PO Box 96169 Washington DC 20090-6169

# D-40P PAYMENT VOUCHER See instructions on back

Detach at perforation and mail the voucher, with payment attached, to the Office of Tax and Revenue, PO Box 96169, Washington DC 20090-6169.

	Government of the District of Columbia  2015  D-40P Payme Individ	ent Voucher for Iual Income Tax
	Important: Print in CAPITAL letters using black ink. Tax period ending (MMYY)	
Γ		Official Use Only Vendor ID# 0000
A. H	Amount of payment \$	Do not enter cents, enter dollars only. To avoid penalties and interest, your payment must be postmarked no later than April 18, 2016.
STAPLE CHECK OR MONEY ORDER HERE	Your first name	M.I. Last name
RDE		
EY 0	Spouse's/registered domestic partner's first name	M.I. Last name
MOM		
OR	Your social security number (SSN) Spouse's/registered dom	nestic partner's SSN Taxpayer daytime telephone number
ĒČĶ		
LE CI	Home address (number, street and suite/apartment number if applicable)	
TAPI		
0,	City	State Zip Code + 4
		2015 D-40P P1
	Revised 02/15	Payment Voucher for Individual Income Tax



#### **Instructions for D-40P PAYMENT VOUCHER** - Please print clearly.

Use the D-40P Payment Voucher to make any payment due on your **D-40/D-40EZ** return.

- Do not use this voucher to make estimated tax payments.
- Enter your name, social security number (SSN) and address. If you are filing a joint return or filing separately on the same return, enter the name and SSN shown first on your return, then enter the name and SSN shown second on your return.
- Enter the amount of your payment.
- Make check or money order (US dollars) payable to the DC Treasurer.
- Make sure your name and address appear on your payment (check or money order).
- Enter your SSN, the tax period and the form filed D-40 or D-40EZ on your payment.
- To avoid penalties and interest, pay in full by April 18, 2016.
- Staple your payment to the D-40P voucher. Do not attach your payment to your D-40 or D-40EZ return.
- Mail the D-40P **with**, but not attached to, your D-40 or D-40EZ tax return in the envelope provided in this tax booklet. If you do not have the return envelope, make sure to address your envelope to: Office of Tax and Revenue, PO Box 96169, Washington DC 20090-6169.

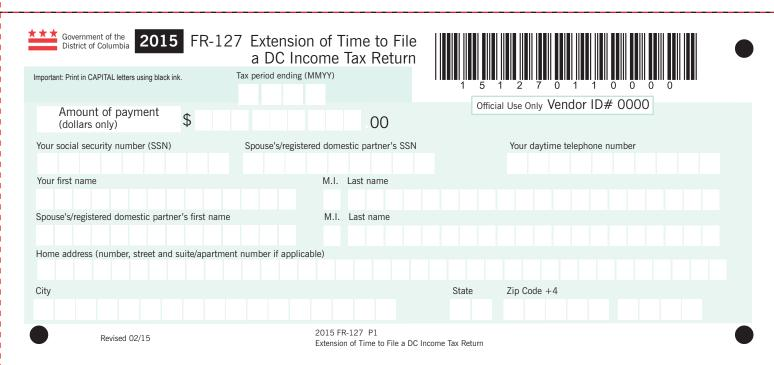
# FR-127 Extension of Time to File a DC Income Tax Return Worksheet

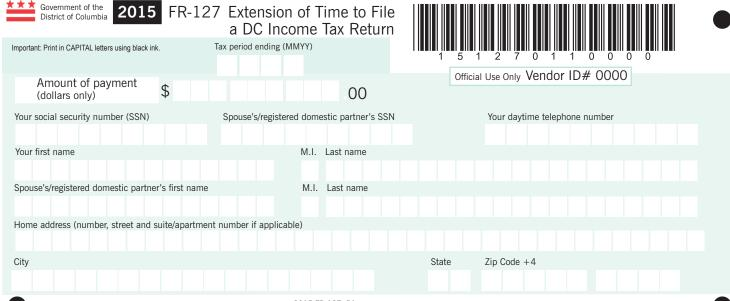
	Wolkshoot							
E	tension of time to file until October 18, 2016. Leave lines blank that do not apply.	Round cents to the nearest dollar. If the amount is zero, $\underline{\text{leave}}$ the line blank.						
1	Total estimated income tax liability for 2015.	1 \$	00					
2	DC Income tax withheld.	2 \$	00					
3	2015 estimated tax payments.	3 \$	00					
4	Total payments Add Lines 2 and 3.	4 \$	00					
5	Amount due with this request.  If Line 1 is more than Line 4, subtract Line 4 from Line 1.  Pay this amount and send it with the voucher below. See instructions on back.	5 \$	.00					

**Payment and mailing Instructions.** Make check or money order (do not send cash) payable to: DC Treasurer. Write your SSN and "2015 FR-127" on your payment. Detach and mail the voucher portion of this form with full payment of any tax due by April 18, 2016, to the Office of Tax and Revenue, PO Box 96018, Washington, DC 20090-6018.

NOTE: You may also file and pay electronically. Visit www.taxpayerservicecenter.com.

Detach at perforation and mail the voucher, with payment attached, to the Office of Tax and Revenue, PO Box 96018, Washington, DC 20090-6018.





#### **Instructions for Form FR-127**

#### Why file Form FR-127?

Use this form if you cannot file your DC individual income tax return by the April 18, 2016 deadline. By filing this form, you can receive an extension of time to file until October 18, 2016.

You must use Form FR-127 to request an extension of time to file a DC individual income tax return.

A filing extension is <u>not an extension</u> of the due date <u>for paying</u> any tax you may owe. Before filing for an extension, estimate the taxes you will owe and pay any part of that amount, not covered by DC withheld tax amounts and/or estimated tax payments. Include your payment with the FR-127 voucher and file it by April 18, 2016.

If filing jointly, or filing separately on same the return, enter the social security number (SSN) and name shown first on your D-40/D-40EZ return, then enter the SSN and name shown second on your return.

#### Additional extension.

In addition to the 6-month extension, you may receive another 6-month extension if you are living or traveling outside the U.S. You must file for the first 6-month extension by the April 18, 2016 deadline before applying for the additional extension of time to file.

#### When to file.

You must submit your request for an extension along with full payment of any tax due by April 18, 2016.

#### How to avoid penalties and interest.

You will be charged  $\underline{\text{interest}}$  of 10% per year, compounded daily, for any tax not paid on time. Interest is calculated from the due date of the return to the date the tax is paid.

You will be charged a 5% per-month <u>penalty</u> for failure to file a return or pay any tax due on time. The penalty is calculated on the unpaid tax for each month or part of a month that the return is not filed or the tax is not paid. The maximum penalty is an additional amount due, equal to 25% of the tax due.

# Tax tables for income of \$100,000 or less

	Taxable income \$0 - 2,499	Am	nount of tax	Taxable income \$2,500 - 4,999	А	mount of tax	Taxable income \$5,000 - 7,499	An	nount of tax	Taxable income \$7,500 - 9,999	A	Amount of tax
ı	\$0 -	49	\$0	\$2,500 -	2,549	\$101	\$5,000 -	5,049	\$201	\$7,500 -	7,549	\$301
	50 -	99	3	2.550 -	2,599	103	5,050 -	5,099	203	7,550 -	7,599	303
	100 -	149	5	2,600 -	2,649	105	5,100 -	5,149	205	7,600 -	7,649	305
	150 -	199	7	2,650 -	2,699	107	5,150 -	5,199	207	7,650 -	7,699	307
	200 -	249	9	2,700 -	2,749	109	5,200 -	5,249	209	7,700 -	7,749	309
	250 -	299	11	2,750 -	2,799	111	5,250 -	5,299	211	7,750 -	7,799	311
	300 -	349	13	2,800 -	2,849	113	5,300 -	5,349	213	7,800 -	7,849	313
	350 -	399	15	2,850 -	2,899	115	5,350 -	5,399	215	7,850 -	7,899	315
	400 -	449	17	2,900 -	2,949	117	5,400 -	5,449	217	7,900 -	7,949	317
	450 -	499	19	2,950 -	2,999	119	5,450 -	5,499	219	7,950 -	7,999	319
	500 -	549	21	\$3,000 -	3,049	\$121	5,500 -	5,549	221	\$8,000 -	8,049	\$321
	550 -	599	23	3,050 -	3,099	123	5,550 -	5,599	223	8,050 -	8,099	323
	600 -	649	25	3,100 -	3,149	125	5,600 -	5,649	225	8,100 <b>-</b>	8,149	325
	650 -	699	27	3,150 -	3,199	127	5,650 -	5,699	227	8,150 <b>-</b>	8,199	327
	700 -	749	29	3,200 -	3,249	129	5,700 -	5,749	229	8,200 -	8,249	329
	750 -	799	31	3,250 -	3,299	131	5,750 -	5,799	231	8,250 -	8,299	331
	800 -	849	33	3,300 -	3,349	133	5,800 -	5,849	233	8,300 -	8,349	333
	850 -	899	35	3,350 -	3,399	135	5,850 -	5,899	235	8,350 -	8,399	335
	900 -	949	37	3,400 -	3,449	137	5,900 -	5,949	237	8,400 -	8,449	337
	950 -	999	39	3,450 -	3,499	139	5,950 -	5,999	239	8,450 -	8,499	339
i	\$1,000 -	1,049	\$41	3,500 -	3,549	141	\$6,000 -	6,049	\$241	8,500 -	8,549	341
	1,050 -	1,099	43	3,550 -	3,599	143	6,050 -	6,099	243	8,550 <b>-</b>	8,599	343
	1,100 -	1,149	45	3,600 -	3,649	145	6,100 -	6,149	245	8,600 <b>-</b>	8,649	345
	1,150 -	1,199	47	3,650 -	3,699	147	6,150 -	6,199	247	8,650 -	8,699	347
	1,200 -	1,249	49	3,700 -	3,749	149	6,200 -	6,249	249	8,700 -	8,749	349
	1,250 -	1,299	51	3,750 -	3,799	151	6,250 -	6,299	251	8,750 -	8,799	351
	1,300 -	1,349	53	3,800 -	3,849	153	6,300 -	6,349	253	8,800 -	8,849	353
	1,350 -	1,399	55	3,850 -	3,899	155	6,350 -	6,399	255	8,850 -	8,899	355
	1,400 -	1,449	57	3,900 -	3,949	157	6,400 -	6,449	257	8,900 -	8,949	357
	1,450 -	1,499	59	3,950 -	3,999	159	6,450 -	6,499	259	8,950 <b>-</b>	8,999	359
	1,500 -	1,549	61	\$4,000 -	4,049	\$161	6,500 -	6,549	261	\$9,000 -	9,049	\$361
	1,550 -	1,599	63	4,050 -	4,099	163	6,550 -	6,599	263	9,050 -	9,099	363
	1,600 -	1,649	65	4,100 -	4,149	165	6,600 -	6,649	265	9,100 -	9,149	365
	1,650 -	1,699	67	4,150 -	4,199	167	6,650 -	6,699	267	9,150 -	9,199	367
	1,700 -	1,749	69	4,200 -	4,249	169	6,700 -	6,749	269	9,200 -	9,249	369
	1,750 -	1,799	71	4,250 -	4,299	171	6,750 -	6,799	271	9,250 -	9,299	371
	1,800 -	1,849	73	4,300 -	4,349	173	6,800 -	6,849	273	9,300 -	9,349	373
	1,850 -	1,899	75	4,350 -	4,399	175	6,850 -	6,899	275	9,350 -	9,399	375
	1,900 -	1,949	77	4,400 -	4,449	177	6,900 -	6,949	277	9,400 -	9,449	377
	1,950 -	1,999	79	4,450 -	4,499	179	6,950 -	6,999	279	9,450 -	9,499	379
i	\$2,000 -	2,049	\$81	4,500 -	4,549	181	\$7,000 -	7,049	\$281	9,500 -	9,549	381
	2,050 -	2,099	83	4,550 -	4,599	183	7,050 -	7,099	283	9,550 -	9,599	383
	2,100 -	2,149	85	4,600 -	4,649	185	7,100 -	7,149	285	9,600 -	9,649	385
	2,150 -	2,199	87	4,650 -	4,699	187	7,150 -	7,199	287	9,650 -	9,699	387
	2,200 -	2,249	89	4,700 -	4,749	189	7,200 -	7,249	289	9,700 -	9,749	389
	2,250 -	2,299	91	4,750 -	4,799	191	7,250 -	7,299	291	9,750 -	9,799	391
	2,300 -	2,349	93	4,800 -	4,849	193	7,300 -	7,349	293	9,800 -	9,849	393
	2,350 -	2,399	95	4,850 -	4,899	195	7,350 -	7,399	295	9,850 -	9,899	395
	2,400 -	2,449	97	4,900 -	4,949	197	7,400 -	7,449	297	9,900 -	9,949	397
	2,450 -	2,499	99	4,950 -	4,999	199	7,450 -	7,499	299	9,950 -	9,999	399

#### Tax tables for income of \$100,000 or less continued

\$10,000			mount of tax	Taxable income \$12,500 - 14,9		Amount of tax	Taxable income \$15,000 - 17,49		mount of tax	Taxable income \$17,500 - 19,9		mount of tax
\$10,000		10,049	\$402	\$12,500 - 14,9	12,549	\$552	\$15,000 - 17,48	15,049	\$702	\$17,500 - 19,5 \$17,500 -	17,549	\$852
10,0		10,049	405	12,550 -	12,549	φ552 555	15,050 -	15,049	705	17,550 -	17,549	φο <u>υ</u> 2
*	00 - 50 -	10,149	408	12,600 -	12,649	558	15,100 -	15,149	708	17,600 <b>-</b>	17,649	858
- ,		10,199	411	12,650 -	12,699	561	15,150 -	15,199	711	17,650 -	17,699	861
	200 -	10,249	414	12,700 -	12,749	564	15,200 -	15,249	714	17,700 -	17,749	864
	250 -	10,299	417	12,750 -	12,799	567	15,250 -	15,299	717	17,750 -	17,799	867
,	00 -	10,349	420	12,800 -	12,849	570	15,300 -	15,349	720	17,800 -	17,849	870
*	50 -	10,399	423	12,850 -	12,899	573	15,350 -	15,399	723	17,850 -	17,899	873
	- 00	10,449	426	12,900 -	12,949	576	15,400 -	15,449	726	17,900 -	17,949	876
10,4		10,499	429	12,950 -	12,999	579	15,450 -	15,499	729	17,950 -	17,999	879
	00 -	10,549	432	\$13,000 -	13,049	\$582	15,500 -	15,549	732	\$18,000 -	18,049	\$882
	50 -	10,599	435	13,050 -	13,099	585	15,550 -	15,599	735	18,050 -	18,099	885
10,6		10,649	438	13,100 -	13,149	588	15,600 -	15,649	738	18,100 -	18,149	888
	50 -	10,699	441	13,150 -	13,199	591	15,650 -	15,699	741	18,150 -	18,199	891
*	00 -	10,749	444	13,200 -	13,249	594	15,700 -	15,749	744	18,200 -	18,249	894
10,7		10,799	447	13,250 -	13,299	597	15,750 -	15,799	747	18,250 -	18,299	897
	00 -	10,849	450	13,300 -	13,349	600	15,800 -	15,849	750	18,300 -	18,349	900
	50 -	10,899	453	13,350 -	13,399	603	15,850 -	15,899	753	18,350 -	18,399	903
	00 -	10,949	456	13,400 -	13,449	606	15,900 -	15,949	756	18,400 -	18,449	906
	50 -	10,999	459	13,450 -	13,499	609	15,950 -	15,999	759	18,450 -	18,499	909
\$11,0		11,049	\$462	13,500 -	13,549	612	\$16,000 -	16,049	\$762	18,500 -	18,549	912
11,0		11,099	465	13,550 -	13,599	615	16,050 -	16,099	765	18,550 -	18,599	915
11,1		11,149	468	13,600 -	13,649	618	16,100 -	16,149	768	18,600 -	18,649	918
11,1		11,199	471	13,650 -	13,699	621	16,150 -	16,199	771	18,650 -	18,699	921
	.00 -	11,249	474	13,700 -	13,749	624	16,200 -	16,249	774	18,700 -	18,749	924
11,2		11,299	477	13,750 -	13,799	627	16,250 -	16,299	777	18,750 -	18,799	927
11,3		11,349	480	13,800 -	13,849	630	16,300 -	16,349	780	18,800 -	18,849	930
	50 -	11,399	483	13,850 -	13,899	633	16,350 -	16,399	783	18,850 -	18,899	933
	- 00	11,449	486	13,900 -	13,949	636	16,400 -	16,449	786	18,900 -	18,949	936
	50 -	11,499	489	13,950 -	13,999	639	16,450 -	16,499	789	18,950 -	18,999	939
	00 -	11,549	492	\$14,000 -	14,049	\$642	16,500 -	16,549	792	\$19,000 -	19,049	\$942
11,5		11,599	495	14,050 -	14,099	645	16,550 -	16,599	795	19,050 -	19,099	945
	00 -	11,649	498	14,100 -	14,149	648	16,600 -	16,649	798	19,100 -	19,149	948
11,6		11,699	501	14,150 -	14,199	651	16,650 -	16,699	801	19,150 -	19,199	951
,	00 -	11,749	504	14,200 -	14,249	654	16,700 -	16,749	804	19,200 -	19,249	954
	50 -	11,799	507	14,250 -	14,299	657	16,750 -	16,799	807	19,250 -	19,299	957
	00 -	11,849	510	14,300 -	14,349	660	16,800 -	16,849	810	19,300 -	19,349	960
11,8		11,899	513	14,350 -	14,399	663	16,850 -	16,899	813	19,350 -	19,399	963
11,9		11,949	516	14,400 -	14,449	666	16,900 -	16,949	816	19,400 -	19,449	966
11,9		11,999	519	14,450 -	14,499	669	16,950 -	16,999	819	19,450 -	19,499	969
\$12,0		12,049	\$522	14,500 -	14,549	672	\$17,000 -	17,049	\$822	19,500 -	19,549	972
	50 -	12,099	525	14,550 -	14,599	675	17,050 -	17,099	825	19,550 -	19,599	975
	00 -	12,149	528	14,600 -	14,649	678	17,100 -	17,149	828	19,600 -	19,649	978
	50 -	12,199	531	14,650 -	14,699	681	17,150 -	17,199	831	19,650 -	19,699	981
	.00 -	12,249	534	14,700 -	14,749	684	17,200 -	17,249	834	19,700 -	19,749	984
	250 -	12,299	537	14,750 -	14,799	687	17,250 -	17,299	837	19,750 <b>-</b>	19,799	987
	00 -	12,349	540	14,800 -	14,849	690	17,300 -	17,349	840	19,800 -	19,849	990
*	50 -	12,399	543	14,850 -	14,899	693	17,350 -	17,399	843	19,850 <b>-</b>	19,899	993
	- 00	12,449	546	14,900 -	14,949	696	17,400 -	17,449	846	19,900 -	19,949	996
12,4	50 -	12,499	549	14,950 -	14,999	699	17,450 -	17,499	849	19,950 -	19,999	999

axable income		mount of tax	Taxable income		Amount of tax	Taxable income		Amount of tax	Taxable income		Amount of tax
\$ 20,000 - 22,499			\$22,500 - 24,9			\$25,000 - 27,49			\$27,500 - 29,9		
\$20,000 -	20,049	\$1,002	\$22,500 -	22,549	\$1,152	\$25,000 -	25,049	\$1,302	\$27,500 <b>-</b>	27,549	\$1,452
20,050 -	20,099	1,005	22,550 -	22,599	1,155	25,050 -	25,099	1,305	27,550 -	27,599	1,455
20,100 -	20,149	1,008	22,600 -	22,649	1,158	25,100 -	25,149	1,308	27,600 -	27,649	1,458
20,150 -	20,199	1,011	22,650 -	22,699	1,161	25,150 -	25,199	1,311	27,650 -	27,699	1,461
20,200 -	20,249	1,014	22,700 -	22,749	1,164	25,200 -	25,249	1,314	27,700 -	27,749	1,464
20,250 -	20,299	1,017	22,750 -	22,799	1,167	25,250 -	25,299	1,317	27,750 <b>-</b>	27,799	1,467
20,300 -	20,349	1,020	22,800 -	22,849	1,170	25,300 -	25,349	1,320	27,800 <b>-</b>	27,849	1,470
20,350 -	20,399	1,023	22,850 -	22,899	1,173	25,350 -	25,399	1,323	27,850 -	27,899	1,473
20,400 -	20,449	1,026	22,900 -	22,949	1,176	25,400 -	25,449	1,326	27,900 <b>-</b>	27,949	1,476
20,450 -	20,499	1,029	22,950 -	22,999	1,179	25,450 -	25,499	1,329	27,950 -	27,999	1,479
20,500 -	20,549	1,032	\$23,000 -	23,049	\$1,182	25,500 -	25,549	1,332	\$28,000 -	28,049	\$1,482
20,550 -	20,599	1,035	23,050 -	23,099	1,185	25,550 -	25,599	1,335	28,050 -	28,099	1,485
20,600 -	20,649	1,038	23,100 -	23,149	1,188	25,600 -	25,649	1,338	28,100 -	28,149	1,488
20,650 -	20,699	1,041	23,150 -	23,199	1,191	25,650 -	25,699	1,341	28,150 <b>-</b>	28,199	1,491
20,700 -	20,749	1,044	23,200 -	23,249	1,194	25,700 -	25,749	1,344	28,200 <b>-</b>	28,249	1,494
20,750 -	20,799	1,047	23,250 -	23,299	1,197	25,750 -	25,799	1,347	28,250 <b>-</b>	28,299	1,497
20,800 -	20,849	1,050	23,300 -	23,349	1,200	25,800 -	25,849	1,350	28,300 -	28,349	1,500
20,850 -	20,899	1,053	23,350 -	23,399	1,203	25,850 -	25,899	1,353	28,350 <b>-</b>	28,399	1,503
20,900 -	20,949	1,056	23,400 -	23,449	1,206	25,900 -	25,949	1,356	28,400 -	28,449	1,506
20,950 -	20,999	1,059	23,450 -	23,499	1,209	25,950 -	25,999	1,359	28,450 -	28,499	1,509
\$21,000 -	21,049	\$1,062	23,500 -	23,549	1,212	\$26,000 -	26,049	\$1,362	28,500 -	28,549	1,512
21,050 -	21,099	1,065	23,550 -	23,599	1,215	26,050 -	26,099	1,365	28,550 <b>-</b>	28,599	1,515
21,100 -	21,149	1,068	23,600 -	23,649	1,218	26,100 -	26,149	1,368	28,600 -	28,649	1,518
21,150 -	21,199	1,071	23,650 -	23,699	1,221	26,150 -	26,199	1,371	28,650 <b>-</b>	28,699	1,521
21,200 -	21,249	1,074	23,700 -	23,749	1,224	26,200 -	26,249	1,374	28,700 -	28,749	1,524
21,250 -	21,299	1,077	23,750 -	23,799	1,227	26,250 -	26,299	1,377	28,750 <b>-</b>	28,799	1,527
21,300 -	21,349	1,080	23,800 -	23,849	1,230	26,300 -	26,349	1,380	28,800 -	28,849	1,530
21,350 -	21,399	1,083	23,850 -	23,899	1,233	26,350 -	26,399	1,383	28,850 <b>-</b>	28,899	1,533
21,400 -	21,449	1,086	23,900 -	23,949	1,236	26,400 -	26,449	1,386	28,900 -	28,949	1,536
21,450 -	21,499	1,089	23,950 -	23,999	1,239	26,450 -	26,499	1,389	28,950 -	28,999	1,539
21,500 -	21,549	1,092	\$24,000 -	24,049	\$1,242	26,500 -	26,549	1,392	\$29,000 -	29,049	\$1,542
21,550 -	21,599	1,095	24,050 -	24,099	1,245	26,550 -	26,599	1,395	29,050 -	29,099	1,545
21,600 -	21,649	1,098	24,100 -	24,149	1,248	26,600 -	26,649	1,398	29,100 -	29,149	1,548
21,650 -	21,699	1,101	24,150 -	24,199	1,251	26,650 -	26,699	1,401	29,150 -	29,199	1,551
21,700 -	21,749	1,104	24,200 -	24,249	1,254	26,700 -	26,749	1,404	29,200 -	29,249	1,554
21,750 -	21,799	1,107	24,250 -	24,299	1,257	26,750 -	26,799	1,407	29,250 -	29,299	1,557
21,800 -	21,849	1,110	24,300 -	24,349	1,260	26,800 -	26,849	1,410	29,300 -	29,349	1,560
21,850 -	21,899	1,113	24,350 -	24,399	1,263	26,850 -	26,899	1,413	29,350 -	29,399	1,563
21,900 -	21,949	1,116	24,400 -	24,449	1,266	26,900 -	26,949	1,416	29,400 -	29,449	1,566
21,950 -	21,999	1,119		24,499	1,269	26,950 -	26,999	1,419	29,450 -	29,499	1,569
\$22,000 -	22,049	\$1,122		24,549	1,272	\$27,000 -	27,049	\$1,422		29,549	1,572
22,050 -	22,099	1,125		24,599	1,275		27,099	1,425		29,599	1,575
22,100 -	22,149	1,128		24,649	1,278	27,100 -	27,149	1,428	29,600 -	29,649	1,578
22,150 -	22,199	1,131		24,699	1,281	27,150 -	27,199	1,431	29,650 -	29,699	1,581
22,200 -	22,249	1,134		24,749	1,284		27,249	1,434	29,700 -	29,749	1,584
22,250 -	22,299	1,137		24,799	1,287		27,299	1,437	29,750 -	29,799	1,587
22,300 -	22,349	1,140	24,800 -	24,849	1,290	27,300 -	27,349	1,440	29,800 -	29,849	1,590
22,350 -	22,399	1,143		24,899	1,293		27,399	1,443		29,899	1,593
22,400 -	22,449	1,146		24,949	1,296		27,449	1,446		29,949	1,596
22,450 -	22,499	1,149	24,950 -	24,999	1,299	27,450 -	27,499	1,449	29,950 -	29,999	1,599

#### Tax tables for income of \$100,000 or less continued

Taxable income \$30,000 - 32,49		mount of tax	Taxable income \$32,500 - 34,99		Amount of tax	Taxable income \$35,000 - 37,49		mount of tax	Taxable income \$37,500 - 39,9		Amount of tax
\$30,000 -	30,049	\$1,602	\$32,500 -	32,549	\$1,752	\$35,000 -	35,049	\$1,902	\$37,500 -	37,549	\$2,052
30,050 -	30,099	1,605	32,550 -	32,599	1,755	35,050 -	35,099	1,905	37,550 -	37,599	2,055
30,100 -	30,149	1,608	32,600 -	32,649	1,758	35,100 -	35,149	1,908	37,600 -	37,649	2,058
30,150 -	30,199	1,611	32,650 -	32,699	1,761	35,150 -	35,199	1,911	37,650 -	37,699	2,061
30,200 -	30,249	1,614	32,700 -	32,749	1,764	35,200 -	35,249	1,914	37,700 -	37,749	2,064
30,250 -	30,299	1,617	32,750 -	32,799	1,767	35,250 -	35,299	1,917	37,750 -	37,799	2,067
30,300 -	30,349	1,620	32,800 -	32,849	1,770	35,300 -	35,349	1,920	37,800 -	37,849	2,070
30,350 -	30,399	1,623	32,850 -	32,899	1,773	35,350 -	35,399	1,923	37,850 -	37,899	2,073
30,400 -	30,449	1,626	32,900 -	32,949	1,776	35,400 -	35,449	1,926	37,900 -	37,949	2,076
30,450 -	30,499	1,629	32,950 -	32,999	1,779	35,450 -	35,499	1,929	37,950 -	37,999	2,079
30,500 -	30,549	1,632	\$33,000 -	33,049	\$1,782	35,500 -	35,549	1,932	\$38,000 -	38,049	\$2,082
30,550 -	30,599	1,635	33,050 -	33,099	1,785	35,550 -	35,599	1,935	38,050 -	38,099	2,085
30,600 -	30,649	1,638	33,100 -	33,149	1,788	35,600 -	35,649	1,938	38,100 -	38,149	2,088
30,650 -	30,699	1,641	33,150 -	33,199	1,791	35,650 -	35,699	1,941	38,150 -	38,199	2,091
30,700 -	30,749	1,644	33,200 -	33,249	1,794	35,700 -	35,749	1,944	38,200 -	38,249	2,094
30,750 -	30,799	1,647	33,250 -	33,299	1,797	35,750 -	35,799	1,947	38,250 -	38,299	2,097
30,800 -	30,849	1,650	33,300 -	33,349	1,800	35,800 -	35,849	1,950	38,300 -	38,349	2,100
30,850 -	30,899	1,653	33,350 -	33,399	1,803	35,850 -	35,899	1,953	38,350 -	38,399	2,103
30,900 -	30,949	1,656	33,400 -	33,449	1,806	35,900 -	35,949	1,956	38,400 -	38,449	2,106
30,950 -	30,999	1,659	33,450 -	33,499	1,809	35,950 -	35,999	1,959	38,450 -	38,499	2,109
\$31,000 -	31,049	\$1,662	33,500 -	33,549	1,812	\$36,000 -	36,049	\$1,962	38,500 -	38,549	2,112
31,050 -	31,099	1,665	33,550 -	33,599	1,815	36,050 -	36,099	1,965	38,550 -	38,599	2,115
31,100 -	31,149	1,668	33,600 -	33,649	1,818	36,100 -	36,149	1,968	38,600 -	38,649	2,118
31,150 -	31,199	1,671	33,650 -	33,699	1,821	36,150 -	36,199	1,971	38,650 -	38,699	2,121
31,200 -	31,249	1,674	33,700 -	33,749	1,824	36,200 -	36,249	1,974	38,700 -	38,749	2,124
31,250 -	31,299	1,677	33,750 -	33,799	1,827	36,250 -	36,299	1,977	38,750 -	38,799	2,127
31,300 -	31,349	1,680	33,800 -	33,849	1,830	36,300 -	36,349	1,980	38,800 -	38,849	2,130
31,350 -	31,399	1,683	33,850 -	33,899	1,833	36,350 -	36,399	1,983	38,850 -	38,899	2,133
31,400 -	31,449	1,686	33,900 -	33,949	1,836	36,400 -	36,449	1,986	38,900 -	38,949	2,136
31,450 -	31,499	1,689	33,950 -	33,999	1,839	36,450 -	36,499	1,989	38,950 -	38,999	2,139
31,500 -	31,549	1,692	\$34,000 -	34,049	\$1,842	36,500 -	36,549	1,992	\$39,000 -	39,049	\$2,142
31,550 -	31,599	1,695	34,050 -	34,099	1,845	36,550 -	36,599	1,995	39,050 -	39,099	2,145
31,600 -	31,649	1,698	34,100 -	34,149	1,848	36,600 -	36,649	1,998	39,100 -	39,149	2,148
31,650 -	31,699	1,701	34,150 -	34,199	1,851	36,650 -	36,699	2,001	39,150 <b>-</b>	39,199	2,151
31,700 -	31,749	1,704	34,200 -	34,249	1,854	36,700 -	36,749	2,004	39,200 -	39,249	2,154
31,750 -	31,799	1,707	34,250 -	34,299	1,857	36,750 -	36,799	2,007	39,250 -	39,299	2,157
31,800 -	31,849	1,710	34,300 -	34,349	1,860	36,800 -	36,849	2,010	39,300 -	39,349	2,160
31,850 -	31,899	1,713	34,350 -	34,399	1,863	36,850 -	36,899	2,013	39,350 -	39,399	2,163
31,900 -	31,949	1,716	34,400 -	34,449	1,866	36,900 -	36,949	2,016	39,400 -	39,449	2,166
31,950 -	31,999	1,719	34,450 -	34,499	1,869	36,950 -	36,999	2,019	39,450 -	39,499	2,169
\$32,000 -	32,049	\$1,722	34,500 -	34,549	1,872	\$37,000 -	37,049	\$2,022	39,500 -	39,549	2,172
32,050 -	32,099	1,725	34,550 -	34,599	1,875	37,050 -	37,099	2,025	39,550 -	39,599	2,175
32,100 -	32,149	1,728	34,600 -	34,649	1,878	37,100 -	37,149	2,028	39,600 -	39,649	2,178
32,150 -	32,199	1,731	34,650 -	34,699	1,881	37,150 -	37,199	2,031	39,650 -	39,699	2,181
32,200 -	32,249	1,734	34,700 -	34,749	1,884	37,200 -	37,249	2,034	39,700 -	39,749	2,184
32,250 -	32,299	1,737		34,799	1,887	37,250 -	37,299	2,037	39,750 -	39,799	2,187
32,300 -	32,349	1,740	34,800 -	34,849	1,890	37,300 -	37,349	2,040	39,800 -	39,849	2,190
32,350 -	32,399	1,743	34,850 -	34,899	1,893	37,350 -	37,399	2,043	39,850 -	39,899	2,193
32,400 -	32,449	1,746	34,900 -	34,949	1,896	37,400 -	37,449	2,046	39,900 -	39,949	2,196
32,450 -	32,499	1,749	34,950 -	34,999	1,899	37,450 -	37,499	2,049	39,950 -	39,999	2,199

Taxable income		mount of tax			Amount of tax	Taxable income		mount of tax			Amount of tax
\$40,000 - 42,499			\$42,500 - 44,9			\$45,000 - 47,49			\$47,500 - 49,99		
\$40,000 -	40,049	\$2,202	\$42,500 -	42,549	\$2,377	\$45,000 -	45,049	\$2,552	\$47,500 <b>-</b>	47,549	\$2,727
40,050 -	40,099	2,205	42,550 -	42,599	2,380	45,050 -	45,099	2,555	47,550 <b>-</b>	47,599	2,730
40,100 -	40,149	2,209	42,600 -	42,649	2,384	45,100 -	45,149	2,559	47,600 -	47,649	2,734
40,150 -	40,199	2,212	42,650 -	42,699	2,387	45,150 -	45,199	2,562	47,650 <b>-</b>	47,699	2,737
40,200 -	40,249	2,216	42,700 -	42,749	2,391	45,200 -	45,249	2,566	47,700 -	47,749	2,741
40,250 -	40,299	2,219	42,750 -	42,799	2,394	45,250 -	45,299	2,569	47,750 -	47,799	2,744
40,300 -	40,349	2,223	42,800 -	42,849	2,398	45,300 -	45,349	2,573	47,800 <b>-</b>	47,849	2,748
40,350 -	40,399	2,226	42,850 -	42,899	2,401	45,350 -	45,399	2,576	47,850 <b>-</b>	47,899	2,751
40,400 -	40,449	2,230	42,900 -	42,949	2,405	45,400 -	45,449	2,580	47,900 -	47,949	2,755
40,450 -	40,499	2,233	42,950 -	42,999	2,408	45,450 -	45,499	2,583	47,950 <b>-</b>	47,999	2,758
40,500 -	40,549	2,237	\$43,000 -	43,049	\$2,412	45,500 -	45,549	2,587	\$48,000 -	48,049	\$2,762
40,550 -	40,599	2,240	43,050 -	43,099	2,415	45,550 -	45,599	2,590	48,050 <b>-</b>	48,099	2,765
40,600 -	40,649	2,244	43,100 -	43,149	2,419	45,600 -	45,649	2,594	48,100 <b>-</b>	48,149	2,769
40,650 -	40,699	2,247	43,150 -	43,199	2,422	45,650 -	45,699	2,597	48,150 -	48,199	2,772
40,700 -	40,749	2,251	43,200 -	43,249	2,426	45,700 -	45,749	2,601	48,200 -	48,249	2,776
40,750 -	40,799	2,254	43,250 -	43,299	2,429	45,750 -	45,799	2,604	48,250 -	48,299	2,779
40,800 -	40,849	2,258	43,300 -	43,349	2,433	45,800 -	45,849	2,608	48,300 -	48,349	2,783
40,850 -	40,899	2,261	43,350 -	43,399	2,436	45,850 -	45,899	2,611	48,350 -	48,399	2,786
40,900 -	40,949	2,265	43,400 -	43,449	2,440	45,900 -	45,949	2,615	48,400 -	48,449	2,790
40,950 -	40,999	2,268	43,450 -	43,499	2,443	45,950 -	45,999	2,618	48,450 -	48,499	2,793
\$41,000 -	41,049	\$2,272	43,500 -	43,549	2,447	\$46,000 -	46,049	\$2,622	48,500 -	48,549	2,797
41,050 -	41,099	2,275	43,550 -	43,599	2,450	46,050 -	46,099	2,625	48,550 -	48,599	2,800
41,100 -	41,149	2,279	43,600 -	43,649	2,454	46,100 -	46,149	2,629	48,600 -	48,649	2,804
41,150 -	41,199	2,282	43,650 -	43,699	2,457	46,150 -	46,199	2,632	48,650 -	48,699	2,807
41,200 -	41,249	2,286	43,700 -	43,749	2,461	46,200 -	46,249	2,636	48,700 -	48,749	2,811
41,250 -	41,299	2,289	43,750 -	43,799	2,464	46,250 -	46,299	2,639	48,750 -	48,799	2,814
41,300 -	41,349	2,293	43,800 -	43,849	2,468	46,300 -	46,349	2,643	48,800 -	48,849	2,818
41,350 -	41,399	2,296	43,850 -	43,899	2,471	46,350 -	46,399	2,646	48,850 -	48,899	2,821
41,400 -	41,449	2,300	43,900 -	43,949	2,475	46,400 -	46,449	2,650	48,900 -	48,949	2,825
41,450 -	41,499	2,303	43,950 -	43,999	2,478	46,450 -	46,499	2,653	48,950 <b>-</b>	48,999	2,828
41,500 -	41,549	2,307	\$44,000 -	44,049	\$2,482	46,500 -	46,549	2,657	\$49,000 -	49,049	\$2,832
41,550 -	41,599	2,310	44,050 -	44,099	2,485	46,550 -	46,599	2,660	49,050 -	49,099	2,835
41,600 -	41,649	2,314	44,100 -	44,149	2,489	46,600 -	46,649	2,664	49,100 -	49,149	2,839
41,650 -	41,699	2,317	44,150 -	44,199	2,492	46,650 -	46,699	2,667	49,150 -	49,199	2,842
41,700 -	41,749	2,321	44,200 -	44,249	2,496	46,700 -	46,749	2,671	49,200 -	49,249	2,846
41,750 -	41,799	2,324	44,250 -	44,299	2,499	46,750 -	46,799	2,674	49,250 -	49,299	2,849
41,800 -	41,849	2,328	44,300 -	44,349	2,503	46,800 -	46,849	2,678	49,300 -	49,349	2,853
41,850 -	41,899	2,331	44,350 -	44,399	2,506	46,850 -	46,899	2,681	49,350 -	49,399	2,856
41,900 -	41,949	2,335	44,400 -	44,449	2,510	46,900 -	46,949	2,685	49,400 -	49,449	2,860
41,950 -	41,999	2,338	44,450 -	44,499	2,513	46,950 -	46,999	2,688	49,450 -	49,499	2,863
\$42,000 -	42,049	\$2,342	44,500 -	44,549	2,517	\$47,000 -	47,049	\$2,692	49,500 -	49,549	2,867
42,050 -	42,099	2,345	44,550 -	44,599	2,520	47,050 -	47,099	2,695	49,550 -	49,599	2,870
42,100 -	42,149	2,349	44,600 -	44,649	2,524	47,100 -	47,149	2,699	49,600 -	49,649	2,874
42,150 -	42,199	2,352	44,650 -	44,699	2,527	47,150 -	47,199	2,702	49,650 -	49,699	2,877
42,200 -	42,249	2,356	44,700 -	44,749	2,531	47,200 -	47,249	2,706	49,700 -	49,749	2,881
42,250 -	42,299	2,359	44,750 -	44,799	2,534	47,250 -	47,299	2,709	49,750 -	49,799	2,884
42,300 -	42,349	2,363	44,800 -	44,849	2,538	47,300 -	47,349	2,713	49,800 -	49,849	2,888
42,350 -	42,399	2,366	44,850 -	44,899	2,541	47,350 -	47,399	2,716	49,850 -	49,899	2,891
42,400 -	42,449	2,370	44,900 -	44,949	2,545	47,400 -	47,449	2,720	49,900 -	49,949	2,895
42,450 -	42,499	2,373	44,950 -	44,999	2,548	47,450 -	47,499	2,723		49,999	2,898

#### Tax tables for income of \$100,000 or less continued

	axable income		mount of tax	Taxable income		Amount of tax	Taxable income		mount of tax	Taxable income		Amount of tax
ф	50,000 - 52,49		<b>\$0,000</b>	\$52,500 - 54,99		<b>00.077</b>	\$55,000 - 57,49		<b>\$0.050</b>	\$57,500 - 59,9		<b>00.407</b>
	\$50,000 -	50,049	\$2,902	\$52,500 -	52,549	\$3,077	\$55,000 -	55,049	\$3,252	\$57,500 -	57,549	\$3,427
	50,050 -	50,099	2,905	52,550 -	52,599	3,080	55,050 -	55,099	3,255	57,550 -	57,599	3,430
	50,100 -	50,149	2,909	52,600 -	52,649	3,084	55,100 -	55,149	3,259	57,600 -	57,649	3,434
	50,150 -	50,199	2,912	52,650 -	52,699	3,087	55,150 -	55,199	3,262	57,650 <b>-</b>	57,699	3,437
	50,200 -	50,249	2,916	52,700 -	52,749	3,091	55,200 -	55,249	3,266	57,700 -	57,749	3,441
	50,250 -	50,299	2,919	52,750 -	52,799	3,094	55,250 -	55,299	3,269	57,750 -	57,799	3,444
	50,300 -	50,349	2,923	52,800 -	52,849	3,098	55,300 -	55,349	3,273	57,800 -	57,849	3,448
	50,350 -	50,399	2,926	52,850 -	52,899	3,101	55,350 -	55,399	3,276	57,850 -	57,899	3,451
	50,400 -	50,449	2,930	52,900 -	52,949	3,105	55,400 -	55,449	3,280	57,900 -	57,949	3,455
	50,450 -	50,499	2,933	52,950 -	52,999	3,108	55,450 -	55,499	3,283	57,950 -	57,999	3,458
	50,500 -	50,549	2,937	\$53,000 -	53,049	\$3,112	55,500 -	55,549	3,287	\$58,000 -	58,049	\$3,462
	50,550 -	50,599	2,940	53,050 -	53,099	3,115	55,550 -	55,599	3,290	58,050 -	58,099	3,465
	50,600 -	50,649	2,944	53,100 -	53,149	3,119	55,600 -	55,649	3,294	58,100 -	58,149	3,469
	50,650 -	50,699	2,947	53,150 -	53,199	3,122	55,650 -	55,699	3,297	58,150 -	58,199	3,472
	50,700 -	50,749	2,951	53,200 -	53,249	3,126	55,700 -	55,749	3,301	58,200 -	58,249	3,476
	50,750 -	50,799	2,954	53,250 -	53,299	3,129	55,750 -	55,799	3,304	58,250 <b>-</b>	58,299	3,479
	50,800 -	50,849	2,958	53,300 -	53,349	3,133	55,800 -	55,849	3,308	58,300 -	58,349	3,483
	50,850 -	50,899	2,961	53,350 -	53,399	3,136	55,850 -	55,899	3,311	58,350 -	58,399	3,486
	50,900 -	50,949	2,965	53,400 -	53,449	3,140	55,900 -	55,949	3,315	58,400 -	58,449	3,490
	50,950 -	50,999	2,968	53,450 -	53,499	3,143	55,950 -	55,999	3,318	58,450 -	58,499	3,493
	\$51,000 -	51,049	\$2,972	53,500 -	53,549	3,147	\$56,000 -	56,049	\$3,322	58,500 <b>-</b>	58,549	3,497
	51,050 -	51,099	2,975	53,550 -	53,599	3,150	56,050 -	56,099	3,325	58,550 <b>-</b>	58,599	3,500
	51,100 -	51,149	2,979	53,600 -	53,649	3,154	56,100 -	56,149	3,329	58,600 <b>-</b>	58,649	3,504
	51,150 -	51,199	2,982	53,650 -	53,699	3,157	56,150 -	56,199	3,332	58,650 <b>-</b>	58,699	3,507
	51,200 -	51,249	2,986	53,700 -	53,749	3,161	56,200 -	56,249	3,336	58,700 <b>-</b>	58,749	3,511
	51,250 -	51,299	2,989	53,750 -	53,799	3,164	56,250 -	56,299	3,339	58,750 <b>-</b>	58,799	3,514
	51,300 -	51,349	2,993	53,800 -	53,849	3,168	56,300 -	56,349	3,343	58,800 -	58,849	3,518
	51,350 -	51,399	2,996	53,850 -	53,899	3,171	56,350 -	56,399	3,346	58,850 <b>-</b>	58,899	3,521
	51,400 -	51,449	3,000	53,900 -	53,949	3,175	56,400 -	56,449	3,350	58,900 <b>-</b>	58,949	3,525
	51,450 -	51,499	3,003	53,950 -	53,999	3,178	56,450 -	56,499	3,353	58,950 -	58,999	3,528
	51,500 -	51,549	3,007	\$54,000 -	54,049	\$3,182	56,500 -	56,549	3,357	\$59,000 -	59,049	\$3,532
	51,550 -	51,599	3,010	54,050 -	54,099	3,185	56,550 -	56,599	3,360	59,050 -	59,099	3,535
	51,600 -	51,649	3,014	54,100 -	54,149	3,189	56,600 -	56,649	3,364	59,100 <b>-</b>	59,149	3,539
	51,650 -	51,699	3,017	54,150 -	54,199	3,192	56,650 -	56,699	3,367	59,150 <b>-</b>	59,199	3,542
	51,700 -	51,749	3,021	54,200 -	54,249	3,196	56,700 -	56,749	3,371	59,200 <b>-</b>	59,249	3,546
	51,750 -	51,799	3,024	54,250 -	54,299	3,199	56,750 -	56,799	3,374	59,250 <b>-</b>	59,299	3,549
	51,800 -	51,849	3,028	54,300 -	54,349	3,203	56,800 -	56,849	3,378	59,300 <b>-</b>	59,349	3,553
	51,850 -	51,899	3,031	54,350 -	54,399	3,206	56,850 -	56,899	3,381	59,350 <b>-</b>	59,399	3,556
	51,900 -	51,949	3,035	54,400 -	54,449	3,210	56,900 -	56,949	3,385	59,400 <b>-</b>	59,449	3,560
	51,950 -	51,999	3,038	54,450 -	54,499	3,213	56,950 -	56,999	3,388	59,450 -	59,499	3,563
	\$52,000 -	52,049	\$3,042		54,549	3,217	\$57,000 -	57,049	\$3,392	59,500 <b>-</b>	59,549	3,567
	52,050 -	52,099	3,045	54,550 -	54,599	3,220	57,050 -	57,099	3,395	59,550 <b>-</b>	59,599	3,570
	52,100 -	52,149	3,049	54,600 -	54,649	3,224	57,100 -	57,149	3,399	59,600 <b>-</b>	59,649	3,574
	52,150 -	52,199	3,052	54,650 -	54,699	3,227	57,150 -	57,199	3,402	59,650 <b>-</b>	59,699	3,577
	52,200 -	52,249	3,056	54,700 -	54,749	3,231	57,200 -	57,249	3,406	59,700 <b>-</b>	59,749	3,581
	52,250 -	52,299	3,059	54,750 -	54,799	3,234	57,250 -	57,299	3,409	59,750 <b>-</b>	59,799	3,584
	52,300 -	52,349	3,063	54,800 -	54,849	3,238	57,300 -	57,349	3,413	59,800 <b>-</b>	59,849	3,588
	52,350 -	52,399	3,066	54,850 -	54,899	3,241	57,350 -	57,399	3,416	59,850 <b>-</b>	59,899	3,591
	52,400 -	52,449	3,070	54,900 -	54,949	3,245	57,400 -	57,449	3,420	59,900 -	59,949	3,595
	52,450 -	52,499	3,073	54,950 -	54,999	3,248	57,450 -	57,499	3,423	59,950 -	59,999	3,598

Taxable income		Amount of tax	Taxable income		Amount of tax	Taxable income		mount of tax	Taxable income		Amount of tax
\$60,000 - 6	<u> </u>		\$62,500 - 64,9			\$65,000 - 67,49			\$67,500 - 69,9		
\$60,000		\$3,602	\$62,500 -	62,549	\$3,815	\$65,000 -	65,049	\$4,027	\$67,500 -	67,549	\$4,240
60,050		3,606	62,550 -	62,599	3,819	65,050 -	65,099	4,031	67,550 -	67,599	4,244
60,100		3,611	62,600 -	62,649	3,823	65,100 -	65,149	4,036	67,600 -	67,649	4,248
60,150		3,615	62,650 -	62,699	3,827	65,150 -	65,199	4,040	67,650 -	67,699	4,252
60,200		3,619	62,700 -	62,749	3,832	65,200 -	65,249	4,044	67,700 -	67,749	4,257
60,250		3,623	62,750 -	62,799	3,836	65,250 -	65,299	4,048	67,750 -	67,799	4,261
60,300		3,628	62,800 -	62,849	3,840	65,300 -	65,349	4,053	67,800 -	67,849	4,265
60,350		3,632	62,850 -	62,899	3,844	65,350 -	65,399	4,057	67,850 -	67,899	4,269
60,400		3,636	62,900 -	62,949	3,849	65,400 -	65,449	4,061	67,900 -	67,949	4,274
60,450		3,640	62,950 -	62,999	3,853	65,450 -	65,499	4,065	67,950 -	67,999	4,278
60,500		3,645	\$63,000 -	63,049	\$3,857	65,500 -	65,549	4,070	\$68,000 -	68,049	\$4,282
60,550		3,649	63,050 -	63,099	3,861	65,550 -	65,599	4,074	68,050 -	68,099	4,286
60,600		3,653	63,100 -	63,149	3,866	65,600 -	65,649	4,078	68,100 -	68,149	4,291
60,650		3,657	63,150 -	63,199	3,870	65,650 -	65,699	4,082	68,150 -	68,199	4,295
60,700		3,662	63,200 -	63,249	3,874	65,700 -	65,749	4,087	68,200 -	68,249	4,299
60,750		3,666	63,250 -	63,299	3,878	65,750 -	65,799	4,091	68,250 -	68,299	4,303
60,800		3,670	63,300 -	63,349	3,883	65,800 -	65,849	4,095	68,300 -	68,349	4,308
60,850		3,674	63,350 -	63,399	3,887	65,850 -	65,899	4,099	68,350 -	68,399	4,312
60,900 60,950		3,679	63,400 -	63,449	3,891	65,900 -	65,949	4,104	68,400 <b>-</b>	68,449	4,316
,		3,683	63,450 -	63,499	3,895	65,950 -	65,999	4,108	68,450 <b>-</b>	68,499	4,320
\$61,000		\$3,687	63,500 -	63,549	3,900	\$66,000 -	66,049	\$4,112	68,500 <b>-</b>	68,549	4,325
61,050		3,691	63,550 -	63,599	3,904	66,050 -	66,099	4,116	68,550 -	68,599	4,329
61,100		3,696 3,700	63,600 -	63,649	3,908	66,100 -	66,149	4,121	68,600 <b>-</b> 68,650 <b>-</b>	68,649	4,333
61,150 61,200		3,700	63,650 -	63,699	3,912	66,150 -	66,199	4,125	68,700 -	68,699 68,749	4,337 4,342
61,200		3,704	63,700 -	63,749	3,917	66,200 -	66,249	4,129	68,750 -	68,799	
61,230		3,708	63,750 -	63,799	3,921	66,250 -	66,299	4,133	68,800 -		4,346
61,350		3,717	63,800 - 63,850 -	63,849 63,899	3,925 3,929	66,300 - 66,350 -	66,349 66,399	4,138 4,142	68,850 -	68,849 68,899	4,350 4,354
61,400		3,717	63,900 -	63,949	3,934	66,400 -	66,449	4,142	68,900 -	68,949	4,359
61,450		3,721	63,950 -	63,999	3,938	66,450 -	66,499	4,150	68,950 -	68,999	4,363
61,500		3,730	\$64,000 -	64,049	\$3,942				\$69,000 -	69,049	\$4,367
61,550		3,734	64,050 -	64,099	3,946	66,500 - 66,550 -	66,549 66,599	4,155 4,159	69,050 -	69,099	4,371
61,600		3,738	64,100 -	64,149	3,951	66,600 -	66,649	4,163	69,100 -	69,149	4,376
61,650		3,742	64,150 -	64,199	3,955	66,650 -	66,699	4,167	69,150 <b>-</b>	69,199	4,380
61,700		3,747	64,200 -	64,249	3,959	66,700 -	66,749	4,172	69,200 <b>-</b>	69,249	4,384
61,750		3,751	64,250 -	64,299	3,963	66,750 -	66,799	4,176	69,250 -	69,299	4,388
61,800		3,755	64,300 -	64,349	3,968	66,800 -	66,849	4,180	69,300 -	69,349	4,393
61,850		3,759	64,350 -	64,399	3,972	66,850 -	66,899	4,184	69,350 -	69,399	4,397
61,900		3,764	64,400 -	64,449	3,976	66,900 -	66,949	4,189	69,400 <b>-</b>	69,449	4,401
61,950		3,768	64,450 -	64,499	3,980	66,950 -	66,999	4,193	69,450 <b>-</b>	69,499	4,405
\$62,000		\$3,772		64,549	3,985	\$67,000 -	67,049	\$4,197	69,500 -	69,549	4,410
62,050		3,776		64,599	3,989	67,050 -	67,099	4,201	69,550 -	69,599	4,414
62,100		3,781	64,600 -	64,649	3,993	67,100 -	67,149	4,206	69,600 -	69,649	4,418
62,150		3,785		64,699	3,997	67,150 -	67,199	4,210	69,650 -	69,699	4,422
62,200		3,789		64,749	4,002	67,200 -	67,249	4,214	69,700 -	69,749	4,427
62,250		3,793		64,799	4,006	67,250 -	67,299	4,218	69,750 -	69,799	4,431
62,300		3,798		64,849	4,010	67,300 -	67,349	4,223	69,800 -	69,849	4,435
62,350		3,802		64,899	4,014	67,350 -	67,399	4,227	69,850 <b>-</b>	69,899	4,439
62,400		3,806		64,949	4,019	67,400 -	67,449	4,231	69,900 -	69,949	4,444
62,450		3,810		64,999	4,023	67,450 -	67,499	4,235	69,950 -	69,999	4,448

Tax tables for income of \$100,000 or less continued

xable income 70,000 - 72,499		mount of tax	Taxable income \$72,500 - 74,99		Amount of tax	Taxable income \$75,000 - 77,49		mount of tax	Taxable income \$77,500 - 79,9		Amount of tax
\$70,000 -	70,049	\$4,452	\$72,500 -	72,549	\$4,665	\$75,000 -	75,049	\$4,877	\$77,500 -	77,549	\$5,090
70,050 -	70,099	4,456	72,550 -	72,599	4,669	75,050 -	75,099	4,881	77,550 -	77,599	5,094
70,100 -	70,149	4,461	72,600 -	72,649	4,673	75,100 -	75,149	4,886	77,600 -	77,649	5,098
70,150 -	70,199	4,465	72,650 -	72,699	4,677	75,150 -	75,199	4,890	77,650 -	77,699	5,102
70,200 -	70,249	4,469	72,700 -	72,749	4,682	75,200 -	75,249	4,894	77,700 -	77,749	5,107
70,250 -	70,299	4,473	72,750 -	72,799	4,686	75,250 -	75,299	4,898	77,750 -	77,799	5,111
70,300 -	70,349	4,478	72,800 -	72,849	4,690	75,300 -	75,349	4,903	77,800 -	77,849	5,115
70,350 -	70,399	4,482	72,850 -	72,899	4,694	75,350 -	75,399	4,907	77,850 -	77,899	5,119
70,400 -	70,449	4,486	72,900 -	72,949	4,699	75,400 -	75,449	4,911	77,900 -	77,949	5,124
70,450 -	70,499	4,490	72,950 -	72,999	4,703	75,450 -	75,499	4,915	77,950 -	77,999	5,128
70,500 -	70,549	4,495	\$73,000 -	73,049	\$4,707	75,500 -	75,549	4,920	\$78,000 -	78,049	\$5,132
70,550 -	70,599	4,499	73,050 -	73,099	4,711	75,550 -	75,599	4,924	78,050 -	78,099	5,136
70,600 -	70,649	4,503	73,100 -	73,149	4,716	75,600 -	75,649	4,928	78,100 -	78,149	5,141
70,650 -	70,699	4,507	73,150 -	73,199	4,720	75,650 -	75,699	4,932	78,150 -	78,199	5,145
70,700 -	70,749	4,512	73,200 -	73,249	4,724	75,700 -	75,749	4,937	78,200 -	78,249	5,149
70,750 -	70,799	4,516	73,250 -	73,299	4,728	75,750 -	75,799	4,941	78,250 -	78,299	5,153
70,800 -	70,849	4,520	73,300 -	73,349	4,733	75,800 -	75,849	4,945	78,300 -	78,349	5,158
70,850 -	70,899	4,524	73,350 -	73,399	4,737	75,850 -	75,899	4,949	78,350 -	78,399	5,162
70,900 -	70,949	4,529	73,400 -	73,449	4,741	75,900 -	75,949	4,954	78,400 -	78,449	5,166
70,950 -	70,999	4,533	73,450 -	73,499	4,745	75,950 -	75,999	4,958	78,450 <b>-</b>	78,499	5,170
\$71,000 -	71,049	\$4,537	73,500 -	73,549	4,750	\$76,000 -	76,049	4,962	78,500 -	78,549	5,175
71,050 -	71,099	4,541	73,550 -	73,599	4,754	76,050 -	76,099	4,966	78,550 -	78,599	5,179
71,100 -	71,149	4,546	73,600 -	73,649	4,758	76,100 -	76,149	4,971	78,600 -	78,649	5,183
71,150 -	71,199	4,550	73,650 -	73,699	4,762	76,150 -	76,199	4,975	78,650 <b>-</b>	78,699	5,187
71,200 -	71,249	4,554	73,700 -	73,749	4,767	76,200 -	76,249	4,979	78,700 -	78,749	5,192
71,250 -	71,299	4,558	73,750 -	73,799	4,771	76,250 -	76,299	4,983	78,750 <b>-</b>	78,799	5,196
71,300 -	71,349	4,563	73,800 -	73,849	4,775	76,300 -	76,349	4,988	78,800 -	78,849	5,200
71,350 -	71,399	4,567	73,850 -	73,899	4,779	76,350 -	76,399	4,992	78,850 -	78,899	5,204
71,400 -	71,449	4,571	73,900 -	73,949	4,784	76,400 -	76,449	4,996	78,900 -	78,949	5,209
71,450 -	71,499	4,575	73,950 -	73,999	4,788	76,450 -	76,499	5,000	78,950 -	78,999	5,213
71,500 -	71,549	4,580	\$74,000 -	74,049	\$4,792	76,500 -	76,549	5,005	\$79,000 -	79,049	\$5,217
71,550 -	71,599	4,584	74,050 -	74,099	4,796	76,550 -	76,599	5,009	79,050 -	79,099	5,221
71,600 -	71,649	4,588	74,100 -	74,149	4,801	76,600 -	76,649	5,013	79,100 -	79,149	5,226
71,650 -	71,699	4,592	74,150 -	74,199	4,805	76,650 -	76,699	5,017	79,150 -	79,199	5,230
71,700 -	71,749	4,597	74,200 -	74,249	4,809	76,700 -	76,749	5,022	79,200 -	79,249	5,234
71,750 -	71,799	4,601	74,250 -	74,299	4,813	76,750 -	76,799	5,026	79,250 -	79,299	5,238
71,800 -	71,849	4,605	74,300 -	74,349	4,818	76,800 -	76,849	5,030	79,300 -	79,349	5,243
71,850 -	71,899	4,609	74,350 -	74,399	4,822	76,850 -	76,899	5,034	79,350 -	79,399	5,247
71,900 -	71,949	4,614	74,400 -	74,449	4,826	76,900 -	76,949	5,039	79,400 -	79,449	5,251
71,950 -	71,999	4,618	74,450 -	74,499	4,830	76,950 -	76,999	5,043	79,450 -	79,499	5,255
\$72,000 -	72,049	\$4,622	74,500 -	74,549	4,835	\$77,000 -	77,049	5,047	79,500 -	79,549	5,260
72,050 -	72,099	4,626	74,550 -	74,599	4,839	77,050 -	77,099	5,051	79,550 -	79,599	5,264
72,100 -	72,149	4,631	74,600 -	74,649	4,843	77,100 -	77,149	5,056	79,600 -	79,649	5,268
72,150 -	72,199	4,635	74,650 -	74,699	4,847	77,150 -	77,199	5,060	79,650 -	79,699	5,272
72,200 -	72,249	4,639	74,700 -	74,749	4,852	77,200 -	77,249	5,064	79,700 <b>-</b>	79,749	5,277
72,250 -	72,299	4,643	74,750 -	74,799	4,856	77,250 -	77,299	5,068	79,750 -	79,799	5,281
72,300 -	72,349	4,648	74,800 -	74,849	4,860	77,300 -	77,349	5,073	79,800 <b>-</b>	79,849	5,285
72,350 -	72,399	4,652	74,850 -	74,899	4,864	77,350 -	77,399	5,077	79,850 <b>-</b>	79,899	5,289
72,400 -	72,449	4,656	74,900 -	74,949	4,869	77,400 -	77,449	5,081	79,900 <b>-</b>	79,949	5,294
72,450 -	72,499	4,660	74,950 -	74,999	4,873	77,450 -	77,499	5,085	79,950 -	79,999	5,298

_	Taxable income	А	mount of tax	Taxable income	,	Amount of tax	Taxable income	А	mount of tax	Taxable income	A	mount of tax
	\$80,000 - 82,49	99		\$82,500 - 84,9	99		\$85,000 - 87,49	99		\$87,500 - 89,9	99	
	\$80,000 -	80,049	\$5,302	\$82,500 -	82,549	\$5,515	\$85,000 -	85,049	\$5,727	\$87,500 -	87,549	\$5,940
	80,050 -	80,099	5,306	82,550 -	82,599	5,519	85,050 -	85,099	5,731	87,550 -	87,599	5,944
	80,100 -	80,149	5,311	82,600 -	82,649	5,523	85,100 -	85,149	5,736	87,600 -	87,649	5,948
	80,150 -	80,199	5,315	82,650 -	82,699	5,527	85,150 -	85,199	5,740	87,650 -	87,699	5,952
	80,200 -	80,249	5,319	82,700 -	82,749	5,532	85,200 -	85,249	5,744	87,700 -	87,749	5,957
	80,250 -	80,299	5,323	82,750 -	82,799	5,536	85,250 -	85,299	5,748	87,750 -	87,799	5,961
	80,300 -	80,349	5,328	82,800 -	82,849	5,540	85,300 -	85,349	5,753	87,800 -	87,849	5,965
	80,350 -	80,399	5,332	82,850 -	82,899	5,544	85,350 -	85,399	5,757	87,850 -	87,899	5,969
	80,400 -	80,449	5,336	82,900 -	82,949	5,549	85,400 -	85,449	5,761	87,900 -	87,949	5,974
	80,450 -	80,499	5,340	82,950 -	82,999	5,553	85,450 -	85,499	5,765	87,950 -	87,999	5,978
	80,500 -	80,549	5,345	\$83,000 -	83,049	\$5,557	85,500 -	85,549	5,770	\$88,000 -	88,049	\$5,982
	80,550 -	80,599	5,349	83,050 -	83,099	5,561	85,550 -	85,599	5,774	88,050 -	88,099	5,986
	80,600 -	80,649	5,353	83,100 -	83,149	5,566	85,600 -	85,649	5,778	88,100 -	88,149	5,991
	80,650 -	80,699	5,357	83,150 -	83,199	5,570	85,650 -	85,699	5,782	88,150 -	88,199	5,995
	80,700 -	80,749	5,362	83,200 -	83,249	5,574	85,700 -	85,749	5,787	88,200 -	88,249	5,999
	80,750 -	80,799	5,366	83,250 -	83,299	5,578	85,750 -	85,799	5,791	88,250 -	88,299	6,003
	80,800 -	80,849	5,370	83,300 -	83,349	5,583	85,800 -	85,849	5,795	88,300 -	88,349	6,008
	80,850 -	80,899	5,374	83,350 -	83,399	5,587	85,850 -	85,899	5,799	88,350 -	88,399	6,012
	80,900 -	80,949	5,379	83,400 -	83,449	5,591	85,900 -	85,949	5,804	88,400 -	88,449	6,016
	80,950 -	80,999	5,383	83,450 -	83,499	5,595	85,950 -	85,999	5,808	88,450 -	88,499	6,020
٠	\$81,000 -	81,049	\$5,387	83,500 -	83,549	5,600	86,000 -	86,049	\$5,812	88,500 <b>-</b>	88,549	6,025
	81,050 -	81,099	5,391	83,550 -	83,599	5,604	86,050 -	86,099	5,816	88,550 -	88,599	6,029
	81,100 -	81,149	5,396	83,600 -	83,649	5,608	86,100 -	86,149	5,821	88,600 -	88,649	6,033
	81,150 -	81,199	5,400	83,650 -	83,699	5,612	86,150 -	86,199	5,825	88,650 -	88,699	6,037
	81,200 -	81,249	5,404	83,700 -	83,749	5,617	86,200 -	86,249	5,829	88,700 -	88,749	6,042
	81,250 -	81,299	5,408	83,750 -	83,799	5,621	86,250 -	86,299	5,833	88,750 -	88,799	6,046
	81,300 -	81,349	5,413	83,800 -	83,849	5,625	86,300 -	86,349	5,838	88,800 -	88,849	6,050
	81,350 -	81,399	5,417	83,850 -	83,899	5,629	86,350 -	86,399	5,842	88,850 -	88,899	6,054
	81,400 -	81,449	5,421	83,900 -	83,949	5,634	86,400 -	86,449	5,846	88,900 -	88,949	6,059
	81,450 -	81,499	5,425	83,950 -	83,999	5,638	86,450 -	86,499	5,850	88,950 -	88,999	6,063
	81,500 -	81,549	5,430	\$84,000 -	84,049	\$5,642	86,500 -	86,549	5,855	\$89,000 -	89,049	\$6,067
	81,550 -	81,599	5,434	84,050 -	84,099	5,646	86,550 -	86,599	5,859	89,050 -	89,099	6,071
	81,600 -	81,649	5,438	84,100 -	84,149	5,651	86,600 -	86,649	5,863	89,100 -	89,149	6,076
	81,650 -	81,699	5,442	84,150 -	84,199	5,655	86,650 -	86,699	5,867	89,150 -	89,199	6,080
	81,700 -	81,749	5,447	84,200 -	84,249	5,659	86,700 -	86,749	5,872	89,200 -	89,249	6,084
	81,750 -	81,799	5,451	84,250 -	84,299	5,663	86,750 -	86,799	5,876	89,250 -	89,299	6,088
	81,800 -	81,849	5,455	84,300 -	84,349	5,668	86,800 -	86,849	5,880	89,300 -	89,349	6,093
	81,850 -	81,899	5,459	84,350 -	84,399	5,672	86,850 -	86,899	5,884	89,350 -	89,399	6,097
	81,900 -	81,949	5,464	84,400 -	84,449	5,676	86,900 -	86,949	5,889	89,400 -	89,449	6,101
	81,950 -	81,999	5,468	84,450 -	84,499	5,680	86,950 -	86,999	5,893	89,450 <b>-</b>	89,499	6,105
-	\$82,000 -	82,049	\$5,472	84,500 -	84,549	5,685	\$87,000 -	87,049	\$5,897	89,500 -	89,549	6,110
	82,050 -	82,099	5,472	84,550 -	84,599	5,689	87,050 -	87,099	5,901	89,550 -	89,599	6,114
	82,100 -	82,149	5,481	84,600 -	84,649	5,693	87,100 -	87,149	5,906	89,600 -	89,649	6,118
	82,150 -	82,199	5,485	84,650 -	84,699	5,693	87,150 -	87,149	5,900	89,650 -	89,699	6,112
	82,200 -	82,249	5,489	84,700 -	84,749	5,702	87,200 -	87,249	5,914	89,700 -	89,749	6,127
	82,250 -	82,299	5,469	84,750 -	84,799	5,702	87,250 -	87,299	5,914	89,750 -	89,799	6,131
	82,300 -	82,349	5,493	84,800 -	84,849	5,700	87,300 -	87,349	5,923	89,800 -	89,849	6,135
	82,350 -	82,399	5,502	84,850 -	84,899	5,710	87,350 -	87,349	5,923	89,850 -	89,899	6,139
	82,400 -	82,449	5,502	84,900 -	84,949	5,714	87,400 -	87,449	5,927	89,900 -	89,949	6,144
						5,719	87,450 -	87,449	5,935		89,999	
	82,450 -	82,499	5,510	84,950 -	84,999	3,723	07,400 -	01, <del>4</del> 99	5,955	09,900 -	09,999	6,148

Tax tables for income of \$100,000 or less continued

Taxable income		mount of tax	Taxable income \$92,500 - 94,99		Amount of tax	Taxable income \$95,000 - 97,499		mount of tax	Taxable income \$97,500 - \$10		mount of tax
\$90,000 - 92,499		PC 150			<b>PC 2CE</b>	\$95,000 - 97,49		¢6 577			¢6.700
	90,049	\$6,152	\$92,500 -	92,549	\$6,365		95,049 95,099	\$6,577	\$97,500 <b>-</b>	97,549	\$6,790
	90,099 90,149	6,156 6,161	92,550 - 92,600 -	92,599	6,369 6,373	95,050 - 95,100 -	95,099	6,581 6,586	97,550 <b>-</b> 97,600 <b>-</b>	97,599 97,649	6,794 6,798
				92,649							
	90,199	6,165	92,650 -	92,699	6,377	95,150 -	95,199	6,590	97,650 -	97,699	6,802
	90,249	6,169	92,700 -	92,749	6,382	95,200 -	95,249	6,594	97,700 -	97,749	6,807
	90,299	6,173	92,750 -	92,799	6,386	95,250 -	95,299	6,598	97,750 -	97,799	6,811
	90,349	6,178	92,800 -	92,849	6,390	95,300 -	95,349	6,603	97,800 -	97,849	6,815
	90,399	6,182	92,850 -	92,899	6,394	95,350 -	95,399	6,607	97,850 -	97,899	6,819
	90,449	6,186	92,900 -	92,949	6,399	95,400 -	95,449	6,611	97,900 -	97,949	6,824
	90,499	6,190	92,950 -	92,999	6,403	95,450 -	95,499	6,615	97,950 -	97,999	6,828
	90,549	6,195	\$93,000 -	93,049	\$6,407	95,500 -	95,549	6,620	\$98,000 -	98,049	\$6,832
	90,599	6,199	93,050 -	93,099	6,411	95,550 -	95,599	6,624	98,050 -	98,099	6,836
	90,649	6,203	93,100 -	93,149	6,416	95,600 -	95,649	6,628	98,100 -	98,149	6,841
	90,699	6,207	93,150 -	93,199	6,420	95,650 -	95,699	6,632	98,150 -	98,199	6,845
	90,749	6,212	93,200 -	93,249	6,424	95,700 -	95,749	6,637	98,200 -	98,249	6,849
	90,799	6,216	93,250 -	93,299	6,428	95,750 -	95,799	6,641	98,250 -	98,299	6,853
	90,849	6,220	93,300 -	93,349	6,433	95,800 -	95,849	6,645	98,300 -	98,349	6,858
	90,899	6,224	93,350 -	93,399	6,437	95,850 -	95,899	6,649	98,350 -	98,399	6,862
	90,949	6,229	93,400 -	93,449	6,441	95,900 -	95,949	6,654	98,400 -	98,449	6,866
· · · · · · · · · · · · · · · · · · ·	90,999	6,233	93,450 -	93,499	6,445	95,950 -	95,999	6,658	98,450 -	98,499	6,870
	91,049	\$6,237	93,500 -	93,549	6,450	\$96,000 -	96,049	\$6,662	98,500 -	98,549	6,875
	91,099	6,241	93,550 -	93,599	6,454	96,050 -	96,099	6,666	98,550 -	98,599	6,879
	91,149	6,246	93,600 -	93,649	6,458	96,100 -	96,149	6,671	98,600 -	98,649	6,883
	91,199	6,250	93,650 -	93,699	6,462	96,150 -	96,199	6,675	98,650 -	98,699	6,887
	91,249	6,254	93,700 -	93,749	6,467	96,200 -	96,249	6,679	98,700 -	98,749	6,892
	91,299	6,258	93,750 -	93,799	6,471	96,250 -	96,299	6,683	98,750 -	98,799	6,896
	91,349	6,263	93,800 -	93,849	6,475	96,300 -	96,349	6,688	98,800 -	98,849	6,900
	91,399	6,267	93,850 -	93,899	6,479	96,350 -	96,399	6,692	98,850 -	98,899	6,904
	91,449	6,271	93,900 -	93,949	6,484	96,400 -	96,449	6,696	98,900 -	98,949	6,909
	91,499	6,275	93,950 -	93,999	6,488	96,450 -	96,499	6,700	98,950 -	98,999	6,913
	91,549	6,280	\$94,000 -	94,049	\$6,492	96,500 -	96,549	6,705	\$99,000 -	99,049	\$6,917
	91,599	6,284	94,050 -	94,099	6,496	96,550 -	96,599	6,709	99,050 -	99,099	6,921
	91,649	6,288	94,100 -	94,149	6,501	96,600 -	96,649	6,713	99,100 -	99,149	6,926
	91,699	6,292	94,150 -	94,199	6,505	96,650 -	96,699	6,717	99,150 -	99,199	6,930
	91,749	6,297	94,200 -	94,249	6,509	96,700 -	96,749	6,722	99,200 -	99,249	6,934
	91,799	6,301	94,250 -	94,299	6,513	96,750 -	96,799	6,726	99,250 -	99,299	6,938
	91,849	6,305	94,300 -	94,349	6,518	96,800 -	96,849	6,730	99,300 -	99,349	6,943
	91,899	6,309	94,350 -	94,399	6,522	96,850 -	96,899	6,734	99,350 -	99,399	6,947
	91,949	6,314	94,400 -	94,449	6,526	96,900 -	96,949	6,739	99,400 -	99,449	6,951
	91,999	6,318	94,450 -	94,499	6,530	96,950 -	96,999	6,743	99,450 -	99,499	6,955
	92,049	\$6,322	94,500 -	94,549	6,535	\$97,000 -	97,049	\$6,747	99,500 -	99,549	6,960
	92,099	6,326	94,550 -	94,599	6,539	97,050 -	97,099	6,751	99,550 -	99,599	6,964
	92,149	6,331	94,600 -	94,649	6,543	97,100 -	97,149	6,756	99,600 -	99,649	6,968
	92,199	6,335	94,650 -	94,699	6,547	97,150 -	97,199	6,760	99,650 -	99,699	6,972
	92,249	6,339	94,700 -	94,749	6,552	97,200 -	97,249	6,764	99,700 -	99,749	6,977
	92,299	6,343	94,750 -	94,799	6,556	97,250 -	97,299	6,768	99,750 -	99,799	6,981
	92,349	6,348	94,800 -	94,849	6,560	97,300 -	97,349	6,773	99,800 -	99,849	6,985
	92,399	6,352	94,850 -	94,899	6,564	97,350 -	97,399	6,777	99,850 -	99,899	6,989
	92,449	6,356	94,900 -	94,949	6,569	97,400 -	97,449	6,781	99,900 -	99,949	6,994
92,450 -	92,499	6,360	94,950 -	94,999	6,573	97,450 -	97,499	6,785	99,950 -	99,999	6,998
									\$100,000 -		\$7,000

# Raising Kids is Complicated. Saving for College is Not.

The DC College Savings Plan is a great way to save for a child's education, or even your own. *And*, it's a great way to save on taxes.

- The earnings potential on every penny you contribute is enhanced by federal and District¹ tax-free growth.
- Deduct up to \$4,000 annually in plan contributions from your federal adjusted gross income on your D.C. tax return (up to \$8,000 for married couples filing jointly if both own accounts).² (If you contributed in 2013, don't forget to claim your current deduction.)³
- Earnings won't be subject to federal or D.C. income tax when withdrawn for qualifying higher education expenses: tuition, room and board, and supplies.
- Amounts greater than \$4,000 contributed to accounts in any one tax year may be carried forward, subject to the annual limit, as a deduction in subsequent tax years, up to five years from the contribution date.
- A change of the designated beneficiary is not a taxable event if the new beneficiary is a member of the family of the former beneficiary.
- Once the account has been in existence for two years, the account owner may roll over any part of the account balance to another state-sponsored college savings plan, with no tax consequences.<sup>4</sup>



To enroll or learn more, please visit **www.dccollegesavings.com** or call **800.987.4859**.

<sup>1.</sup> For D.C. taxpayers. <sup>2.</sup> Rollovers are not considered contributions for D.C. tax purposes. <sup>3.</sup> To be eligible for the 2013 tax-year deduction, contributions must have been postmarked by December 31, 2013. <sup>4.</sup> The tax deduction is subject to recapture if, within two years of establishing the account, the account is rolled over into another state's qualified tuition program.

A Program Disclosure Booklet that describes specific terms and conditions will be mailed to you on request. The Government of the District of Columbia does not guarantee investments in the program. Investment involves risk, including possible loss of principal.

For more information on the DC College Savings Plan, please visit **www.dccollegesavings.com**, call **800.987.4859** (800.368.2745 for non-District residents, or 800.541.1524 for Telecommunications Device for the Deaf), or contact your financial advisor. An investor should consider the investment objectives, risks, charges, and expenses of an investment carefully before investing. The District of Columbia College Savings Trust Program Disclosure Booklet contains this and other information. Read it carefully before you invest or send money.

The DC College Savings Plan is underwritten and distributed by Calvert Investment Distributors, Inc., member FINRA/SIPC, a subsidiary of Calvert Investments, Inc. AD10032-201309



Sponsored by **The Government of the District of Columbia**Office of the Chief Financial Officer

Office of Finance and Treasury

© 2013 Government of the District of Columbia



DC College Savings Plan



# Help Clean Up The Anacostia River

Contribute On Your Tax Return Today!

				TO	w
40	)EZ	the efficiency of the second o			
7	- 1	DC Low Income Credit. Use CoJEL. C on page 11, ic see if LIC or Eli'C is greater.  Enter number of exemptions claimed on your Federal return  Enter number of exemptions claimed on your for more than Line 6, make no entry.	8 \$		00
7	a	Enter number of exemptions claimed on your Federal Personal Line 6, make no entry.  Net tax. Subtract Line 7 from Line 6. If Line 7 is equal to or more than Line 6, make no entry.  Net tax. Subtract Line 7 from Line 6. If Line 7 revention and Children at Risk.	9a		00
8		Net tax. Subtract Line 7 from Line 6. If Line Prevention and Children at Risk.	9b 9c 9d	四 题 题	00
9	a	Net tax. Subtract Line 7 from Line 6. If Line 7 is equal to Contribution to Public Fund for Drug Prevention and Children at Risk.  Contribution to Public Fund Polegation Fund.			00
ç	9b	Contribution to P Statehood Delegation Fund.  Contribution to DC Statehood Delegation Fund.			00
1	9c	Contribution to DC Statehood Delegation  Contribution to Anacostia River Cleanup and Protection Fund.			.00
-	9d		10		00
	10	Tax and/or contribution(s). Add Lines 8, 9a, 9b, 9c and 9d.  Tax and/or contribution(s). Add Lines 8, 9a, 9b, 9c and 9d.  Tax and/or contribution(s). Add Lines 8, 9a, 9b, 9c and 9d.	11		00
		Tax and/or contribution(s). Add Lines 8, 94, 95, 56 and 1099 – attach these forms.  Total DC income tax withheld, shown on Forms W-2 and 1099 – attach these forms.  Total DC income tax withheld, shown on Forms with original return if this is an amended return.	12		00
	11				The property of the same
2	12	Tax paid with extension of time to me vour fedoral earned income credit  DC Earned Income Tax C			
7 7: 8 9 9	13	DC Eamed III.O.I.			
40	)				
		abilition is \$1,00.)			0
Da	et II	Contributions (The minimum contribution is \$1.00.)			
Fo		a Lastion Fund		NAME OF TAXABLE PARTY.	0
		1. DC Statehood Delegation Fund.	5		
		Proportion and Children at Risk.			.0
		2. Public Fund for Drug Prevention and	· 154		
	,	3 Anacostia River Cleanup and Protection Fund.	. \$		



doee.dc.gov/bags

Simply fill out Line 9c (D-40EZ) or Schedule U, Part II, Line 3 (D-40) to contribute to a cleaner Anacostia River!

The Anacostia River Clean Up and Protection Fund provides funding for the restoration of the Anacostia River and other waterways in the District of Columbia.

Revenues from disposable bag fees and Anacostia River commemorative license plates also contribute to this fund.



1200 First Street NE, Washington DC 20002

(202) 535-2600

doee.dc.gov



f DOEE.DC





#### **Need assistance?**

File or pay online: www.taxpayerservicecenter.com

#### **Get tax forms**

Download forms at www.taxpayerservicecenter.com

Request forms by mail: 202-442-6546

Pick up forms:

Office of Tax and Revenue 1101 4th St SW 2nd Floor 8:15 am-5:30 pm

One Judiciary Square 441 4th St NW Lobby 7 am-7 pm Reeves Center 2000 14th St NW Lobby 7 am-7 pm

Wilson Building 1350 Pennsylvania Av NW Lobby 7 am–7pm **Municipal Center** 300 Indiana Av NW Lobby 6:30 am-8 pm

MLK Jr Memorial Library 901 G St NW Business Information Center during regular library hours

#### Ask tax questions; get tax forms preparation help free

Contact our Customer Service Administration: 202-727-4TAX (4829)

Visit our Walk-In Center, 1101 4th St SW, 2nd Floor

**Regular hours:** 8:15 am–5:30 pm, Monday–Friday

Are you unable to hear or speak? Call the DC Relay Service, 202-727-3363.

[Spanish] Si necesita ayuda en Español, por favor llame al <u>(202) 727-4829</u> para proporcionarle un intérprete <u>de manera gratuita</u>.

[Vietnamese] Nếu quý vị cần giúp đỡ về tiếng Việt, xin gọi (202) 727-4829 để chúng tôi thu xếp có thông dịch viên đến giúp quý vị miễn phí.

[French] Si vous avez besoin d'aide en Français appelez-le (202) 727-4829 et l'assistance d'un interprète vous sera fournie gratuitement.

[Amharic] በአጣርኛ አርዳታ ከፊለጉ በ <u>(202) 727-4829</u> ይደውሉ። የ<u>ነፃ</u> አስተርጓጣ ይመደብልዎታል።

[Korean] 한국어로 언어 지원이 필요하신 경우 <u>(202) 727-4829</u> 로 연락을 주시면 <u>무료로</u> 통역이 제공됩니다.

[Chinese] 如果您需要用(中文)接受幫助,請電治 (202) 727-4829 將**免費**向您提供口譯員服務。