2018 District of Columbia (DC) Individual Income Tax **Forms and Instructions**

D-40EZ Single and Joint Filers with No Dependents D-40 All other Individual Income Tax Filers







- You may use MyTax.DC.gov to file and pay online for Forms D-40ES (estimated tax) and FR-127 (extension of time to file).
- · Payments can be made by ACH debit, credit/debit card, check or money order (US dollars).
- Direct deposit, U.S. Bank ReliaCard™ or paper check refund options are available.

INSIDE

Contents

Chief Financial Officer's Letter 3

What's New 5

General Instructions for the D-40EZ and D-40

Who must file a DC income tax return? 7

Which form should you file? 7

When are your taxes due? 7

Filing your return 8

DCfreefile (fillable forms) 8

DCfreefile 8

Payment options 8

Penalties and interest 9

Direct deposit of refund 17

Refund status inquiry 18

Instructions for the D-40EZ 22, 24

Instructions for the D-40 25-31

Forms

D-40EZ form **21, 23**

D-40 form and schedules 33-63

D-40WH, Withholding Tax Schedule

Schedule S, Supplemental Information and Dependents

Schedule H, Homeowner and Renter Property Tax Credit

Schedule U, Additional Miscellaneous Credits and Contributions

Schedule I, Additions to and Subtractions from Federal Adjusted

Gross Income

Schedule N, DC Non-Custodial Parent EITC Claim

Schedule ELC, Early Learning Tax Credit

DC-8379, Injured Spouse Allocation

D-2210, Underpayment of Estimated Income Tax by Individuals

D-40P, Payment Voucher (All filers)

FR-127, Extension of Time to File a DC Income Tax Return (All filers)

Tax tables and ads

Tax tables for taxable income of \$100,000 or less 65-74

DC College Savings Plan 75

Need assistance? Back Cover

GOVERNMENT OF THE DISTRICT OF COLUMBIA

OFFICE OF THE CHIEF FINANCIAL OFFICER



Message from CFO Jeffrey DeWitt

Dear Taxpayer:

The Office of Tax and Revenue (OTR) is committed to making it easier for you to file your District tax return, receive your refund or pay amounts owed, and get the help and information you need.

I encourage you to join the more than 308,000 taxpayers who filed their tax returns electronically last year. E-filing is faster, minimizes errors, provides an electronic filing acknowledgement, and allows you to track the status of your refund.

The OTR offers two convenient and easy options for you to file your Individual Income tax return:

- 1. **Free File**: A service that allows you to choose from a number of free tax preparation software options.
- 2. **Fillable Form**: An online version of the D-40/D-40EZ form and schedules that allows you to fill in your tax information, e-sign, and e-file your tax return.

New Tax Law Changes:

This year, a number of tax law changes have been enacted. Here are some of the key changes:

- Tax Cut and Jobs Act (TCJA) For Tax Year 2018, the federal government made many tax changes that may affect your federal adjusted gross income and federal deductions. As a result, your District adjusted gross income and District deductions may also be affected. You should consult with a tax professional for questions about your specific tax return.
- Standard Deduction Beginning with 2018, the District follows federal law for purposes of the District standard deduction. The District standard deduction is now comprised of both a basic standard deduction and, for certain taxpayers, an additional standard deduction. For 2018, the basic standard deduction amounts are:
 - \$12,000 for single filers and married/registered domestic partners filing separately (on separate returns);
 - o \$18,000 for head of household filers;
 - o \$24,000 for married/registered domestic partners filing jointly and a qualifying widow(er) with dependent children; and

o A formula for dependent filers (see worksheet).

For 2018, the additional standard deduction is \$1,300 for age 65+ or blind (taxpayer and/or spouse/registered domestic partner).

• Personal Exemption Suspended:

o For 2018, you cannot claim a personal exemption deduction for yourself, your spouse, or your dependents.

• **Oualified Business Income Deduction:**

Beginning in 2018, the federal government will allow a deduction of up to 20
percent of qualified business income. The District will not allow this deduction on
the District income tax return.

• State and Local Real Property Tax Deduction:

O Beginning in 2018, the federal deduction for state and local income, sales, and property taxes is limited to a combined, total deduction of \$10,000 (\$5,000 if married filing separately). The District has no such limit and you may continue to deduct the full amount of real property taxes paid, even if these taxes exceed the federal limit

• Early Learning Tax Credit:

o For 2018 only, taxpayers may be eligible for a new refundable credit of up to \$1,000 per dependent eligible child for qualified childcare expenses.

Low Income Tax Credit:

o Beginning in 2018, the low-income tax credit has been eliminated.

Our goal is to make tax filing less taxing. Should you need assistance, I encourage you to contact OTR at (202) 727-4TAX (4829) or visit 1101 4th Street, SW, Suite W270, Washington, DC 20024.

New for 2018 Income Tax Returns

Filing Deadline

For Tax Year 2018 the filing deadline will be April 15, 2019.

- D-40 and D-40EZ forms have been revised with new lines.
- Tax Cut and Jobs Act (TCJA). For Tax Year 2018.
 - o Personal exemptions, including the phase out of personal exemptions are eliminated;
 - o Low income credit is eliminated;
 - o The standard deductions are increasing based on the federal law; beginning January 1, 2018, from:
 - > \$5,650 to \$12,000 for single and married/registered domestic partner filers filing separately;
 - > \$7,800 to \$18,000 for head of household filers;
 - \$10,275 to \$24,000 for married/registered partners filing jointly and qualifying widow(er) with dependent child(ren) filers;
 - > A worksheet has been developed for dependent filers.
 - o If born before January 2, 1954, or blind, an additional standard deduction of \$1,300 (\$1,600 if single or head of household) is allowed use Schedule S, Calculation G-1. When married filing separately, you may take an additional standard deduction for your spouse/registered domestic partner **only** if your spouse/registered domestic partner had no gross income, is not filing a return, and cannot be claimed as a dependent by another taxpayer.
 - o State and Local Taxes (SALT). DC does not allow a deduction for state and local income taxes. You can deduct your entire state and local real estate taxes. Refer to Calculation D if a part-year resident, or Calculation F if a full-year resident.

New Schedules/Forms

Schedule S, Calculation G-1 - Computation of Standard Deduction.

Schedule ELC - Early Learning Tax Credit.

Form DC-8379 - Injured Spouse Allocation (if claiming injured spouse protection).

- An oval has been added to the D-40 form (Line 39) if claiming **Injured Spouse Protection.** When claiming this protection, you must attach Form DC-8379 which can be found in this booklet. **Do not use the D-40EZ form**.
- If your filing status is married filing separately, and you are any age, then you must file a return if your gross income was at least \$5.00
- Schedule H Homeowner and Renter Property Tax Credit
 - o The maximum property tax credit remains at \$1,025
 - o Schedule H federal Adjusted Gross Income (AGI) eligibility threshold for under age 70 increases from \$50,500 to \$51,000
 - o Schedule H federal AGI eligibility threshold for age 70 and older increases from \$61,900 to \$62,600
- The Food Commodity Donation credit is eliminated.
- The Public Fund for Drug Prevention and Children At-Risk contribution has been renamed to "Taxpayer Support for Afterschool Programs for At-Risk Students."

Reminders

• DC Earned Income Tax Credit for Childless Workers

The formula for determining the DC Earned Income Tax Credit for childless workers has changed. A DC Earned Income Tax Credit Worksheet for Filers Without A Qualifying Child is included in the Individual Income Tax Forms and Instructions Booklet.

• Receiving your refund via the U.S. Bank ReliaCard Pre-Acquisition Disclosures

The Consumer Financial Protection Board (CFPB) has published its final Prepaid Account Rule, creating detailed consumer protections for prepaid accounts. For tax year 2018, if you elect to receive a refund using the U.S. Bank ReliaCard™ or use a pre-paid card to make payments, you are required to review and acknowledge the Pre-Acquisition Disclosures (Short and Long Forms) prior to selecting the ReliaCard option as method for receiving a refund or using a pre-paid card when making a payment. Copies of the U.S. Bank ReliaCard Pre-Acquisition Disclosure and the U.S. Bank ReliaCard Fee Schedule can be found on pages 19 and 20.

D-40WH, Withholding Tax Schedule

Unless you are filing electronically, copy the information from your Forms W-2 or 1099s for DC income taxes withheld into the spaces provided. Attach the Forms W-2 or 1099s that show DC tax withheld to Forms D-40 or D-40EZ and submit the D-40WH with your return.

General Instructions for D-40EZ/D-40

Who must file a DC Income tax return?

You must file a 2018 DC Individual Income tax return if:

- You were a District of Columbia (DC) resident in 2018 and were required to file a federal income tax return. (A resident is an individual whose permanent legal residence is within the District during the taxable year);
- You maintained a place of residence in DC for a total of 183 days or more during 2018 even if your permanent residence was outside DC (see instructions for part-year residents, page 27);
- You were a member of the United States (US) armed forces and DC was your legal residence for tax purposes for all or part of 2018.
- If you want to receive a refund of DC taxes withheld during the year, or if you qualify for and want to receive the following refundable credits:
 - o The DC Earned Income Credit;
 - o Schedule N, Non-Custodial Parent Earned Income Credit;
 - o Schedule H, Homeowner and Renter Property Tax Credit; or
 - o Schedule ELC, Early Learning Tax Credit.

Note: If you are the spouse/registered domestic partner of someone not required to file, such as a non-resident Congressional appointee, and you meet any of the above requirements, you yourself must file.

You do not need to file a 2018 DC Individual Income tax return if:

- You were not required to file a 2018 federal income tax return;
- You were not considered a resident of DC during 2018;
- You were an elected member of the US government who was not domiciled in DC;
- You were an employee on the personal staff of an elected member of the US Congress and you and the elected member were bona fide residents of the same state;
- You were a member of the US Executive Branch appointed by the President, subject to US Senate confirmation, whose tenure of office is at the pleasure of the President and you were not domiciled in DC during any part of 2018; or
- You were a justice of the US Supreme Court and were not domiciled in DC during any part of 2018.

Which form should you file?

D-40EZ Income Tax Return for Single and Joint Filers with No Dependents

You may use this simpler form if you meet <u>all</u> of the following:

- Your filing status is single, married/registered domestic partners filing jointly, or a dependent claimed by someone else. (Domestic partners are registered with the Vital Records Division of the DC Department of Health);
- You were a DC resident from January 1 through December 31, 2018;
- Your taxable income is \$100,000 or less and consists only of wages, salaries and tips; taxable scholarships or fellowship grants; unemployment compensation; and/or interest and dividends (\$1500 maximum);
- You did not make estimated income tax payments;
- You do not claim dependents;
- You do not claim the additional standard deduction for being age 65 or older or legally blind;
- You have no federal adjustments to income;
- You do not itemize deductions;
- You do not claim any of the credits or deductions on DC Schedules S, H, U, I, N or ELC;
- You do not claim a deduction for a payment to the DC college savings plan;
- You do not claim "Injured Spouse Protection";
- You do not file on behalf of a deceased taxpayer;

- · If claiming EITC without children; and
- You are not claiming the DC EITC with children or as a noncustodial parent.

D-40 Individual Tax Return

Use this form if you cannot use the D-40EZ.

D-40WH Withholding Tax Schedule

Unless you are filing electronically, use this form to report DC taxes withheld. Copy the information from your Forms W-2 and 1099 for DC income taxes withheld into the spaces provided. Attach the Forms W-2 and 1099 to your D-40 or D-40EZ return and submit the D-40WH with your return.

Unless you are filing electronically, you must file the D-40WH in order to receive credit for DC taxes withheld.

D-40B Nonresident Request for Refund

If you were not a DC resident and you had DC taxes withheld, file Form D-40B, Nonresident Request for Refund.

D-41 Fiduciary Income Tax Return

Use the D-41 if you are the fiduciary of a DC estate or trust and the gross income for the trust is \$100 or more for the year.

FR-329 Consumer Use Tax on Purchases and Rentals

You should file this form if during the tax year you paid a total of more than \$400 for merchandise, services, or rentals on which you did not pay sales tax. Typically you do not pay sales tax on (a) merchandise you ordered through catalogs; (b) merchandise shipped to DC that you bought or rented outside of DC; and (c) merchandise taxed in DC but not in the state where purchased.

When are your taxes due?

April 15, 2019 is the deadline for filing your return and paying any taxes due. If the due date falls on a Saturday, Sunday, or legal holiday, the return is timely if filed on the next business day.

FR-127 Extension of Time to File a DC Income Tax Return

An extension of time to file of six months may be granted if a valid extension of time to file is requested. In order to be valid, an FR-127 Extension of Time to File form is due by April 15, 2019. If the due date falls on a Saturday, Sunday, or legal holiday, the request for extension of time is timely if filed on the next business day. The submission of the extension of time to file is subject to the following considerations:

- 1. If you expect to have a balance due when you file your D-40, you must pay with your timely filed extension. Penalty and interest charges are imposed on any tax found owing and not paid on time with the extension request.
- If you do not expect to have a balance due when you file your D-40, you would not be required to file a Form FR-127, if you have:
 - a. Reasonably estimated your D-40 tax liability and paid the estimated amount of DC income taxes through withholding or estimated tax payment; and
 - b. Filed a request to extend the time to file your federal individual income tax return with the IRS. The timely filed federal extension to file form will satisfy the requirement for filing a Form FR-127 with DC.
- 3. If you do not expect to have a balance due and you have not filed an extension of time to file for your federal individual income tax return and wish to request an extension for your DC income tax return, you should submit a Form FR-127.

Additional extensions.

In addition to the 6-month extension, you may receive an additional 6-month extension if you are living or traveling outside the U.S. You must file for the first 6-month extension by the April 15, 2019 deadline before applying for the additional extension of time to file. The Office of Tax and Revenue (OTR) will grant members of the US Armed Forces who are serving in designated Combat Zones an extension of up to an additional 6 months to file their District income taxes, as well as pay any amounts that are due. During this period of extension, assessment and collection deadlines are extended and no penalty and interest will be charged. The extension also applies to spouses, whether they file joint or separate returns.

Filing your return

This booklet has all the forms and instructions you will need. You are responsible for filing and paying taxes on time whether or not you receive the printed forms.

Substitute forms

You may file your DC tax return using a computer-prepared or computer-generated substitute form, provided the form is approved in advance by the Office of Tax and Revenue (OTR). The fact that a software package is available for retail purchase does not mean that the substitute form has been approved for use. Call or check with the software developer to determine if their form is a DC OTR approved form.

By mail

- If mailing a return with a payment, send it to:
 Office of Tax and Revenue
 PO Box 96169
 Washington, DC 20090-6169
- If mailing a refund request return or a 'no money due' return, send it to: Office of Tax and Revenue PO Box 96145 Washington, DC 20090-6145

There are two adhesive mailing labels on the back flap of your return envelope. If you are sending a <u>payment</u> with your return, use the PO Box 96169 mailing label on your return envelope.

If you are filing a <u>no money due</u> or a <u>refund request</u> return, use the PO Box 96145 mail label on your return envelope.

Do not include more than one return per envelope.

By DC electronic filing (e-File)

e-File offers most DC individual income taxpayers a full federal/ state electronic filing program. There are three ways in which taxpayers can file their federal and District returns together electronically:

- Through an authorized software provider listed on the Internal Revenue Service (IRS) website or the OTR website;
- Through a tax practitioner who is an authorized e-File provider; or
- Through a commercial online filing service. This allows taxpayers to transmit their DC and federal returns from their PC for a fee.



The DCfreefile fillable forms e-File program provides an online version of the D-40/D-40EZ and related schedules. The DCfreefile fillable forms program allows the taxpayer to complete the return online by entering the DC state tax information as if the taxpayer were filling out a paper return. The DCfreefile fillable forms option is available only to DC residents, but there are no income or age restrictions. Once the return is completed, it can be e-Filed at no charge or printed for mailing. The DCfreefile fillable forms program also performs basic calculations. If you usually file on paper forms, the DCfreefile fillable forms e-File program may be a good choice for you.



DCfreefile is a free federal and state income tax preparation and electronic filing program for eligible taxpayers, based on the IRS Free File Alliance program. Eligible taxpayers may prepare and e-File their federal and state income tax returns for free using commercial online software provided by specific Free File vendors. Each participating vendor sets its own eligibility requirements and not all taxpayers will qualify for all companies. Please select a product from the DC Free File page to assure yourself the opportunity to e-File both your federal and District returns.

DCfreefile fillable forms and DCfreefile will be available at the same time as the IRS.

If you use one of the e-File options to file your DC return, you also have three options to receive your refund:

- 1. Direct Deposit;
- 2. U.S. Bank ReliaCard™; or
- 3. Paper Check.

Be sure to make a selection on the return for the refund option that you want. If you do not select an option, you will receive a paper check. Please review the information about the refund card at the front of the book. Instructions for direct deposit can be found on page 17.

Electronic Filing Instructions

The instructions in this booklet are specifically for filers of paper returns. When you file electronically, note that the instructions may differ. Follow the "on screen" instructions. If you need further explanations, review the instructions in this booklet.

Payment Options

ACH Debit

ACH debit is used for taxpayers who have signed up for MyTax.DC.gov. There is no fee. Bank account information is stored within their online account. MyTax.DC.gov can store multiple bank accounts across mutiple tax types. Taxpayers give the right to debit the money from their bank account. Ensure you allow 1-3 business days if entering change of banking information.

Credit/Debit Card

The taxpayer may pay the amount owed using Visa®, MasterCard®, Discover® or American Express®. You will be charged a fee that is paid directly to the District's credit card service provider. Payment is effective on the day it is charged. Visit MyTax.DC.gov for more information.

Check or money order (US dollars)

Include a check or money order (US dollars), payable to the DC Treasurer, with your completed return. Write your Taxpayer Identification Number (TIN), daytime telephone number, tax year "2018" and the

type of form filed ("D-40" or "D-40EZ") on your payment. Attach your payment to the Form D-40P voucher provided in this booklet. Do not attach either to your return.

Form D-40P, Payment Voucher

Use this form when sending a check or money order. Do not staple the voucher to the D-40 or D-40EZ. If you pay at the same time you file your return, include the D-40P with your D-40 or D-40EZ in the return envelope provided. Use the PO Box 96169 mail label from the back flap of the return envelope.

Direct Debit

Electronic filers have the ability to pay their tax due or estimated payment by direct debit. Enter your banking information, including the routing and account numbers, checking or savings account and the date of withdrawal. The date of withdrawal cannot be greater than thirty (30) days from the due date of the return.

Visit the website <u>MyTax.DC.gov</u> for Credit/Debit Card Payment Information.

Note: International ACH Transaction (IAT). Your payment cannot be drawn on a foreign account. You must pay by money order (US dollars) or credit card instead.

Dishonored Payments

Make sure your check or electronic payment will clear. You will be charged a \$65 fee if your check or electronic payment is not honored by your financial institution and returned to OTR.

Penalties and Interest

OTR will charge -

- A penalty of 5% per month if you fail to file a return or pay any tax due on time. It is computed on the unpaid tax for each month, or fraction of a month, that the return is not filed or the tax is not paid. It may not exceed an additional amount equal to 25% of the tax due;
- A 20% penalty on the portion of an underpayment of taxes if attributable to negligence. Negligence is a failure to make a reasonable attempt to comply with the law or to exercise ordinary and reasonable care in preparing tax returns without the intent to defraud. One indication of negligence is failure to keep adequate books and records;
- Interest of 10% per year, compounded daily, on a late payment;
- A one-time fee to cover internal collection efforts on any unpaid balance. The collection fee assessed is 10% of the tax balance due after 90 days. Payments received by OTR on accounts subject to the collection fee are first applied to the collection fee, then to the penalty, interest and tax owed;
- A civil fraud penalty of 75% of the underpayment which is attributable to fraud (see DC Code §47-4212).

For Estimated Tax Underpayment Interest, Form D-2210, use D-40 Line 35. The form can also be located at MyTax.DC.gov. File the Form D-2210 with your return.

Criminal Penalties

You will be penalized under the criminal provisions of the DC Code, Title 47, if you are required to file a return or report, or to perform any act, and you:

 Fail to file the return or report timely. If convicted, you will be fined not more than \$1,000 or imprisoned for not more than 180

- days, or both, for each failure or neglect;
- Willfully fail to file the return or report timely. If convicted, you will be fined not more than \$1,000 or imprisoned for not more than 180 days, or both;
- Willfully attempt to evade or defeat a tax; willfully fail to collect, account for, or pay a tax; or willfully make fraudulent and false statements or fail to provide information. See DC Official Code §47-4101 through 4107.

These penalties are in addition to penalties under DC Code §22-2405 for false statements (and any other applicable penalties).

Enforcement Actions

OTR may use lien, levy, seizure, collection agencies, and liability offset if the taxpayer fails to pay the District within 20 days after receiving a Notice of Tax Due and a demand for payment. Visit MyTax.DC.gov.

Special filing circumstances

Amended return

File an amended DC return if your DC tax liability for a prior open tax year (usually 3 years from date of filing) has changed on the D-40 or D-40EZ return for the tax year you are amending. To file an amended return for the current year, complete another 2018 DC Individual Income Tax Return and fill in the "amended return" oval on the form. Attach a list with explanations of the changes covered by your amended return.

If you are filing an amended return for a prior year, attach a copy of the original and any amended returns filed for that tax year. You can download forms from MyTax.DC.gov or call 202-727-4829 to request forms by mail.

If the IRS adjusts your individual federal tax return, you must file an amended DC return within 90 days of receiving notice of the federal adjustment. Attach a copy of the adjusted federal return and/or determination letter.

Joint Returns After Separate Returns

You can change your filing status from a separate return to a joint return by filing an amended return. You generally can change a joint return anytime within three (3) years from the due date of the separate return or returns. This does not include any extensions. A separate return includes a return filed by you or your spouse/registered domestic partner claiming married filing separately, registered domestic partners filing separately, single, or head of household filing status.

Separate Returns After Joint Return

Once you file a joint return, you cannot choose to file separate returns for that year after the due date of the return. **Exception**. A personal representative for a decedent can change from a joint return elected by the surviving spouse to a separate return for the decedent. The personal representative has one (1) year from the due date of the return (including extensions) to make this change.

Getting Started

To complete the paper Forms D-40 or D-40EZ, in general you will need:

- A copy of your completed 2018 federal return, as applicable (Form 1040, 1040NR, or 1040NR-EZ) and any additional forms or worksheets related to the return. You can copy many entries directly from federal forms 1040, 1040NR or 1040NR-EZ. Please be careful since the line numbers may differ from the District Forms D-40 or D-40EZ line numbers;
- A copy of your completed state returns if you filed an income tax return with another state;
- Your W-2 and applicable 1099 forms with DC withholding tax or taxable income;
- A pen with black ink;
- A calculator.

Not all items will apply. Fill in only those that do. If an amount is zero, make no entry, leave the line blank.

Do not enter cents. Round to the nearest dollar. Examples: \$10,500.50 rounds to \$10,501 \$10,500.49 rounds to \$10,500

Taxpayer Identification Number(s) (TIN)


You must have a TIN, whether it is a Federal Employer Identification Number (FEIN), Social Security Number (SSN), Individual Taxpayer Identification Number (ITIN) or Preparer Tax Identification Number (PTIN).

- An FEIN is a valid number issued by the IRS. To apply for an FEIN, get Form SS-4, Application for Employer Identification Number, or get this form online at www.irs.gov/businesses and click on Employer Identification Number (EIN) under Starting a Business. You may also get this form by calling 1-800-TAX-FORM (1-800-829-3676);
- An SSN is a valid number issued by the Social Security Administration (SSA) of the United States Government. To apply for an SSN, get Form SS-5, Application for a Social Security Card, from your local SSA office or online at www.ssa.gov.you.numay.also.get this form by calling 1-800-772-1213;
- An ITIN, Individual Taxpayer Identification Number is a valid number issued by the Internal Revenue Service (IRS). The IRS issues ITINs to individuals who are required to have a U.S. taxpayer identification number but who do not have, and are not eligible to obtain, a SSN from the SSA. ITINs do not serve any purpose other than federal tax reporting.
- A PTIN, Preparer Tax Identification Number is an identification number issued by the IRS that all paid tax preparers must use on tax returns or claims for refund.

You must wait until you receive either number before you file a DC return. Your return may be rejected if your TIN is missing, incorrect or invalid. You could be subject to a balance due or disallowance of credits if your dependent's or other qualifying person's TINs are missing, incorrect or invalid.

Filling out the form

To aid us in processing your return please follow these rules.



Personal information

Complete the personal information as instructed using CAPITAL letters and black ink. Use one block per letter, including using a space between address fields. Please write clearly, as this can delay processing your return.

Wages, tips and salaries

Enter the amount from your federal 1040, 1040NR, or 1040NR-EZ, <u>plus</u> any unemployment compensation received on Line 1 of the D-40EZ or Line a, Income Information on the D-40.

DC income tax withheld

Add the DC income tax withheld as shown on your 2018 federal Forms W-2 and applicable Forms 1099. Attach all copies of your Forms W-2 and 1099 that show DC tax withheld to Forms D-40 or D-40EZ and submit Form D-40WH with Forms D-40 or D-40EZ. You must file the D-40WH in order to receive credit for DC taxes withheld.

Filing Status

More than one filing status may apply to you. Use the one that will give you the lowest tax. Please ensure the oval to the left of the filing status is filled in.

Generally, you will use the same filing status on your DC return as that used on your federal return. However, if you used married filing jointly on your federal return, it may be better for you to file your DC return using either married/registered domestic partners filing separately or married/registered domestic partners filing separately on the same return. If both have income, figure the tax both ways.

Single (D-40 and D-40EZ)

You were unmarried, divorced or legally separated as of December 31, 2018, or were widowed prior to January 1, 2018, and did not remarry before January 1, 2019.

Filing Jointly (D-40 and D-40EZ)

You were married or have a registered domestic partner and both spouses/registered domestic partners were DC residents as of December 31, 2018, or your spouse/registered domestic partner died

in 2018 and you did not remarry/register in 2018. If legally separated, do not file jointly. If your spouse died during the year, you are considered married for the whole year for filing status purposes. If you did not remarry before the end of the tax year, you can file a joint return for yourself and your deceased spouse.

If claiming injured spouse protection, complete Form DC-8379 and attach it to your D-40 return.

If you are filing a joint return or filing separately on the same return, enter the name and TIN shown first on your previous year return, then enter the name and TIN shown second on your previous year return.

Registered domestic partners (D-40 and D-40EZ)

To be considered as a registered domestic partner for DC tax purposes, the parties must be registered with the Vital Records Division of the DC Department of Health. If you have registered your relationship you may either file a joint return (D-40 or D-40EZ) or file separately on the same return (D-40). You may also file separately using the single filing status.

Domestic partners or other similar relationship registered in other jurisdictions. If you have registered your relationship in another jurisdiction, you may file a joint return, or file separately on the same return, or file a separate return using the single status.

If you are visiting the DC OTR for assistance in preparing your DC Individual Income Tax Return, registered domestic partners must first prepare a "not to be filed" (mock) joint federal return.

- If filing jointly is chosen, enter the total federal adjusted gross income of both registered domestic partners on Line 1 of the Form D-40EZ or Line 3 of the Form D-40.
- If you are married or registered domestic partners, you may file either a joint return or file separately on the same return. If filing jointly is chosen, enter the total federal adjusted gross income of both spouses/partners on Line 3, Form D-40.
- If filing separately on the same return is chosen, follow the instructions under Married or Registered Domestic Partners filing separately on the same return.

Married or registered domestic partner filing separately (D-40)

If you are married or have a registered domestic partner and both spouses/partners had income, you can use this filing status. Include your spouse/registered domestic partner's name and Taxpayer Identification Number (TIN) in the <u>Personal Information</u> section.

You will each report only your own income, deductions, and credits. You will each report one-half of the income from any securities, bank accounts, real estate, etc., that are registered or titled in both names.

You are not allowed to claim credit for child and dependent care or DC Earned Income Tax Credit (EITC) if married filing separately or registered domestic partner filing separately.

Registered domestic partners who choose to file as married and married individuals must use this filing status if:

- You and/or your spouse/registered domestic partner were partyear residents of DC during different periods of 2018;
- You were a DC resident and your spouse/registered domestic partner was one of the following:
 - A member of the US armed forces and not considered a DC resident, but you are required to report income in DC;

- A member of the US Congress or an employee on the personal staff of a member of Congress who is considered a resident of the member's state of residency;
- An officer of the US Executive Branch whose primary residence was not in DC, who is appointed by the President, confirmed by the US Senate and serves at the pleasure of the President; or
- A justice of the US Supreme Court whose primary residence was not in DC.

Dependent claimed by someone else

If you are claimed as a dependent on someone else's return, fill in the 'dependent claimed' oval on the D-40 or D-40EZ return.

Married or registered domestic partner filing separately on the same return (D-40)

If you claim either status, you and your spouse/registered domestic partner must combine your separate amounts using Calculation J on Schedule S so that you will either receive one refund or make one tax payment. You may also claim a credit for child and dependent care expenses. Using this filing status may reduce the amount of tax you owe by allowing each spouse/registered domestic partner to take advantage of lower tax brackets.

Before completing Calculation J, and the Form D-40, you will need to figure the following for you and your spouse/registered domestic partner:

- Each person's federal adjusted gross income;
- · Each person's additions to federal income;
- Each person's subtractions from federal income; and
- · Each person's deductions.

NOTE: If you and your spouse/registered domestic partner were partyear residents of DC during different periods of 2018, you cannot file separately on the same return. You must file separate returns.

Injured Spouse Protection

If either spouse/registered domestic partner has an outstanding liability for prior DC taxes, DC unemployment compensation debt, or child support, the non-liable party may request that his/her portion of the refund, if any, not be offset to satisfy the other spouse's/registered domestic partner's debt by requesting "injured spouse" protection. To claim injured spouse protection, fill in the oval on the D-40 form, attach Form DC-8379 (Injured Spouse Allocation) to your return and mail to:

Office of Tax and Revenue PO Box 96145 Washington, DC 20090-6145

Head of Household (D-40)

You may claim this status if you were unmarried or legally separated as of December 31, 2018, and paid over half of the costs of maintaining a home for a qualifying person, such as a child or parent. Certain individuals who lived apart from the spouse/domestic partner for the last six (6) months of 2018 may also be able to use this filing status. Use the appropriate section of Schedule S to enter the full name, TIN, relationship and Date of Birth (DOB) of the qualifying person whether that person is a dependent or the non-qualifying dependent. Failure to provide a Schedule S can delay processing. All the information must be complete, i.e., name, TIN, relationship and DOB.

Qualifying Widow(er) with Dependent Child

If your spouse/registered domestic partner died in 2018, you can use married filing jointly as your filing status for 2018 if you other-

wise qualify to use this status. The year of death is the last year for which you can file jointly with your deceased spouse. You may be eligible to use qualifying widow(er) with dependent child as your filing status for 2 years following the year your spouse/registered domestic partner died. For example, if your spouse/registered domestic partner died in 2016, and you have not remarried, you may be able to use this filling status for 2018.

This filing status entitles you to use joint return tax rates and the highest standard deduction amount (if you do not itemize deductions) but it does not entitle you to file a joint return.

Eligibility rules. You are eligible to file your 2018 return as a qualifying widow(er) with dependent child if you meet all of the following tests:

- You were entitled to file a joint return with your spouse/registered domestic partner for the year your spouse/registered domestic partner died. It does not matter whether you actually filed a joint return.
- Your spouse/registered domestic partner died in 2016 or 2017 and you did not remarry by the end of 2018.
- You have a child or stepchild for whom you can claim as a dependent. This does not include a foster child.
- Your child lived in your home all year, except for temporary absences. There are exceptions for a child who was born or died during the year and for a kidnapped child.
- You paid more than half the cost of keeping up your home for the year.

Standard Deduction (D-40 and D-40EZ)

You are not entitled to the standard deduction if you itemize on your federal return. You are entitled to the itemized deductions excluding the state and local taxes and subject to the DC 5 percent limitation.

District Code §47-1803.03 (c) states "Every individual who claims the standard deduction on his or her federal income tax return shall claim the applicable standard deduction specified in District Code §47-1801.04 (44). Every individual who itemizes the deductions on his or her federal income tax return shall itemize the deductions permissible under this chapter. If a husband and wife or registered domestic partners file separate returns, the applicable standard deduction shall not be allowed to either spouse or registered domestic partner if the net income of one of the spouses/registered domestic partners is determined by itemizing deductions." Each spouse/registered domestic partner can claim only his/her own itemized deduction.

Single individuals, and married/registered domestic partners filing separately are allowed a standard deduction amount of \$12,000. Head of household filers are allowed a standard deduction of \$18,000. Married/registered domestic partners filing jointly, qualifying widow(ers) with dependent children, and married/ registered domestic partners filing separately on the same return are allowed a standard deduction of \$24,000.

An additional standard deduction amount of \$1,300 (\$1,600 if single or head of household) is allowed if you were born before January 2, 1954, or blind.

Dependent filers are allowed a standard deduction in an amount based on a formula. Dependent filers should use the worksheet on page 13 to calculate their standard deduction only if someone can claim you, or your spouse/registered domestic partner if filing jointly, as a dependent.

DC Earned Income Tax Credit (EITC)

You cannot claim the DC EITC if:

- Your filing status is Married or Registered Domestic Partner filing separately (other than filing separately on same return); or
- Your filing status is Dependent claimed by someone else.

Taxpayers with a Qualifying Child

Taxpayers with a qualifying child who are eligible for and who claim the federal EITC may also claim a DC EITC of 40% of the federal credit. Please enter the number of EITC qualifying child(ren), on Line 23a of the D-40.

DC Law also allows the same 40% of federal EITC to those who are not allowed to claim the EITC at the federal level but who meet other DC requirements, such as a non-custodial parent who is a District resident between the ages of 18 and 30, and paying child support under a court order for a minor child. The taxpayer must have paid the child support of at least the amount due for the year through a government sponsored support collection unit and the order must have been in effect for at least one-half of the year. You must file a D-40 form to use this exception. Complete Schedule N, DC Non-Custodial Parent EITC Claim, and attach to the D-40. Also enter the amount to be claimed on the Schedule U, Part 1B, Line 1.

Qualifying Child for EITC Purposes

A qualifying child as defined by the IRS for the EITC is a child who is your son, daughter, stepchild, foster child, brother, sister, stepbrother, stepsister, or a descendant of any of them (for example, your grandchild, niece or nephew) and was:

- At the end of the filing year, younger than you (or your spouse, if you file a joint return) and younger than 19
- At the end of the filing year, younger than you (or your spouse, if you file a joint return), younger than 24 and a full-time student
- At the end of the filing year, any age and permanently and totally disabled.

In addition, they must have lived with you in the US for more than half of 2018, unless you are claiming the EITC as a non-custodial parent (see D-40 instructions for Schedule N).

If your child was married at the end of the year, the child is not a qualifying child <u>unless</u> you can claim the child as a dependent or you have been given the right to claim the child as a dependent in an agreement signed by the child's custodial parent releasing the dependency exemption.

Taxpayers without a Qualifying Child

Taxpayers without a qualifying child must use the DC Earned Income Tax Credit (EITC) Worksheet For Filers Without a Qualifying Child on page 14 to determine the DC EITC. You may need information from the federal instruction booklet concerning the Earned Income Credit to determine your eligibility for the DC Earned Income Tax Credit. If you do not have a qualifying child for the EITC and did not qualify for the federal credit due to your income, you may still qualify for the DC EITC.

Standard Deduction Workshee	t for Dependent Filers						
Use this worksheet only if someone can claim you, claim you as a dependent, see IRS Pub. 501.	or your spouse/registered domestic partner if fili	ng jointly, as a dependent. To find out if someone can					
1. Check if You were born before Jan	uary 2, 1954						
You are blind							
Spouse/registered domestic partner was born before January 2, 1954							
Spouse/registered domest	ic partner is blind Total number	r of boxes checked1.					
2. Is your earned income* more than \$700?							
Yes. Add \$350 to your earned income	me.						
No. Enter \$1,050	Enter the total	2					
3. Enter the amount shown below for your fi Single or married/registered domest Married/registered domestic partner Head of household - \$18,000	ling status. tic partner filing separately - \$12,000 rs filing jointly or filing separately on the sa	me return - \$24,000 } 3.					
	ne 3. If born after January 1, 1954, and no EZ, Line 4 or D-40, Line 16						
	or blind, multiply the number on Line 1 by						
c. Add Lines 4a and 4 b. Enter the	total here and on Form D-40EZ, Line 4 o	r D-40, Line 164c.					
* Earned income includes wages, salaries, t	ips, professional fees, and other compens	ation received for personal					
		Senerally, your earned income is the total of the presenting unemployment compensation received.					
amount(s) you reported on Form D. Forz, Er	THE TOTAL TO, LINE O, 1000 any amount top	reserved.					
Standard Deduction Chart for P	eople who Were Born before	January 2, 1954, or Are Blind					
		pintly, as a dependent. Instead, use the worksheet above.					
You were born before January 2, 1954							
You are blind	h h-f l 0 1054						
Spouse/registered domestic partner wa							
Spouse/registered domestic partner is be Enter the total number of boxes checked							
If your filing status is	AND the number in the box above is	THEN your standard deduction is					
Single	1 2	\$13,600 15,200					
Married/registered domestic partner	1	\$25,300					
filing jointly or filing separately on the same return	2 3	26,600 27,900					
	4	29,200					
Qualifying widow(er)	1 2	\$25,300 26,600					
Married filing separately	1	\$13,300					
	2 3	14,600 15,900					
	4	15,900					

1 2

Head of household

\$19,600 21,200

District of Columbia Earned Income Tax Credit (EITC) Worksheet For Filers Without A Qualifying Child

This worksheet is for taxpayers who do not have a qualifying child for the Earned Income Credit. If you have a qualifying child DO NOT USE THIS WORKSHEET.

If your earned income or federal adjusted gross income (fed AGI) is greater than \$24,982



YOU CANNOT CLAIM THIS CREDIT

Section A: General Eligibility for the DC Childless Worker EITC.

If you qualified for the federal Earned Income Credit, go directly to Section B, below. If you did not qualify for the federal Earned Income Credit, answer these questions:

- 1. Were you, or your spouse/registered domestic partner if married filing jointly, or married filing separately on the same return, at least age 25, but not age 65 at the end of 2018? (born after December 31, 1953, and before January 2, 1994). If your spouse died in 2018 or if you are preparing a return for someone who died in 2018, see IRS Pub. 596 before you answer. If YES continue. If NO, STOP, you cannot claim the EITC.
- 2. Do you, and your spouse/registered domestic partner (if filing on the same tax return) have a social security number that allows you to work, or is valid for EITC purposes? (See the federal tax return instruction booklet for more information.) If YES, continue.
- 3. **If you answer YES to any of the following questions, STOP, you are not eligible for the EITC.** If you can answer NO to all the questions, go to step 4.
 - a. Is the filing status on your DC return "Married Filing Separately"?
 - b. If you are unmarried, can you be claimed as a dependent on someone else's 2018 tax return, or are you someone else's qualifying child?
 - c. If you are married, and you are not filing with your spouse, can you be claimed as a dependent on someone else's 2018 tax return, or are you someone else's qualifying child?
 - d. On your federal return are you filing form 2555, or 2555EZ?
 - e. Is your investment income more than \$3,500? (Investment income includes: taxable interest, tax-exempt interest, ordinary dividends and capital gains more than \$0)
 - f. Did you file form 4797 with your federal return?
 - g. Did you file Schedule E with your federal return?
 - h. Did you have income from the rental of personal property not used in trade or business on your federal return?
 - i. Did you elect to report child's interest and dividends on your federal return?
 - j. Are you a qualifying child of another person for the Earned Income Credit?

- 4. Were you or your spouse a nonresident alien for any part of 2018? If NO, continue. If YES, see the special rule. Special Rule for nonresident Aliens. If you are not married, and were a non-resident alien for any part of the year, **STOP**, you do not qualify for the EITC. If you were married, and both spouses were nonresident aliens for any part of the tax year, **STOP**, you do not qualify for the EITC. If only one spouse was a nonresident alien for any part of the year, you cannot claim the EITC unless your federal filing status is married filing jointly.
- 5. If you had income or loss from a passive activity, see IRS Pub. 596 to see if you can claim the EITC.

SECTION B: Calculating Your Earned Income

(For Individuals without federal Schedule SE, Schedule C, Schedule C-EZ, and who were not members of the clergy or statutory employees)

If you were self-employed at any time in 2018, or are filing federal Schedule SE because you were a member of the clergy or had church employee income, or are filing federal Schedule C or C-EZ as a statutory employee, <u>DO NOT USE THIS WORKSHEET</u> to figure out your earned income. See special instructions below.

This worksheet is for taxpayers without a qualifying child only. If you claimed the federal EITC on a 1040, DO NOT USE THIS WORKSHEET to figure out your earned income. Report the earned income amount derived from the federal worksheet used to make your federal EITC claim on your 1040.

1.	Enter the amount of your wages, salaries, tips, etc., (from federal Form 1040)	1.	
2	Enter any amount included on Line 1, that is a taxable scholarship or		
۷.	fellowship grant not reported on a Form W-2	2.	
3.	Enter any amount included on Line 1, for work performed while an inmate in a penal institution	3.	
4.	Enter any amount included on Line 1 that you received as a pension or annuity from a nonqualified deferred compensation plan or nongovernmental section 457 plan. This amount may be shown in box 11 of Form W-2. If you received such an amount but box 11 is blank, contact your employer for the amount received.	4.	
5.	Enter any amount included on Line 1, that is a Medicaid waiver payment you exclude from income	5.	
6.	Add Lines 2, 3, 4, and 5	6.	
7.	Subtract Line 6 from Line 1	7.	
8.	Enter all of your nontaxable combat pay if you elect to include it in earned income	8.	
9.	Add Lines 7 and 8. This is your earned income	9.	

Special instructions for Members of the Clergy, Statutory employees and those filing Schedule SE, Schedule C, or Schedule C-EZ. See IRS 1040 instruction, Worksheet B. Use the amount on line 4b as your earned income. (Ignore line 5). Clergy and Church employees take note of special instructions.

SECTION C: Figuring your DC Earned Income Credit

Note: This Earned Income Credit Worksheet is for <u>filers without a qualifying child only</u>. If you are a filer with a qualifying child, DO NOT USE THIS WORKSHEET.

If your earned income or federal adjusted gross income (fed AGI) is greater than \$24,982, STOP, you cannot claim this credit.

1.	Enter your earned income from Line 9 of the Earned Income worksheet on the previous page, or from Line 4b of Worksheet B from the IRS instructions1.	
2.	If earned income is less than \$6,784, multiply the amount by .0765, otherwise enter \$519. \$519 is the maximum amount that can be claimed. This is your tentative EITC amount based on your earned income. Complete the Lines below to determine the actual EITC amount	
3.	Enter your federal adjusted gross income (from Form 1040)	
4.	Enter the higher of Line 1 or Line 34.	
5.	If Line 4 is less than \$18,862, enter the amount from Line 2. This is your actual EITC. If you are a part-year resident, you must prorate the credit attributable to the time of your DC residency. Enter this amount on Form D-40EZ, Line 13b or Form D-40, Line 23e	
6.	If Line 4 is between \$18,862 and \$24,982 subtract \$18,862 from the amount on Line 4, enter result6.	
7.	Multiply the amount on Line 6 by 0.0848, enter result	
8.	Subtract Line 7 from Line 2, enter result here. If less than zero, enter zero. If you are a part-year resident, you must prorate the credit attributable to the time of your DC residency. This is your actual EITC.	

Contributions

There are three (3) DC contributions. Contributions will be deducted from the refund due or added to the tax due. You can contribute as much as you would like, however your contribution cannot exceed your net refund amount and the smallest contribution you can make to any one fund is \$1.00.

DC Statehood Delegation Fund

Enter in Line 7a of the D-40EZ, or Part II Contribution, Line 1 of the Schedule U, and attach to the D-40.

<u>Taxpayer Support for Afterschool Programs for At-Risk Students</u> Enter in Line 7b of the D-40EZ, or Part II Contribution, Line 2 of the Schedule U, and attach to the D-40.

Anacostia River Cleanup and Protection Fund

Enter in Line 7c of the D-40EZ, or Part II Contribution, Line 3 of the Schedule U, and attach to the D-40.

Tax tables

If your taxable income is \$100,000 or less, use the tax tables on pages 65-74 to find the tax on the Line 6 amount of the Form D-40EZ or Line 18 of the D-40.

If your taxable income is greater than \$100,000, for D-40EZ filers, use the Form D-40. D-40 filers use Calculation I on page 29 to determine your tax.

Tax paid with extensions

Report tax paid with extension of time to file or with original return if this is an amended return on Line 10 of the D-40EZ or Line 28 of the D-40.

Refund Options

There are three refund options offered for individual income tax returns. All individual income tax returns require that one of three refund options be selected.

1. Direct deposit of refund

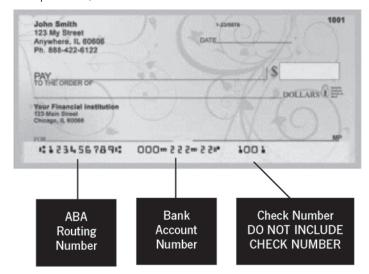
Direct Deposit Facts:

- 1. It's simple. You don't have to go to the bank to cash your check.
- 2. It's safe. No more lost, stolen or misplaced checks.
- 3. It's fast. Your money will be available the morning of the payment.

All new direct deposit requests (taxpayers requesting a direct deposit for the first time) will receive a paper check.

If you want your refund deposited directly in your bank account, complete the Direct Deposit Information on the D-40 or D-40EZ. If the routing or account number begins with zeros, include the zeros.

Fill in the bank routing and account number information. You can obtain this information from the lower left portion of your check (see example below).



NOTE: Refer to your own check or financial institution for your numbers. The routing and account numbers may be in different places on your check.

Your routing number is the left-most number located on your check, identified as the American Banking Association (ABA) routing number. The ABA number identifies your bank uniquely within the direct deposit system. It must be:

- Nine (9) digits in length, including zeros;
- A current valid bank routing number.

Your account number:

- Is usually just to the right of your ABA routing number including zeros;
- Can be up to 17 digits long; and
- Can be both letters and numbers.

You may want to verify your account and routing numbers with your financial institution before filling in the information.

Fill in the oval to show the type of bank account. If you want the refund to go to a savings account instead of your checking account, you may need to contact your financial institution for the account and routing number information.

Check the ABA routing number and account number carefully. If your bank account information is incorrect or missing digits, the money can be deposited in someone else's account. Please double check your routing and account number. OTR is not liable for any ABA routing and account numbers reported on the return in error.

If you do not select the checking or savings oval, we will assume the refund will be deposited in your checking account. If the funds are returned to OTR, a paper check will be issued.

In the event of a rejection of direct deposit, refunds will be re-issued on a paper check.

Note: Identity theft and fraud using direct deposit has grown significantly nationally and locally in recent years. To minimize direct deposit/ identity theft refund fraud, OTR is converting new direct deposit refund requests to paper checks mailed to the taxpayer's address of record. Also see number 3, Paper Check section below for when paper checks will be issued.

Refund direct deposit to a foreign account – International ACH Transaction (IAT)

If you request your refund to be direct deposited to an account outside of the United States, you will receive a paper check.

2. U.S. Bank ReliaCard™

If you want your refund on a **ReliaCard**, select "ReliaCard" under the Refund Options on the D-40 or D-40EZ form. Refunds under \$2 or greater than \$4,000 do not qualify for the ReliaCard. Non-qualified refunds will receive a paper check if direct deposit is not selected. To obtain more information, visit https://www.usbankreliacard.com.

3. Paper Check

A paper check will be issued if:

- · no refund option is selected;
- the taxpayer selects this option, or direct deposit is not selected or if the taxpayer selects "ReliaCard" and it is beyond the threshold for a ReliaCard;
- taxpayer is a first time filer, even if they select direct deposit;
- there is a gap between filing i.e., filed in 2015 and 2016, but did not file in 2017; or
- the bank account changes from one year to the next; or
- the taxpayer requests a refund on behalf of a deceased taxpayer.

Refund status inquiry

To check the status of your refund visit MyTax.DC.gov You will need to enter your taxpayer identification number (TIN) and the refund amount you requested on your return.

Third Party Designee

If you want to authorize another person to discuss your 2018 tax return with the OTR, fill-in the oval in the Third Party Designee block on page 2 of the D-40, or page 1 of the D-40EZ, and enter the designee's name and phone number. If you want to authorize your paid preparer, enter 'preparer' in the 'third party designee' block. If you are filing a joint return, filling in the third party designee block oval constitutes authorization by both filers.

Filling in the oval also gives the designee authorization to:

- Give OTR any information missing from your return;
- Contact OTR for information about processing your return and the status of any refund or payment; and
- Request, receive and/or respond to OTR notices related to your return.

The authorization does not:

- Give the designee the right to receive your refund;
- Bind you to any additional tax liability related to your return; or
- Otherwise represent you before OTR.

This authorization automatically ends on April 15, 2020 (without regard to extensions).

Signature

Sign and date your return. If your filing status is married filing jointly or married filing separately on the same return, both spouses/registered domestic partners must sign. If the return is not signed, it will be sent back to you. If the return was prepared by a paid tax preparer, the tax preparer must also sign the return and provide his or her identification (PTIN) and telephone number. You, the taxpayer(s) is/are responsible for the information prepared and submitted by a paid preparer.

Send in your original return and attachments, if applicable; <u>please</u> keep a copy for your records.

Do not understate your taxes

There may be a penalty if an understatement of the tax required to be shown on your return exceeds the greater of:

- 10% of the tax required to be shown on the return; or
- \$2,000

The penalty is 20% of the excess of the amount required to be shown on the return over the tax shown on the return.

Using a Paid Preparer

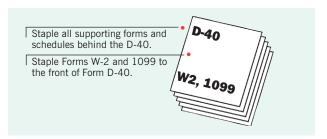
Although you may use a paid preparer, you the taxpayer(s) are responsible for the filing and payment of your tax return. Please review the tax return before you allow a paid preparer to issue a return on your behalf.

Preparers must pay a penalty for understating taxes where:

- The refund or amount due is based on unrealistic information; or
- The preparer should have been aware of a relevant law or regulation; or
- Relevant facts about the return are not adequately disclosed.
 Penalties range from \$250 to \$10,000.

Assembling your D-40EZ or D-40 return

- Do not staple or otherwise damage the Bar Code located in the upper right hand corner of the form or schedule being attached;
- Do not cross out the tax year on the 2018 return. If you are not filing a 2018 Individual Income Tax Return, do not use this booklet. Request a booklet for the specific year you are filing by calling our Forms Center at (202) 727-4829, or visit our Customer Service Administration (CSA) at 1101 4th Street, SW, Washington, DC 20024. You may also visit our website at MyTax.DC.gov for prior year(s) individual income tax booklets/returns;
- Staple check or money order to the D-40P, Payment Voucher;
- Staple Forms W-2 and applicable 1099 to the front of your return;
- Staple any of the other required documents listed on this page in the upper left corner behind the return;



- Send in an original, signed DC return with attachments, if applicable, not a copy. Please fold your return once and use the return envelope provided;
- There are two adhesive mail labels on the back flap of the return envelope. If you are sending a <u>payment</u> with your return, use the PO Box 96169 label on the return envelope. If you are filing a return with <u>no payment due or refund return</u>, use the PO Box 96145 label.
- Copies of the federal return and schedules are not required to be filed with DC and should not be attached.

List of other required documents for D-40 filers.

<u>Staple these behind the D-40 return in file order.</u> (File order numbers can be found at the bottom of the forms).

- DC D-40WH Withholding Tax Schedule;
- DC Schedule S (if claiming exemptions other than yourself);
- DC-8379 (if claiming "Injured Spouse Protection" credit);
- DC Schedule H;
- DC Schedule U;
- DC Schedule I:
- DC Schedule N;
- DC Schedule ELC, Early Learning Tax Credit;
- DC Form D-2210, Underpayment of Estimated Income Tax by Individuals;
- DC Form FR-147, Refund Claim for Deceased Taxpayer, with letters of administration and a copy of the death certificate;
- DC Form D-2440, Disability Income Exclusion (and any certification):
- DC Form D-2441, Child and Dependent Care Credit for <u>Part-Year</u> Residents;
- DC Residential Form, Alternative Fuel Vehicle Conversion and Infrastructure Credits

If any of the above-referenced forms are needed, visit MyTax.DC.gov. Click "Tax Forms and Publications", "Individual Income Forms", and select form needed.

You may also contact our Forms Center at (202) 727-4829.

U.S. Bank ReliaCard® Pre-Acquisition Disclosure Program Name: District of Columbia Personal Income Tax Reference Date: June 2017

Monthly fee \$0	Per purchase \$0	ATM withdrawal \$0 in-network \$2.00 out-of-network	Cash reload N/A	
ATM Balance	Inquiry (in-network or o	ut-of-network)	\$0 or \$1.00	
Customer Service (automated or live agent)			\$0 per call	
Inactivity (after 90 days with no transactions)		ons)	\$2.00 per month	
We charge 4	other types of fees	. One of them is:		
Card Replace	ment (standard or exped	lited delivery)	\$5.00 or \$30.00	
	anying Fee Schedule for fr	ree ways to access your funds	and balance information.	
See the accompa				

U.S. Bank ReliaCard® Fee Schedule

Program Name: District of Columbia Personal Income Tax

Effective Date: May 2018

All fees	Amount	Details
Get cash	5	
ATM Withdrawal (in-network)	\$0	This is our fee per withdrawal. "In-network" refers to the U.S. Bank or MoneyPass® or Allpoint® ATM networks. Locations can be found at <u>usbank.com/locations</u> or <u>moneypass.com/atm-locator</u> or <u>allpointnetwork.com</u> .
ATM Withdrawal (out-of-network)	\$2.00	This is our fee per withdrawal. "Out-of-network" refers to all the ATMs outside of the U.S. Bank or MoneyPass or Allpoint ATM networks. You may also be charged a fee by the ATM operator even if you do not complete a transaction.
Teller Cash Withdrawal	\$0	This is our fee for when you withdraw cash off your card from a teller at a bank or credit union that accepts Visa [®] .
Information	-	
ATM Balance Inquiry (in-network)	\$0	This is our fee per inquiry. "In-network" refers to the U.S. Bank or MoneyPass or Allpoint ATM networks. Locations can be found at <u>usbank.com/locations</u> or <u>moneypass.com/atm-locator</u> or <u>allpointnetwork.com</u> .
ATM Balance Inquiry (out-of-network)	\$1.00	This is our fee per inquiry. "Out-of-network" refers to all the ATMs outside of the U.S. Bank or MoneyPass or Allpoint ATM networks. You may also be charged a fee by the ATM operator.
Using your card outside the U.S.		
International Transaction	3%	This is our fee which applies when you use your card for purchases at foreign merchants and for cash withdrawals from foreign ATMs and is a percentage of the transaction dollar amount, after any currency conversion. Some merchant and ATM transactions, even if you and/or the merchant or ATM are located in the United States, are considered foreign transactions under the applicable network rules, and we do not control how these merchants, ATMs and transactions are classified for this purpose.
International ATM Withdrawal	\$2.00	This is our fee per withdrawal. You may also be charged a fee by the ATM operator even if you do not complete a transaction.
International ATM Balance Inquiry	\$2.00	This is our fee per inquiry. You may also be charged a fee by the ATM operator.
Other		
Card Replacement	\$5.00	This is our fee per replacement of a lost card mailed to you with standard delivery (up to 10 business days).
Card Replacement Expedited Delivery	\$25.00	This is our fee for expedited delivery (up to 3 business days) charged in addition to any Card Replacement fee.
Inactivity	\$2.00	This is our fee charged each month after you have not completed a transaction using your card for 90 consecutive days.


Your funds are eligible for FDIC insurance. Your funds will be held at U.S. Bank National Association, an FDIC-insured institution, and are insured up to \$250,000 by the FDIC in the event U.S. Bank fails. See <u>fdic.gov/deposit/deposits/prepaid.html</u> for details.

No overdraft/credit feature.

Contact Cardholder Services by calling 1-877-528-6408, by mail at P.O. Box 551617, Jacksonville, FL 32255 or visit usbankreliacard.com.

For general information about prepaid accounts, visit <u>cfpb.gov/prepaid</u>. If you have a complaint about a prepaid account, call the Consumer Financial Protection Bureau at 1-855-411-2372 or visit <u>cfpb.gov/complaint</u>.

The ReliaCard is issued by U.S. Bank National Association pursuant to a license from Visa U.S.A. Inc. ©2018 U.S. Bank. Member FDIC. CR-15913504



2018 D-40EZ Income Tax Return for Single and Joint Filers with No Dependents



Important: Print in CAPITAL letters using black ink.

Personal information Your telephone number Your taxpayer identification number (TIN) and Date of Birth (MMDDYYYY)	ing status: Single, Married filing jointly, Registered domestic particles by someone else Fill in if Spouse's/registered domestic partner's TIN and Date of Birth (MMDDYYYY)	rtners filing joir amended retu
Your first name M.I. Last name		
Spouse's/registered domestic partner's first name M.I. Last name		
Home address (number, street and suite/apartment number if applicable)	OFFICIAL U	SE ONLY
	Vendor I	D#0000
City	State Zip Code +4	
	Round cents to nearest dollar. If amount	is zero, leave line
Total wages, salaries, tips, unemployment compensation,	etc. 1 \$.00
2 Taxable interest and ordinary dividends. (If more than \$1500	file Form D-40.)	.00
B DC adjusted gross income. Add Lines 1 and 2.	3 \$.00
Standard deduction. If single, enter \$12,000. If filing jointly, enter or if claimed as a dependent on another's tax return, see worksheet		.00
DC taxable income. Line 3 minus Line 4. If Line 4 is equal to or If more than \$100,000 file form D-40.	ore than Line 3, make no entry. 5 \$.00
Tax. Use the tax tables to find the tax on the Line 5 amount.	6 \$.00
7a Contribution to DC Statehood Delegation Fund.	7a \$.00
7b Contribution to Taxpayer Support for Afterschool Program	for At-Risk Students. 7b \$.00
Contribution to Anacostia River Cleanup and Protection F	nd. 7c \$	00
7d RESERVED	7d \$.00
Tax and/or contribution(s). Add Lines 6, 7a, 7b, 7c and 7d	8 \$	00
Total DC income tax withheld, shown on Forms W-2 and	099 – attach these forms.	.00
Tax paid with Form FR-127 Extension of Time to File.	10 \$.00
11 If this is an amended 2018 return, enter payments made	ith original 2018 D-40EZ return.	.00
12 If this is an amended 2018 return, enter refunds requeste		.00
13 DC Earned Income Tax Credit	12	
	3a \$ 00	
3a Enter your earned income amount.		00
13b For filers without qualifying children. See instructions for special	44 (.00
14 Total tax payments and credits. Add Lines 9, 10, 11 and 13b.	15	00
TOTAL AMOUNT DUE. If Line 8 is the larger, subtract Line 14 from	ne o. See payment options in instructions.	00
16 TOTAL REFUND. If Line 14 is the larger, subtract Line 8 from Line 14.	No. See instructions	00
Will this refund go to an account outside of the U.S.? Yes	No See instructions.	
Refund Options: For information on the tax refund card and program I		
	rd (See instructions) or Paper check ngs account, fill in oval and enter bank routing and account numbers. See in	structions
	ngs account, nin in oval and enter bank routing and account numbers. See in Ount Number	saucaons.
hird party designee To authorize another person to discuss this return with OTR, fil		ructions
designee's name	n here and enter the name and phone number of that person. See inst	ractions.
ignature Under penalties of law, I declare that I have examined this return and, to the best of urr signature Date	ny knowledge, it is correct. Declaration of paid preparer is based on information available to eparer's signature Date	o the preparer.
oouse's/registered domestic partner's signature if filing jointly Date	reparer's Tax Identification Number (PTIN) PTIN telephone number	
Date of Spectored domestic partner o signature it tilling jointry	oparo. o rax raonimoditori trambor (i 1114)	

Instructions for the D-40EZ

Personal information (Taxpayer Identification Number (TIN), name, address, telephone number)

Refer to page 10 of the General Instructions to prepare personal information.

Filing status

Refer to page 10 of the General Instructions regarding filing status, and fill in the appropriate filing status.

Line 1 Total wages, salaries, tips, unemployment compensation, etc. Enter amount from 1040 or 1040NR.

Line 2 Taxable interest and ordinary dividends. If more than \$1,500, file the Form D-40.

Taxable interest should be shown on your Forms 1099-INT, 1099-OID, or substitute statements. Include interest from series EE, HH and I US savings bonds. Do not report any tax-exempt interest from box 8 or 9 of Form 1099- INT. Report on Line 2:

- If you have any interest received from a seller-financed mortgage and the buyer used the property as a personal residence;
- If you have accrued interest from a bond;
- If you are reporting original issue discount (OID) in an amount less than the amount shown on the IRS Form 1099-OID;
- If you are reducing your interest income on a bond by the amount of the amortized bond premium;
- · If you received interest or ordinary dividends as a nominee; or
- If you had a foreign account or you received a distribution from, or were a grantor of, or transferor to, a foreign trust.

<u>Foreign accounts.</u> If you own more than 50% of the stock in any corporation that owns one or more foreign bank accounts; or if any time during 2018 you had an interest in or signature or other authority over a financial account in a foreign country (such as a bank account, securities account, or other financial account) unless:

- The combined value of the accounts was \$10,000 or less during the whole year;
- The accounts were with a US military banking facility operated by a US financial institution;
- You were an officer or employee of a commercial bank that is supervised by the Comptroller of the Federal Reserve System, or the Federal Deposit Insurance Corporation; the account was in your employer's name; and you did not have a personal financial interest in the account;
- You were an officer or employee of a domestic corporation with securities
 listed on a national securities exchange or with assets of more than \$10
 million and 500 or more shareholders of record; the account was in your
 employer's name; you did not have a personal financial interest in the
 account; and the corporation's chief financial officer has given you written notice that the corporation has filed a current report that includes
 the account.

Report any income shown in Box 1a of the Forms 1099- DIV or substitute statements. You may refer to the General Instructions for Schedule B– Interest and Ordinary Dividends from http://www.irs.gov.

Line 3 DC Adjusted Gross Income. Add Lines 1 and 2.

Line 4 Standard deduction. Refer to page 12 of the General Instructions regarding standard deduction.

Line 5 DC taxable income. Line 3 minus Line 4. If Line 4 is equal to or more than Line 3, make no entry. If more than \$100,000, file the Form D-40. Refer to page 17 of the General Instructions.

Line 6 Tax. Refer to page 17 of the General Instructions.

Lines 7a, 7b, 7c Contributions - Refer to page 17 of the General Instructions.

Line 7d RESERVED

Line 8 Tax and/or contributions. Add Lines 6, 7a, 7b, 7c, and 7d (if applicable)

Line 9 Total DC income tax withheld. Refer to page 10 of the General Instructions.

Line 10 Tax paid with extension of time to file. Refer to page 17 of the General Instructions.

Line 11 If this is an amended 2018 return, enter payments made with original 2018 D-40EZ return.

Line 12 If this is an amended 2018 return, enter refunds requested with original 2018 D-40EZ return.

Line 13 DC Earned Income Tax Credit. Refer to page 12 of the General Instructions.

Line 13a Enter your earned income amount.

Line 13b For filers without qualifying children, see instructions for special calculations. If you are a filer with qualifying children, you cannot use this Form D-40EZ. You must use Form D-40 instead.

Line 14 Total tax payments and credits. Add lines 9, 10, 11 and 13b. Do not include Line 12.

Line 15 Total amount due. If Line 8 is the larger, subtract Line 14 from Line 8.

Line 16 Total refund. If Line 14 is the larger, subtract Line 8 from Line 14.


Answer the International ACH Transaction (IAT) question; refer to page 17 of the General Instructions.

Refund Options. Refer to page 17 of the General Instructions.

Third Party Designee. Refer to page 18 of the General Instructions.

Signature. Refer to page 18 of the General Instructions.

PTIN. Refer to page 10 of the General Instructions.



2018 D-40EZ Income Tax Return for Single and Joint Filers with No Dependents



Important: Print in CAPITAL letters using black ink.

Personal information Your telephone number Your taxpayer identification number (TIN) and Date of Birth (MMDDYYYY)	ing status: Single, Married filing jointly, Registered domestic particles by someone else Fill in if Spouse's/registered domestic partner's TIN and Date of Birth (MMDDYYYY)	rtners filing joir amended retu
Your first name M.I. Last name		
Spouse's/registered domestic partner's first name M.I. Last name		
Home address (number, street and suite/apartment number if applicable)	OFFICIAL U	SE ONLY
	Vendor I	D#0000
City	State Zip Code +4	
	Round cents to nearest dollar. If amount	is zero, leave line
Total wages, salaries, tips, unemployment compensation,	1 \$ 1	.00
2 Taxable interest and ordinary dividends. (If more than \$1500	file Form D-40.)	.00
B DC adjusted gross income. Add Lines 1 and 2.	3 \$.00
Standard deduction. If single, enter \$12,000. If filing jointly, enter or if claimed as a dependent on another's tax return, see worksheet		.00
DC taxable income. Line 3 minus Line 4. If Line 4 is equal to or If more than \$100,000 file form D-40.	ore than Line 3, make no entry. 5 \$.00
Tax. Use the tax tables to find the tax on the Line 5 amount.	6 \$.00
7a Contribution to DC Statehood Delegation Fund.	7a \$.00
7b Contribution to Taxpayer Support for Afterschool Program	for At-Risk Students. 7b \$.00
Contribution to Anacostia River Cleanup and Protection F	nd. 7c \$	00
7d RESERVED	7d \$.00
Tax and/or contribution(s). Add Lines 6, 7a, 7b, 7c and 7d	8 \$	00
Total DC income tax withheld, shown on Forms W-2 and	099 – attach these forms.	.00
Tax paid with Form FR-127 Extension of Time to File.	10 \$.00
11 If this is an amended 2018 return, enter payments made	ith original 2018 D-40EZ return.	.00
12 If this is an amended 2018 return, enter refunds requeste		.00
13 DC Earned Income Tax Credit	12	
	3a \$ 00	
3a Enter your earned income amount.		00
13b For filers without qualifying children. See instructions for special	44 (.00
14 Total tax payments and credits. Add Lines 9, 10, 11 and 13b.	15	00
TOTAL AMOUNT DUE. If Line 8 is the larger, subtract Line 14 from	ne o. See payment options in instructions.	00
16 TOTAL REFUND. If Line 14 is the larger, subtract Line 8 from Line 14.	No. See instructions	00
Will this refund go to an account outside of the U.S.? Yes	No See instructions.	
Refund Options: For information on the tax refund card and program I		
	rd (See instructions) or Paper check ngs account, fill in oval and enter bank routing and account numbers. See in	structions
	ngs account, nin in oval and enter bank routing and account numbers. See in Ount Number	saucaons.
hird party designee To authorize another person to discuss this return with OTR, fil		ructions
designee's name	n here and enter the name and phone number of that person. See inst	ractions.
ignature Under penalties of law, I declare that I have examined this return and, to the best of urr signature Date	ny knowledge, it is correct. Declaration of paid preparer is based on information available to eparer's signature Date	o the preparer.
oouse's/registered domestic partner's signature if filing jointly Date	reparer's Tax Identification Number (PTIN) PTIN telephone number	
Date of Spectored domestic partner o signature it tilling jointry	oparo. o rax raonimoditori trambor (i 1114)	

Instructions for the D-40EZ

Personal information (Taxpayer Identification Number (TIN), name, address, telephone number)

Refer to page 10 of the General Instructions to prepare personal information.

Filing status

Refer to page 10 of the General Instructions regarding filing status, and fill in the appropriate filing status.

Line 1 Total wages, salaries, tips, unemployment compensation, etc. Enter amount from 1040 or 1040NR.

Line 2 Taxable interest and ordinary dividends. If more than \$1,500, file the Form D-40.

Taxable interest should be shown on your Forms 1099-INT, 1099-OID, or substitute statements. Include interest from series EE, HH and I US savings bonds. Do not report any tax-exempt interest from box 8 or 9 of Form 1099- INT. Report on Line 2:

- If you have any interest received from a seller-financed mortgage and the buyer used the property as a personal residence;
- If you have accrued interest from a bond;
- If you are reporting original issue discount (OID) in an amount less than the amount shown on the IRS Form 1099-OID;
- If you are reducing your interest income on a bond by the amount of the amortized bond premium;
- · If you received interest or ordinary dividends as a nominee; or
- If you had a foreign account or you received a distribution from, or were a grantor of, or transferor to, a foreign trust.

<u>Foreign accounts.</u> If you own more than 50% of the stock in any corporation that owns one or more foreign bank accounts; or if any time during 2018 you had an interest in or signature or other authority over a financial account in a foreign country (such as a bank account, securities account, or other financial account) unless:

- The combined value of the accounts was \$10,000 or less during the whole year;
- The accounts were with a US military banking facility operated by a US financial institution;
- You were an officer or employee of a commercial bank that is supervised by the Comptroller of the Federal Reserve System, or the Federal Deposit Insurance Corporation; the account was in your employer's name; and you did not have a personal financial interest in the account;
- You were an officer or employee of a domestic corporation with securities
 listed on a national securities exchange or with assets of more than \$10
 million and 500 or more shareholders of record; the account was in your
 employer's name; you did not have a personal financial interest in the
 account; and the corporation's chief financial officer has given you written notice that the corporation has filed a current report that includes
 the account.

Report any income shown in Box 1a of the Forms 1099- DIV or substitute statements. You may refer to the General Instructions for Schedule B– Interest and Ordinary Dividends from http://www.irs.gov.

Line 3 DC Adjusted Gross Income. Add Lines 1 and 2.

Line 4 Standard deduction. Refer to page 12 of the General Instructions regarding standard deduction.

Line 5 DC taxable income. Line 3 minus Line 4. If Line 4 is equal to or more than Line 3, make no entry. If more than \$100,000, file the Form D-40. Refer to page 17 of the General Instructions.

Line 6 Tax. Refer to page 17 of the General Instructions.

Lines 7a, 7b, 7c Contributions - Refer to page 17 of the General Instructions.

Line 7d RESERVED

Line 8 Tax and/or contributions. Add Lines 6, 7a, 7b, 7c, and 7d (if applicable)

Line 9 Total DC income tax withheld. Refer to page 10 of the General Instructions.

Line 10 Tax paid with extension of time to file. Refer to page 17 of the General Instructions.

Line 11 If this is an amended 2018 return, enter payments made with original 2018 D-40EZ return.

Line 12 If this is an amended 2018 return, enter refunds requested with original 2018 D-40EZ return.

Line 13 DC Earned Income Tax Credit. Refer to page 12 of the General Instructions.

Line 13a Enter your earned income amount.

Line 13b For filers without qualifying children, see instructions for special calculations. If you are a filer with qualifying children, you cannot use this Form D-40EZ. You must use Form D-40 instead.

Line 14 Total tax payments and credits. Add lines 9, 10, 11 and 13b. Do not include Line 12.

Line 15 Total amount due. If Line 8 is the larger, subtract Line 14 from Line 8.

Line 16 Total refund. If Line 14 is the larger, subtract Line 8 from Line 14.

Answer the International ACH Transaction (IAT) question; refer to page 17 of the General Instructions.

Refund Options. Refer to page 17 of the General Instructions.

Third Party Designee. Refer to page 18 of the General Instructions.

Signature. Refer to page 18 of the General Instructions.

PTIN. Refer to page 10 of the General Instructions.

Instructions for the D-40

To complete your D-40 return, you will need to do a series of calculations contained in these instructions and copy many of the line items and totals onto your D-40. You may also need to attach DC schedules, or forms to your D-40. Unless instructed otherwise, if you complete any part of any Schedules D-40WH, DC-8379, ELC, S, H, I, N, or U, attach it to your return, in the order defined in General Instructions.

D-40WH Withholding Tax Schedule.

Do not file the D-40WH if you are fling electronically. Use this schedule to transfer the information from your W-2 or 1099s. This schedule must be filed in order to receive credit for tax withheld.

DC-8379 Injured Spouse Allocation.

Complete this form if you have indicated on the D-40 that you are claiming injured spouse protection. Failure to provide this form will cause delays in issuing a refund.

Schedule ELC, Early Learning Tax Credit.

This schedule allows eligible taxpayers to claim an early learning tax credit for an eligible child under the age of 4 as of 9/30/18 and payments made during the taxable year after August 31st if the eligible child meets age requirements for enrollment in Pre-K according to DC Code §38-273.02(a).

Schedule H, Homeowners and Renter Property Tax Credit.

This schedule allows eligible residents to claim a property tax credit against their DC income tax liability. The total 2018 federal adjusted gross income (AGI) of your "tax filing unit" cannot exceed \$51,000 (under age 70) or \$62,600 (age 70 or older). **Do not claim this credit for an exempt property owned by a government, a house of worship or a non-profit organization.** See Schedule H in this booklet.

Note: If you are filing a D-40, you must file DC Schedule H with it. If you are not required to file a D-40 (or D-40EZ), the DC Schedule H can be filed by itself.

Schedule I, Additions to and Subtractions from Federal AGI.

This schedule contains two calculations, one for additions and another for subtractions from federal AGI. See Schedule I in this booklet.

If you took the 100% federal bonus depreciation and/or the additional Internal Revenue Code (IRC) Section 179 expenses on your federal return, enter the total on Schedule I, Calculation A, Line 3.

Schedule N. DC Non-Custodial Parent EITC Claim.

Use this schedule to determine whether a non-custodial parent making court-ordered child support payments may claim the DC EITC. See Schedule N in this booklet.

Schedule S, Supplemental Information and Dependents.

If claiming dependents, use Schedule S to list each dependent's name, taxpayer identification number (TIN), relationship and date of birth (DOB). If filing head of household use Schedule S to report dependents or other qualifying non-dependent person.

Calculation G-1 is used to determine the computation of the standard deduction. You may also use Calculation G-1 to claim additions to the standard deduction for yourself or your spouse/registered domestic partner for being blind and/or age 65 or older.

Calculation J is used to determine the DC tax amount for married or registered domestic partners filing separately on the same return.

List any TINs (EIN/SSN/ITIN) in the applicable space(s) if there is an amount on D-40, Line 10.

Schedule U. Additional Miscellaneous Credits and Contributions.

This schedule lists certain additional non-refundable and refundable credits you may be able to claim. It also lists several contributions funds to which you may wish to contribute. See Schedule U in this booklet.

Non-refundable credits include:

1. **Out of State tax credit.** The amount DC domiciliary taxpayers may claim as a credit for individual income tax paid to other state(s) if the income taxed by that state is derived from that state and that income is of a kind taxed by DC. The tax paid to a state is the total state tax liability shown on the state tax return. (It is not the state withholding shown on your Form W-2.) The credit is limited to the rate of tax charged in the District. If you are a statutory resident, the state in which you are domiciled gives you a credit for the taxes paid to DC.

Complete Calculation K below, to determine your out of state credit. Enter the credit amount on Schedule U, Part 1a, Line 2. If you paid tax to more than one state, enter the respective amounts and other state codes in the spaces provided.

No DC credit is allowed for any other tax imposed by a state, including the following:

- Corporate franchise tax;
- · License tax;
- Excise tax;
- Unincorporated business franchise tax; and
- · Occupation tax.

Calculation K Out-of-state income tax credit	
a Amount of income tax paid to other state(s), enter from the other state(s) return(s).	а
b Income subject to income tax in other states and received while a resident of DC.	b
c DC adjusted gross income from D-40, Line 14.	С
d Divide Line b by Line c. (Enter the percent.)	d
e DC Tax from D-40, Line 21.	е
f Maximum out-of-state credit. Multiply Line e by Line d.	f
g Enter the lesser of Line a or Line f. Also enter on Schedule U, Part 1a Line 2.	g

2. Alternative Fuel Vehicle Conversion and Infrastructure

Credits. See D.C. Code Sections 47-1806.12 and 47-1806.13. A credit up to 50% of the costs for purchase and installation of qualified alternative fuel storage and dispensing or charging equipment per qualified alternative fuel vehicle refueling property or private residence. The credit shall not exceed \$1,000 per vehicle charging station for a private residence and \$10,000 per qualified alternative fuel vehicle refueling property or vehicle charging station. The cost of the purchase of the land on which the refueling or charging station will be located or the construction or purchase of any structure is not included in the equipment or labor costs. The unused credit can be carried over for two future years.

A credit, not to exceed \$19,000 per vehicle, up to the tax liability, for 50% of the cost of equipment and labor per vehicle for vehicle owners who modify their existing petroleum derived gasoline or diesel fuel vehicle into a vehicle capable of operating on one of a list of the listed acceptable operating fuels:

- a. At least 85% Ethanol.
- b. Natural gas,
- c. Compressed natural gas,
- d. Liquefied natural gas,
- e. Liquefied petroleum gas,
- f. Biodiesel (excluding kerosene),
- g. Electricity from a vehicle charging station, or
- h. Hydrogen.

Any unused credit for vehicle conversion cannot be carried forward.

If you are claiming one of these credits, complete the residential form, Alternative Fuel Vehicle Conversion and Infrastructure Credits available online only. Retrieve this form at MyTax.DC.gov, by clicking on 'Forms', 'Alternative Fuel Vehicle Infrastructure and Conversion Residential Form' under Individual Income and Fiduciary Tax Forms and Publications; attach it to the D-40, Schedule U.

If gross income derived from the operation of an alternative fuel dispensing or charging station exceeds \$12,000, you must file a DC Form D-30, Unincorporated Franchise Tax Return.

3. Credit for certain DC Government employees who are DC residents and first-time DC homebuyers. This \$2,000 credit is available to all DC government employees, employees of a DC public charter school, and any person who has accepted an offer to be a DC police officer, firefighter, emergency medical technician, public school teacher or a teacher at a DC public charter school who enrolled in the Employer Assisted Housing Program (EAHP) offered by the DC Department of Housing and Community Development. The credit is available for a 5-year period. This credit is being phased out and shall not apply to a home purchase with a settlement date after March 30, 2015. Enter \$2,000 on Schedule U, Part 1a, Line 5.

Refundable credits include:

- a. DC Non-custodial parent EITC. See Schedule N.
- b. Early Learning Tax Credit. See Schedule ELC

Contributions include:

- 1. DC Statehood Delegation Fund;
- 2. Taxpayer Support for Afterschool Programs For At-Risk Students; and
- 3. Anacostia River Cleanup and Protection Fund

(Note: Calculations A and B are on Schedule I)

Calculation C Standard deduction for part-year DC residents	
a Your standard deduction. See instructions, page 12.	а
b Number of days you lived in DC from D-40, Line 2.	b
c Divide Line b by the number 365 (366 if leap year).	С
d Part-year DC standard deduction. <i>Multiply Line a by Line c, enter here and on D-40, Line 16.</i>	d
Calculation D DC Itemized deductions for part-year DC residents.	
a Total Itemized Deductions from Form 1040, Schedule A, Line 17, or Form 1040NR Schedule A, Line 8.	a
b Portion of Line a that applies to the time you were a DC resident.	b
c Portion of your state and local tax deduction reported on Form 1040, Schedule A, Line 7, or Form 1040NR, Schedule A, Line 1b that was paid to DC.	С
d Subtract Line c from Line b.	d
e Portion of your state and local real estate tax deduction from Form 1040, Schedule A, Line 5b that was paid to DC.	е
f Portion of your other taxes deduction from Form 1040, Schedule A, Line 6 that was paid to DC.	f
g DC itemized deductions. Add Lines d, e, and f. If your District Adjusted Gross Income (AGI) is equal to or g less than \$200,000 (\$100,000 if married filing separately) stop here and enter this amount on Line 16 of the D-40.	g
Note: If your District AGI is greater than \$200,000 (\$100,000 if married filing separately) continue below to determine the allowable itemized deductions. h Enter the sum of Form 1040, Schedule A, Lines 4, 9, and 15 allocable to the time you were a DC resident.	
i Subtract amount on Line h from Line g.	i
j Enter the amount of DC adjusted gross income.	j
k Enter \$200,000 (or \$100,000 if married filing separately).	k
I Subtract amount on Line k from Line j.	1
m Multiply amount on Line I by 5%.	m
n Subtract amount on Line m from amount on Line i (if < 0, enter 0).	n
o Add the amounts on Line h and Line n (enter this on Line 16 of the D-40).	0

Filing Status

Refer to General Instructions, page 7.

Part-Year Residents

NOTE: A temporary absence (even a lengthy one) from your permanent home does not make you a part-year resident. If filling as a part-year resident, you will be given guidance for completing your D-40 throughout these instructions.

You are a part-year DC resident if, during the year, you moved out of DC with the intent to permanently leave or moved into DC with the intent to permanently stay.

A DC taxpayer present in DC for 183 days or more and not domiciled in DC during the tax year is a part-year resident for the period present in DC.

A DC taxpayer domiciled in DC during the tax year, is a full-time DC resident unless he or she changes domicile during the tax year. In such case, he or she will be a part-year resident for the period not domiciled in DC.

"Domicile" is where a person has his or her permanent home. To change domicile, you have to abandon the previous domicile and establish a new one in another state with the intent to remain.

If DC was your home or permanent residence for less than a year, fill in the oval on Line 2 of the D-40, complete the applicable month and day in the "from" and "to" boxes. Divide the number of days lived in DC by 365 (366 if leap year). Use that number (standard rounding to four decimal places) and multiply by your credit, additions or subtractions amount not previously prorated. Complete Calculation C for standard deduction and Calculation D for DC itemized deductions showing the type and amount of income received:

- During the time you resided in DC;
- During the time you were a non-resident; and
- The total income reported on your federal return.

Before completing the D-40, calculate the following:

- Income received when you were a resident of DC, and when you resided outside of DC; and
- Allowable expenses paid when you resided in DC and when you resided outside of DC. The same allocation is required for credits, and other deductions.

If you received a state income tax refund while not a resident of DC; do not include it in DC income.

If you claimed itemized deductions on your federal income tax return, include, for DC purposes, only those relating to the time you were a DC resident. Your federal worksheet will assist you in completing Schedule I (Calculations A and B) and Calculation D (if applicable). Keep a copy of your worksheet, a copy of your tax return and all calculations.

If you resided in DC for only part of 2018, allocate your DC income and deductions attributable to the time of your DC residency. Also prorate your standard deduction and credits by dividing the number of days you were a resident of DC by 365 (366 if leap year) and multiplying the result times the standard deduction/credit amount.

Example: *71 days of residency in DC divided by 365 (366 for leap year) equals 0.1945. A taxpayer who is eligible to claim the maximum EITC For Filers Without a Qualifying Child, the credit amount is \$519. Multiply \$519 by 0.1945 and the result, \$101 is the prorated amount for credit.

January February March
$$31 + 28 + 12 = 71 \text{ Days*}$$

Standard deduction for part-year DC residents. Adjust your standard deduction to reflect the number of months you were a DC resident. Complete Calculation C on page 26.

Itemized deductions for part-year DC residents. Effective January 1, 2011, DC Official Code §47-1803.03 (b-4) provides that certain DC itemized deductions of DC taxpayers with over \$200,000 of DC AGI (\$100,000 for a separate return filed by a married individual) will be limited. Reduce the DC itemized deduction amount by 5% of DC AGI in excess of \$200,000 (\$100,000 for a separate return filed by a married individual). The itemized deductions that are not subject to the 5% limitation are medical and dental expenses, expenses incurred in the production of investment interest and casualty or theft loss deduction.

If your DC deductions are limited and you were a part-year DC resident, complete Calculation D on page 26.

Credit for child and dependent care expenses for part-year DC residents. Complete the DC Form D-2441 and enter the amount from Line 5 on Line 19 of the D-40. Attach a copy of your DC Form D-2441.

Do not include income tax withheld for other states in the DC tax withheld, Line 26, D-40.

Income Information Section

- Copy Line a through d from the appropriate lines on the federal return. Do not recalculate any amounts or totals.
- Not all items will apply to you. Fill in only those that do. If the amount is zero, leave the line blank.
- If you had a loss for Lines b, c, d, 3, 6, 14 or 20, fill in the "Fill in if loss" oval to indicate that the figure entered is a negative one. Do not enter a minus sign or brackets in the boxes.

Line a Wages, salaries, unemployment compensation, and/or tips Enter the amount from your federal 1040, 1040NR, or 1040NR-EZ plus any unemployment compensation received.

All unemployment compensation received in 2018 is taxable.

Line b Business income or loss

If you had gross business/self-employment income from DC sources or more than \$12,000 from an unincorporated business or business activity, see the instructions for D-30, Unincorporated Franchise Tax Return, to see if you are required to file that return. If you are, do not include the income here, but report it on your D-30 return instead.

Line c Capital gains or loss

Enter the amount from your 1040 or 1040NR. The maximum allowable annual capital loss claim is \$3000 (\$1500 if married or registered domestic partner filing separately).

If you had farm income or loss, enter on Line c the amount on Line 18 of your 1040 or Line 19 of your 1040NR in the amount entered on Line c. If a loss, fill in the oval.

For DC tax purposes, upon disposing of an asset not fully depreciated, compute the capital gain/loss reported on your federal return for the year of disposition excluding any bonus depreciation.

Line d Rental real estate, royalties, S corporations, trusts, etc Enter the amount from your 1040 or 1040NR. If you had gross income, from DC sources, of more than \$12,000 from a unincorporated business or business activity, including rents and royalties, do not include on D-40. You are required to file a D-30 return. File a DC Form D-30, Unincorporated Franchise Tax Return if capital is a material income producing factor. An S Corporation must file a D-20, Corporate Franchise Tax Return.

a Total itemized deductions from Form 1040, Schedule A, Line 17, or Form 1040NR, Schedule A, Line 8.	а
b Total state and local tax deductions. Enter the amount from your Form 1040, Schedule A, Line 7, or Form 1040NR, Schedule A, Line 1b.	b
c Subtract Line b from Line a.	С
d State and local real estate tax from Form 1040, Schedule A, Line 5b.	d
e Other taxes from Form 1040, Schedule A, Line 6.	е
f DC itemized deductions. Add Lines c, d, and e. If your District Adjusted Gross Income (AGI) is equal to or less than \$200,000 (\$100,000 if married filing separately) stop here and enter this amount on Line 16 of the D-40 form.	f
Note: If your District AGI is greater than \$200,000 (\$100,000 if Married filing separately) continue below to determine the allowable itemized deductions	
g Enter the sum of Form 1040, Schedule A, Lines 4, 9 and 15	g
h Subtract amount on Line g from Line f.	h
Enter the amount of DC adjusted gross income.	i
Enter \$200,000 (\$100,000 if married filing separately).	j
k Subtract amount on Line j from Line i.	k
Multiply amount on Line k by 5%.	1
m Subtract amount on Line I from amount on Line h (if < 0 , enter 0).	m
n Add the amounts on Lines g and m (enter this on Line 16 of the D-40).	n

Computation of DC Gross and Adjusted Gross Income

Line 3 Federal adjusted gross income

Enter the amount from 1040, 1040NR, or 1040NR-EZ. Include your taxable portion of pension/annuity in your federal adjusted gross income. NOTE: Any grants and stipends received by certain DC public or charter school teachers under the Housing Support for Teachers Act of 2007 are subject to both federal and DC income tax.

Additions to DC Income

Line 4 Franchise Tax

Enter any franchise tax deducted on a federal business tax return, from federal Forms 1065 or 1120S.

Line 5 Other additions from DC Schedule I

Enter the amount from Line 8 of Calculation A, Schedule I.

Line 6 Add Lines 3, 4 and 5

Add federal adjusted gross income, franchise tax deducted and additions to DC income. Fill in oval if loss.

Subtractions from DC Income

Line 7 Income received during period of non-residence

For each type of income reported on your federal 1040, determine the amount you received when you resided in DC. Subtract that amount from your total income and enter the results on Line 7.

Line 8 Taxable refunds, credits or offset of state and local income tax Enter the amount from your 1040 or 1040NR.

Line 9 Taxable amount of social security and tier 1 railroad retirementEnter the amount from 1040.

Line 10 Income reported and taxed this year on a DC franchise or fiduciary return (D-20, D-30 or D-41)

If the income reported on your 1040 included income reported and taxed on a DC franchise or DC fiduciary return, enter that amount here. Provide the taxpayer identification number (TIN) and your share of the income reported. Refer to General Instructions, page 10 regarding TINs. Include the TIN on page 2 of the Schedule S.

Line 11 DC and federal government survivor benefits

If you are an annuitant's survivor and 62 years of age or older as of December 31, 2018, enter the total survivor benefits (do not include Social Security survivor benefits).

Line 12 Other subtractions from DC Schedule I

DC Adjusted Gross Income

Line 14 DC adjusted gross income

Line 6 minus Line 13.

Calculation I/Tax Rate Schedule

If your taxable income from D-40, Line 17 is:

Not over \$10,000 4% of the taxable income

 Over \$10,000 but not over \$40,000
 \$400, plus 6% of the excess over \$10,000

 Over \$40,000 but not over \$60,000
 \$2,200, plus 6.5% of the excess over \$40,000

 Over \$60,000 but not over \$350,000
 \$3,500, plus 8.5% of the excess over \$60,000

 Over \$350,000 but not over \$1,000,000
 \$28,150, plus 8.75% of the excess above

\$350,000

Over \$1,000,000 \$85,025, plus 8.95% of the excess above

\$1,000,000

DC Taxable Income

Line 15 Deduction type

Indicate which type of deduction (itemized or standard) you are taking by filling in the appropriate oval. You must take the same type of deduction on your DC return as you took on your federal return.

Line 16 DC deduction amount

Enter the amount from your federal return.

<u>Standard deduction.</u> Reference page 12 of the General Instructions. Part-year DC residents, reference page 27.

<u>Itemized deductions.</u> Do not copy the amount from your federal return. Use Calculation D if you are a part-year DC resident, or Calculation F if you are a full-year DC resident. DC does not allow a deduction for state and local income taxes. You can deduct your entire state and local real estate taxes.

If your DC AGI is \$200,000 or less, complete Calculation F on page 28. DC income taxes paid are not deductible on your DC return. Therefore, reduce your federal itemized deductions amount by those taxes before entering the total on your DC return.

Effective January 1, 2011, DC Official Code §47-1803.03 (b-4) provides that certain DC itemized deductions of DC taxpayers with over \$200,000 of DC AGI (\$100,000 for a separate return filed by a married individual) will be limited. Reduce the DC itemized deduction amount by 5% of DC AGI in excess of \$200,000 (\$100,000 for a separate return filed by a married individual). The itemized deductions that are not subject to the 5% limitation are medical and dental expenses, expenses incurred in the production of investment interest and casualty or theft loss deduction.

If your DC deductions are limited, complete Calculation F on page 28.

Line 17 DC taxable income

Subtract Line 16 from Line 14. Enter the result, if a loss, fill in the oval.

Line 18 Tax

If Line 20 is \$100,000 or less, use the tax tables on pages 65-74 to determine your tax. If Line 20 is more than \$100,000, use Calculation I on this page to determine your tax.

Married or registered domestic partners filing separately on the same return - Before completing Calculation J, the tax computation, on Schedule S, you must determine each person's separate federal AGI, additions to income, subtractions from income, and deductions. You must combine the separate amounts for each person before making entries on Lines 19-30 of the D-40.

DC tax, credits, and payments

The credits claimed on Lines 19 and 20 are non-refundable, which means they can reduce the taxes you owe, but they will not result in a tax refund. The credits you claim on Lines 23d or 23e, 24 and 25 are refundable credits, which means if these credits plus any tax payments are greater than your total tax due, you may receive a refund.

Line 19 Credit for child and dependent care expenses

Do not claim this credit if your filing status is married filing separately. If your status is married or registered domestic partner filing separately on the same return, you may claim the credit and divide it between spouses/ registered domestic partners any way you wish.

If you were a full-year DC resident, to figure your DC credit, multiply by .32, the amount from federal Form 2441, Line 9. Enter the result on Line 19 of the D-40. (Do not use the DC Form D-2441.)

If you were a part-year resident, see the instructions on page 27.

If you were eligible for the Child and Dependent Care Credit but did not claim it for federal purposes, complete the federal Form 2441, multiply the result by .32 and claim the DC credit for child and dependent care expenses.

Line 20 Non-refundable credits from DC Schedule U

This entry is the total of non-refundable amounts from DC Schedule U, Part 1a, Line 7.

Line 21 Total non-refundable credits

Add Lines 19 and 20.

Line 22 Total tax

Subtract Line 21 from Line 18. If Line 18 is less than Line 21, leave Line 22 blank.

Line 23 DC EITC

Refer to General Instructions, page 12.

Line 23a Qualified EITC children

Refer to General Instructions, page 12.

Line 23b Enter your earned income amount.

Line 23c Enter your federal earned income credit (for taxpayers with qualifying children only).

Line 23d Multiply federal EIC x.40 and enter result (for taxpayers with qualifying children only).

Line 23e For filers without qualifying children, use the DC Earned Income Tax Credit Worksheet For Filers Without a Qualifying Child to determine your DC EITC and enter result.

Line 24 Property tax credit

If you filed a DC Schedule H, Homeowner and Renter Property Tax Credit, enter the amount from the appropriate Line (6 or 10). See the instructions in this booklet for assistance in completing Schedule H. If you are filing a D-40 and Schedule H, attach Schedule H to your D-40.

Line 25 Refundable credits from DC Schedule U

Complete Schedule U, Part 1b. Attach Schedule U to your D-40. See Schedule N, DC Non-Custodial Parent EITC Claim, to determine if you are eligible to claim this credit. If you complete a Schedule N, attach it to your D-40.

Line 26 DC income tax withheld

Add the amount of DC income tax withheld as shown on your applicable 2018 federal Forms W-2 and 1099 that show DC tax withheld.

Line 27 2018 Estimated income tax payments and amount applied from 2017 return

Enter the total of your 2018 DC estimated income tax payments and any amount applied from your 2017 return as a carry forward. If you are filing separate returns and paid estimated income tax payments, you and your spouse/registered domestic partner must divide the payments according to which spouse/registered domestic partner paid them. You cannot arbitrarily allocate the estimated payments between you.

Line 28 Tax paid with extension of time to file

If you filed Form FR-127, Extension of Time to file a DC Income Tax Return, enter the amount you paid with the FR-127.

Line 29 Tax paid with original return if this is an amended return

Line 30 If this is an amended 2018 return, enter refunds requested with original 2018 D-40 return.

Line 31 Total payments and refundable credits

Add Lines 23d or 23e through Line 29. Do not include Line 30.

Line 32 Tax due

Subtract Line 31 from Line 22.

Line 33 Amount overpaid

Subtract Line 22 from Line 31.

Line 34 Amount to be applied to your 2019 estimated tax

Line 35 Underpayment interest

Fill in the oval if Form D-2210 is attached.

D-2210:Underpayment of Estimated Income Tax By Individuals

You may use this form to calculate your underpayment interest when submitting your D-40 form. If you do, fill in the oval, attach it to your tax return and enter the interest amount on Line 35 of the D-40. If you do not wish to calculate the interest, the Office of Tax and Revenue (OTR) will do it when your return is processed and will notify you of the amount due. You may also complete this form if you believe the interest assessed by OTR for underpayment of estimated income tax is incorrect.

Line 36 Contribution amount from Schedule U, Part II, Line 5

or 6. (Cannot exceed refund amount on Line 38.) Reference General Instructions, page 17.

Line 37 Total amount due

Add Lines 32, 35 and 36.

You must pay this amount in full with your return. See page 8 for payment options under General Instructions.

If you wish to contribute and you are not due a refund or do not owe additional tax, please enter the total contribution amount on Line 36. Make your payment payable to the DC Treasurer and include it with your return.

Line 38 Net Refund

Subtract total of Lines 34, 35 and 36 from Line 33.

Be sure to use the PO Box 96145 mail label from the back flap of the return envelope when mailing your return, requesting a refund.

If you answer yes to the question, "Will this refund go to an account outside of the U.S.", you will be issued a paper check in lieu of direct deposit. See page 17 of the General Instructions.

Line 39 Injured spouse protection

Fill in the oval if either spouse is claiming injured spouse protection, and attach Form DC-8379 (Injured Spouse Allocation)

Key website resources

DC Official Code

www.lexisnexis.com/hottopics/dccode/

DC Regulations

www.dcregs.dc.gov/

DC Tax Forms/Publications

MyTax.DC.gov

Mailing Address for Returns

MyTax.DC.gov

Electronic Funds Transfer (EFT) Guide

MyTax.DC.gov

NACHA Guidelines


www.nacha.org/

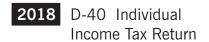
Social Security Administration

www.ssa.gov/

Internal Revenue Service

www.irs.gov






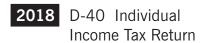


Important: Print in CAPITAL letters using black ink.

▲		rsonal information rtelephone number		FICIAL USE ONLY endor ID#0000
N BACK	You	r taxpayer identification number (TIN) and Date of Birth (MMDDYYYY) Spouse's/registered domes	stic partner's TIN and Date of Birth (MM	DDYYYY)
FFI	Vou	r first name M.I. Last name		
PER I	100	M.I. East liaile		Fill in if Deceased
IN UP	Spo	use's/registered domestic partner's first name M.I. Last name		
ENTS				
COM	Hon	ne address (number, street and suite/apartment number if applicable)		
ER DO				
E OTH	City	State	Zip Code +4	
STAPLE OTHER DOCUMENTS IN UPPER LEFT IN	Oity		Zip Gode 14	
Г	Filir	ng status Single, Married filing jointly, Married filing separately,	Dependent claimed by someon	no olco
	1	Fill in only one: Married filing separately on same return Enter combined amounts for		ic cisc
RE		Registered domestic partners filing jointly or filing separately or	on same return	
TS HE		Head of household Enter qualifying dependent and/or non-dependen		
EMEN	2	Qualifying widow(er) with dependent child Enter qualifying dependent in If you are: Part-year resident in DC from (MMDDYYYY)		instructions.
STATI	_	Complete your federal return first – Enter your dependents' inform		
-DING	Inco	Round cents to nearest	dollar. If amount is zero, leave line blank; enter amount and fill in oval.	
IN HO	а	Wages, salaries, unemployment compensation and/or tips, see instructions.	.00	
R WI	b	Business income or loss, see instructions. Fill in if loss b	.00	
OTHE	С	Capital gain (or loss).	00	
STAPLE W-2s AND ANY OTHER WITHHOLDING STATEMENTS HERE	d	Rental real estate, royalties, partnerships, etc. Fill in if loss O d \$.00	
s ANE	Con	nputation of DC Gross and Adjusted Gross Income		
E W-2	3	Federal adjusted gross income. From adjusted gross income lines on federal	3 \$.00
STAPL	Λ -1 -	Forms 1040, 1040NR or 1040NR-EZ.		
		litions to DC Income	A C	.00
	4	Franchise tax deducted on federal forms, see instructions.	4 \$.00
	5	Other additions from DC Schedule I, Calculation A, Line 8. Add Lines 3, 4 and 5. Fill in if loss	5 \$ 6	.00
	6	Add Lilles 5, 4 alid 5.	6 \$.00
		tractions from DC Income		00
	7	Part year residents, enter income received during period of nonresidence, see instructions.		.00
	8	Taxable refunds, credits or offsets of state and local income tax.	8 \$.00
	9	Taxable amount of social security and tier 1 railroad retirement	9 \$.00
	10	Income reported and taxed this year on a DC franchise or fiduciary return.	10 \$.00
	11	DC and federal government survivor benefits, see instructions.	11 \$.00
	12	Other subtractions from DC Schedule I, Calculation B, Line 16.	12 \$.00
	13	Total subtractions from DC income, Lines 7-12.	13 \$	
	14	DC adjusted gross income, Line 6 minus Line 13.	14 \$.00

	-40 PAGE 2 ter your last name.				
En	ter your TIN 1 8 0 4				
15	Deduction type. Take the same type as you took on your federal return. Fill in which type: Standard Or	temized See instructions for amount to enter on Lin	ne 16.		
16	DC deduction amount. For amount to enter, see instructions.	16 \$	00		
17	DC taxable income. Subtract Line 16 from Line 14 Fill in if loss	17 \$	00		
18	Tax. If Line 17 is \$100,000 or less, use tax tables to find the tax, if more, use Calculation I in instructions.	10 (00		
	Fill in if filing separately on same return. Complete Calculation J on Schedule S.	18 \$	00		
19	Credit for child and dependent care expenses .00 X .32 Enter result > From federal Form 2441; if part-year DC resident, from Line 5, DC Form 2441	19 \$.00		
20	Non-refundable credits from DC Schedule U, Part 1a, Line 7. Attach Schedule U.	20 \$	00		
21	Total non-refundable credits. Add Line 19 and Line 20.	21 \$	00		
22	Total tax. Subtract Line 21 from Line 18. If Line 18 is less than Line 21 leave Line 22 blank.	22 \$	00		
23	DC Earned Income Tax Credit				
23	a Enter the number of qualified EITC children. 23b Enter earned income amount	23b \$	00		
		23d \$	00		
22	o For filers without qualifying children	23e \$	00		
ents	Property Tax Credit. From your DC Schedule H; attach a copy.	24 \$	00		
payments 52 52 53	Defundable gradita from DC Cabadula II. Part 16 Line 2 Aug 10 1 1 1				
g 20	Refundable credits from DC Schedule U, Part 1b, Line 3. Attach Schedule U.	25 \$	00		
credit and 27	DC income tax withheld shown on Forms W-2 and 1099. Attach these forms.	26 \$	00		
		27 \$	00		
tax, 28	Tax paid with Form FR-127 Extension of Time to File.	28 \$	00		
S 29	If this is an amended 2018 return, enter payments made with original 2018 D-40 return.	29 \$.00		
30 31	If this is an amended 2018 return, enter refunds requested with original 2018 D-40 return.	30 \$.00		
32	Total payments and refundable credits. Add Line 23d or 23e through Line 29. (Do not include Line 30). Tax Due. Subtract Line 31 from Line 22.	31 \$ 32 \$	00		
33		33 \$	00		
34	Amount to be applied to your 2019 estimated tax.	34 \$	00		
35	Underpayment Interest. Fill in the oval and attach Form D-2210.	35 \$	00		
36		36 \$	00		
37	Total Amount Due. Add Lines 32, 35 and 36.	37 \$	00		
38	Net Refund. Subtract total of Lines 34, 35 and 36 from Line 33. Will this refund go to an account outside the U.S.? Yes No See instructions.	38 \$	00		
39	Fill in if either spouse is claiming injured spouse protection. You must attach Form DC-837	9.			
	rund Options: For information on the tax refund card and program limitations, see instructions or visit our				
Ma	ark <u>one</u> refund choice: Direct deposit or Reliacard (See instructions) or Paper check				
Dir	Direct Deposit. To have your refund deposited to your checking or savings account, fill in oval and enter bank routing and account numbers. See instructions. Routing Number Account Number				
Thir		ne number of that person. See instructions.			
	gnee's name Phone number				
_	nature Under penalties of law, I declare that I have examined this return and, to the best of my knowledge, it is correct. Declaration of paid presignature Date Preparer's signature	eparer is based on information available to the preparer. Date			
Spou	se's/registered domestic partner's signature if filing jointly or separately on same return Date Preparer's Tax Identification Number (PTIN) PTIN telephone number			





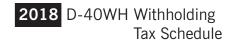


Important: Print in CAPITAL letters using black ink.

▲		rsonal information rtelephone number		FICIAL USE ONLY endor ID#0000
STAPLE OTHER DOCUMENTS IN UPPER LEFT IN BACK	You	r taxpayer identification number (TIN) and Date of Birth (MMDDYYYY) Spouse's/registered domes	stic partner's TIN and Date of Birth (MM	DDYYYY)
	Vou	r first name M.I. Last name		
	100	M.I. East liaile		Fill in if Deceased
IN UP	Spo	use's/registered domestic partner's first name M.I. Last name		
ENTS				
COM	Hon	ne address (number, street and suite/apartment number if applicable)		
ER DO				
E OTH	City	State	Zip Code +4	
STAPL	Oity		Zip Gode 14	
Г	Filir	ng status Single, Married filing jointly, Married filing separately,	Dependent claimed by someon	no olco
	1	Fill in only one: Married filing separately on same return Enter combined amounts for		ic cisc
RE		Registered domestic partners filing jointly or filing separately or	on same return	
TS HE		Head of household Enter qualifying dependent and/or non-dependen		
EMEN	2	Qualifying widow(er) with dependent child Enter qualifying dependent in If you are: Part-year resident in DC from (MMDDYYYY)		instructions.
STATI	_	Complete your federal return first – Enter your dependents' inform		
STAPLE W-2s AND ANY OTHER WITHHOLDING STATEMENTS HERE	Inco	Round cents to nearest	dollar. If amount is zero, leave line blank; enter amount and fill in oval.	
I H H H	а	Wages, salaries, unemployment compensation and/or tips, see instructions.	.00	
R WI	b	Business income or loss, see instructions. Fill in if loss b	.00	
OTHE	С	Capital gain (or loss).	00	
) ANY	d	Rental real estate, royalties, partnerships, etc. Fill in if loss O d \$.00	
s ANE	Con	nputation of DC Gross and Adjusted Gross Income		
E W-2	3	Federal adjusted gross income. From adjusted gross income lines on federal	3 \$.00
STAPL	Λ -1 -	Forms 1040, 1040NR or 1040NR-EZ.		
		litions to DC Income	A C	.00
	4	Franchise tax deducted on federal forms, see instructions.	4 \$.00
	5	Other additions from DC Schedule I, Calculation A, Line 8. Add Lines 3, 4 and 5. Fill in if loss	5 \$ 6	.00
	6	Add Lilles 5, 4 alid 5.	6 \$.00
		tractions from DC Income		00
	7	Part year residents, enter income received during period of nonresidence, see instructions.		.00
	8	Taxable refunds, credits or offsets of state and local income tax.	8 \$.00
	9	Taxable amount of social security and tier 1 railroad retirement	9 \$.00
	10	Income reported and taxed this year on a DC franchise or fiduciary return.	10 \$.00
	11	DC and federal government survivor benefits, see instructions.	11 \$.00
	12	Other subtractions from DC Schedule I, Calculation B, Line 16.	12 \$.00
	13	Total subtractions from DC income, Lines 7-12.	13 \$	
	14	DC adjusted gross income, Line 6 minus Line 13.	14 \$.00

	-40 PAGE 2 ter your last name.				
En	ter your TIN 1 8 0 4				
15	Deduction type. Take the same type as you took on your federal return. Fill in which type: Standard Or	temized See instructions for amount to enter on Lin	ne 16.		
16	DC deduction amount. For amount to enter, see instructions.	16 \$	00		
17	DC taxable income. Subtract Line 16 from Line 14 Fill in if loss	17 \$	00		
18	Tax. If Line 17 is \$100,000 or less, use tax tables to find the tax, if more, use Calculation I in instructions.	10 (00		
	Fill in if filing separately on same return. Complete Calculation J on Schedule S.	18 \$	00		
19	Credit for child and dependent care expenses .00 X .32 Enter result > From federal Form 2441; if part-year DC resident, from Line 5, DC Form 2441	19 \$.00		
20	Non-refundable credits from DC Schedule U, Part 1a, Line 7. Attach Schedule U.	20 \$	00		
21	Total non-refundable credits. Add Line 19 and Line 20.	21 \$	00		
22	Total tax. Subtract Line 21 from Line 18. If Line 18 is less than Line 21 leave Line 22 blank.	22 \$	00		
23	DC Earned Income Tax Credit				
23	a Enter the number of qualified EITC children. 23b Enter earned income amount	23b \$	00		
		23d \$	00		
22	o For filers without qualifying children	23e \$	00		
ents	Property Tax Credit. From your DC Schedule H; attach a copy.	24 \$	00		
payments 52 52 53	Defundable gradita from DC Cabadula II. Part 16 Line 2 Aug 10 1 1 1				
g 20	Refundable credits from DC Schedule U, Part 1b, Line 3. Attach Schedule U.	25 \$	00		
credit and 27	DC income tax withheld shown on Forms W-2 and 1099. Attach these forms.	26 \$	00		
		27 \$	00		
tax, 28	Tax paid with Form FR-127 Extension of Time to File.	28 \$	00		
S 29	If this is an amended 2018 return, enter payments made with original 2018 D-40 return.	29 \$.00		
30 31	If this is an amended 2018 return, enter refunds requested with original 2018 D-40 return.	30 \$.00		
32	Total payments and refundable credits. Add Line 23d or 23e through Line 29. (Do not include Line 30). Tax Due. Subtract Line 31 from Line 22.	31 \$ 32 \$	00		
33		33 \$	00		
34	Amount to be applied to your 2019 estimated tax.	34 \$	00		
35	Underpayment Interest. Fill in the oval and attach Form D-2210.	35 \$	00		
36		36 \$	00		
37	Total Amount Due. Add Lines 32, 35 and 36.	37 \$	00		
38	Net Refund. Subtract total of Lines 34, 35 and 36 from Line 33. Will this refund go to an account outside the U.S.? Yes No See instructions.	38 \$	00		
39	Fill in if either spouse is claiming injured spouse protection. You must attach Form DC-837	9.			
	rund Options: For information on the tax refund card and program limitations, see instructions or visit our				
Ma	ark <u>one</u> refund choice: Direct deposit or Reliacard (See instructions) or Paper check				
Dir	Direct Deposit. To have your refund deposited to your checking or savings account, fill in oval and enter bank routing and account numbers. See instructions. Routing Number Account Number				
Thir		ne number of that person. See instructions.			
	gnee's name Phone number				
_	nature Under penalties of law, I declare that I have examined this return and, to the best of my knowledge, it is correct. Declaration of paid presignature Date Preparer's signature	eparer is based on information available to the preparer. Date			
Spou	se's/registered domestic partner's signature if filing jointly or separately on same return Date Preparer's Tax Identification Number (PTIN) PTIN telephone number			







Enter DC withholding information below. Attach Forms W-2 and/or 1099 to Form D-40 or D-40EZ

THIS FORM MUST BE FILED IN ORDER TO RECEIVE CREDIT FOR TAX WITHHELD

Important: Print in CAPITAL letters using black ink.		official use only Vendor ID#0000
Primary last name shown on Form D-40 or D-40EZ	Taxpayer Idei	ntification Number (TIN)
1 A - Employer or Payor Information	B - Employee or Taxpayer Information	C - DC Tax Withheld
Employer ID or Payor ID from W-2 or 1099	Name	DC Withholding from Box #17 of W-2 or the appropriate box from 1099
Employer or Payor Name	Taxpayer Identification Number	Check the appropriate box
Address	Income Subject to DC Withholding	W-2 1099
City State Zip Code + 4	from Box #1 of W-2 or the appropriate box from 1099	Enter State Abbreviation from Box #15 of W-2 or the appropriate box from 1099
		Enter DC Withholding Only
2 A - Employer or Payor Information	B - Employee or Taxpayer Information	C - DC Tax Withheld
Employer ID or Payor ID from W-2 or 1099 Employer or Payor Name	Name Taxpayer Identification Number	DC Withholding from Box #17 of W-2 or the appropriate box from 1099 Check the appropriate box
Address City State Zip Code + 4	Income Subject to DC Withholding from Box #1 of W-2 or the appropriate box from 1099	W-2 1099 Enter State Abbreviation from Box #15 of W-2 or the appropriate box from 1099
		Enter DC Withholding Only
3 A - Employer or Payor Information	B - Employee or Taxpayer Information	C - DC Tax Withheld
Employer ID or Payor ID from W-2 or 1099 Employer or Payor Name Address City	Name Taxpayer Identification Number Income Subject to DC Withholding from Box #1 of W-2 or the appropriate box from 1099	DC Withholding from Box #17 of W-2 or the appropriate box from 1099 Check the appropriate box W-2 1099 Enter State Abbreviation from Box #15 of W-2 or the
State Zip Code + 4	- Tree from the control of the contr	appropriate box from 1099 Enter DC Withholding Only
		Enter DC Withholding Only
Total DC tax withheld from collifyou have DC withholding on multiple pagand enter the GRAND total on Form D-40E.	es, add the totals together	. \$.00

Revised 09/18 File order 3a

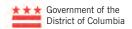
	10	\ A / I		\Box	GF	_
11-/	411	\/\/	-	$P \Delta$	(-	- 2

Last name and TIN



4 A - Employer or Payor Information	B - Employee or Taxpayer Information	C - DC Tax Withheld
Employer ID or Payor ID from W-2 or 1099 Employer or Payor Name Address City State Zip Code + 4	Name Taxpayer Identification Number Income Subject to DC Withholding from Box #1 of W-2 or the appropriate box from 1099	DC Withholding from Box #17 of W-2 or the appropriate box from 1099 Check the appropriate box W-2 1099 Enter State Abbreviation from Box #15 of W-2 or the appropriate box from 1099 Enter DC Withholding Only
5 A - Employer or Payor Information	B - Employee or Taxpayer Information	C - DC Tax Withheld
Employer ID or Payor ID from W-2 or 1099 Employer or Payor Name Address City State Zip Code + 4	Name Taxpayer Identification Number Income Subject to DC Withholding from Box #1 of W-2 or the appropriate box from 1099	DC Withholding from Box #17 of W-2 or the appropriate box from 1099 Check the appropriate box W-2 1099 Enter State Abbreviation from Box #15 of W-2 or the appropriate box from 1099 Enter DC Withholding Only
6 A - Employer or Payor Information	B - Employee or Taxpayer Information	C - DC Tax Withheld
Employer ID or Payor ID from W-2 or 1099 Employer or Payor Name Address City State Zip Code + 4	Name Taxpayer Identification Number Income Subject to DC Withholding from Box #1 of W-2 or the appropriate box from 1099	DC Withholding from Box #17 of W-2 or the appropriate box from 1099 Check the appropriate box W-2 1099 Enter State Abbreviation from Box #15 of W-2 or the appropriate box from 1099
State Zip Code 1 4		Enter DC Withholding Only
Total DC tax withheld from col If you have DC withholding on multiple pag and enter the GRAND total on Form D-40E	umn C aboveges, add the totals together Z, Line 9 or D-40, Line 26.	\$ 00

Revised 09/18 File order 4a



Unless instructed otherwise -

Print in CAPITAL letters using black ink.

SCHEDULE S Supplemental Information and Dependents

If you fill in any part of this schedule, attach it to your D-40.




OFFICIAL USE ONLY Vendor ID#0000

Enter your last name			Enter your TIN
Dependents <u>If you have more than 8</u>	dependents, list them or	an attac	hment.
First name		M.I.	Last Name
This hame			East Hame
Taxpayer identification number	Relationship		Date of Birth (MMDDYYYY)
First name		M.I.	Last Name
Taxpayer identification number	Relationship		Date of Birth (MMDDYYYY)
First name		M.I.	Last Name
Taxpayer identification number	Relationship		Date of Birth (MMDDYYYY)
First name		M.I.	Last Name
Taxpayer identification number	Relationship		Date of Birth (MMDDYYYY)
First name		M.I.	Last Name
Taxpayer identification number	Relationship		Date of Birth (MMDDYYYY)
First name		M.I.	Last Name
Taxpayer identification number	Relationship		Date of Birth (MMDDYYYY)
First name		M.I.	Last Name
Taxpayer identification number	Relationship		Date of Birth (MMDDYYYY)
First name		M.I.	Last Name
Taxpayer identification number	Relationship		Date of Birth (MMDDYYYY)
Head of household filers TIN of c	qualifying non-dependent pers	son	Date of Birth of qualifying non-dependent person (MMDDYYYY)
Do not enter your information			
First name of qualifying non-dependent per	rson	M.I.	Last Name
That hame of qualifying non-dependent per		141.1.	Lustriano

Last name and TIN



C	Calculation G-1 Computation of Standard Deduction	
а	Basic standard deduction amount. See instructions.	a \$.00
b	Enter 1 if you are age 65 or over	b
С	Enter 1 if you are blind	С
d	Enter 1 if married or registered domestic partner filing jointly or filing separately on same return and your spouse or registered domestic partner is 65 or over	d
е	Enter 1 if married or registered domestic partner filing jointly or filing separately on same return and your spouse or registered domestic partner is blind	е
f	Total number of additions to standard deductions. Add Lines b through e.	f
g	Additional standard deduction amount. Multiply \$1,300 (\$1,600 if single or head of household) by number on Line f.	g \$.00
h	Total standard deduction. Add Lines a and g, enter here and on D-40, Line 16.	h \$.00
i	Total number of dependents	i
(Calculation J Tax computation for married or registered domestic partners filing separately on the same	DC return.
E	Enter separate amounts in each column. Combine amounts on Line I. You Your sp	oouse/registered domestic partner
8	Fill in if loss a \$.00 \$ solution of federal adjusted gross income. Fill in if loss a \$.00 \$ solution of federal adjusted gross income. Registered domestic partners should enter the federal AGI reported on their separate federal returns.	.00
t	Total additions to federal adjusted gross income. Enter each person's portion of additions entered on D-40, Lines 4 and 5.	.00
(c Add Lines a and b. Fill in if loss C \$.00 S	.00
(d Total subtractions from federal adjusted gross income. Enter each person's portion of subtractions entered on D-40, Line 13.	.00
e	e DC adjusted gross income. Subtract Line d from Line c. Fill in if loss e \$.00 • \$.00
f	Deduction amount. Enter each person's portion of the amount entered on D-40, Line 16. (You may allocate this amount as you wish.)	.00
٤	g Taxable income. Subtract Line f from Line e. Fill in if loss g \$.00
ŀ	Tax. If Line g is \$100,000 or less, use tax tables.	.00
	If more than \$100,000, use Calculation i in instructions.	0.0
i	Add the amounts on Line h, enter here and on D-40, Line 18	00 _{Total tax}
l	List TINs associated with Income reported and taxed on Franchise and Fiduciary Returns for the amount listed	on D-40, Line 10.
	a b c	
	d e f	
	g h i i	



Unless instructed otherwise -

Print in CAPITAL letters using black ink.

SCHEDULE S Supplemental Information and Dependents

If you fill in any part of this schedule, attach it to your D-40.



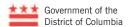
OFFICIAL USE ONLY Vendor ID#0000

Enter your last name			Enter your TIN
Dependents <u>If you have more than 8</u>	dependents, list them or	an attac	hment.
First name		M.I.	Last Name
This hame			East Hame
Taxpayer identification number	Relationship		Date of Birth (MMDDYYYY)
First name		M.I.	Last Name
Taxpayer identification number	Relationship		Date of Birth (MMDDYYYY)
First name		M.I.	Last Name
Taxpayer identification number	Relationship		Date of Birth (MMDDYYYY)
First name		M.I.	Last Name
Taxpayer identification number	Relationship		Date of Birth (MMDDYYYY)
First name		M.I.	Last Name
Taxpayer identification number	Relationship		Date of Birth (MMDDYYYY)
First name		M.I.	Last Name
Taxpayer identification number	Relationship		Date of Birth (MMDDYYYY)
First name		M.I.	Last Name
Taxpayer identification number	Relationship		Date of Birth (MMDDYYYY)
First name		M.I.	Last Name
Taxpayer identification number	Relationship		Date of Birth (MMDDYYYY)
Head of household filers TIN of c	qualifying non-dependent pers	son	Date of Birth of qualifying non-dependent person (MMDDYYYY)
Do not enter your information			
First name of qualifying non-dependent per	rson	M.I.	Last Name
That hame of qualifying non-dependent per		141.1.	Lustriano

Last name and TIN



C	Calculation G-1 Computation of Standard Deduction	
а	Basic standard deduction amount. See instructions.	a \$.00
b	Enter 1 if you are age 65 or over	b
С	Enter 1 if you are blind	С
d	Enter 1 if married or registered domestic partner filing jointly or filing separately on same return and your spouse or registered domestic partner is 65 or over	d
е	Enter 1 if married or registered domestic partner filing jointly or filing separately on same return and your spouse or registered domestic partner is blind	е
f	Total number of additions to standard deductions. Add Lines b through e.	f
g	Additional standard deduction amount. Multiply \$1,300 (\$1,600 if single or head of household) by number on Line f.	g \$.00
h	Total standard deduction. Add Lines a and g, enter here and on D-40, Line 16.	h \$.00
i	Total number of dependents	i
(Calculation J Tax computation for married or registered domestic partners filing separately on the same	DC return.
E	Enter separate amounts in each column. Combine amounts on Line I. You Your sp	oouse/registered domestic partner
8	Fill in if loss a \$.00 \$ solution of federal adjusted gross income. Fill in if loss a \$.00 \$ solution of federal adjusted gross income. Registered domestic partners should enter the federal AGI reported on their separate federal returns.	.00
t	Total additions to federal adjusted gross income. Enter each person's portion of additions entered on D-40, Lines 4 and 5.	.00
(c Add Lines a and b. Fill in if loss C \$.00 S	.00
(d Total subtractions from federal adjusted gross income. Enter each person's portion of subtractions entered on D-40, Line 13.	.00
e	e DC adjusted gross income. Subtract Line d from Line c. Fill in if loss e \$.00 • \$.00
f	Deduction amount. Enter each person's portion of the amount entered on D-40, Line 16. (You may allocate this amount as you wish.)	.00
٤	g Taxable income. Subtract Line f from Line e. Fill in if loss g \$.00
ŀ	Tax. If Line g is \$100,000 or less, use tax tables.	.00
	If more than \$100,000, use Calculation i in instructions.	0.0
i	Add the amounts on Line h, enter here and on D-40, Line 18	00 _{Total tax}
l	List TINs associated with Income reported and taxed on Franchise and Fiduciary Returns for the amount listed	on D-40, Line 10.
	a b c	
	d e f	
	g h i i	



2018 SCHEDULE H Homeowner and Renter Property Tax Credit

Important: Read eligibility requirements before completing.

Print in CAPITAL letters using black ink.	8 9 9 8 0 1 1 0 0 0 0			
Personal information Your daytime telephone number	icial use only Vendor ID#0000			
•	mestic partner's TIN and Date of Birth (MMDDYYYY)			
Your first name M.I. Last name				
Spouse's/registered domestic partner's first name M.I. Last name				
Mailing address (number, street and suite/apartment number if applicable)				
City State	Zip Code +4			
Address of DC property (number, street and suite/apartment number if applicable) for which you are claiming t	the credit if different from above			
Type of property for which you are claiming the credit. Fill in only one: House Apartment	Rooming house Condominium			
 Complete Section A or Section B, whichever applies. ◆ Do not claim this credit for a 	an exempt property owned by a government,			
a house of worship or a non-profit organization	Round cents to nearest dollar.			
Section A <u>Credit claim based on rent paid</u> 1 Federal adjusted gross income of the tax filing unit <i>From Line 32</i> , on page 2 (see instructions)	If amount is zero, leave line blank.			
2 Money from other sources used to pay rent not included in federal AGI:				
a. Source\$				
b. Source\$.00				
3 Rent paid by you on the property in 2018 \$.00 x.20	0 = 3 \$.00			
4 Property tax credit. Use the "Computing Your Property Tax Credit" worksheet.	4 \$.00			
5 Rent supplements received in 2018 by you or your landlord on your behalf.	5 \$.00			
6 Property tax credit. Subtract Line 5 from Line 4, D-40 filers enter here and on Line 24 of the D-40.	6 \$.00			
7 Landlord's name				
Landlord's address (number and street)	Apartment number			
Landlord's telephone no	number			
City State	Zip Code +4			
	Designation of the property dellary			
Section B <u>Credit claim based on real property tax paid</u> 8 Federal adjusted gross income of the tax filing unit (see instructions).	Round cents to nearest dollar. If amount is zero, leave line blank.			
From Line 32 on page 2.	8 \$.00			
9 DC real property tax paid by you on the property in 2018.	9 \$.00			
10 Property tax credit Use the "Computing Your Property Tax Credit" worksheet. Enter here and on Line 24 of the D-				
11 Enter information from your real property tax bill or assessment. If a section is blank on your property tax bill, leave it blank here.				
Square number Suffix number Lot number				

Revised 09/18 File order 5



Federal Adjusted Gross Income of the tax filing unit – Report the total AGI of your tax filing unit, including income subject to federal but not DC

			COLUMN A (YOU)	COLUMN B (SPOUSE/DP)	Enter on each line below the total amounts for all dependents
1	Wages, salaries, tips, etc.	1 \$	\$		\$
2	Taxable interest	2			
3	Ordinary Dividends	3			
4	Taxable refunds, credits, or offsets of state and local income taxes	4			
5	Alimony received	5			
6	Business Income Fill in if minus	6			
7	Capital gain Fill in if minus	7			
8	Other gains Fill in if minus	8			
9	IRA distributions: Taxable amount	9			
10	Pensions and annuities: Taxable amount	10			
11	Rental real estate, royalties, partnerships, S-Corp., trusts, etc. Fill in if minus	11			
12	Farm income Fill in if minus	12			
13	Unemployment compensation	13			
14	Social security benefits: Taxable amount	14			
15	Other taxable income. Attach separate sheet(s) Fill in if minus	15			
16	Add Lines 1 through 15 in each column. Fill in if minus	16			<u> </u>
17	Educator expenses	17			
18	Certain business expenses of reservists, performing artists, and fee-basis government officials	18			
19	Health savings account deduction	19			
20	Moving expenses for members of the armed forces. Attach fed. Form 3903	20			
21	Deductible part of self-employment tax	21			
22	Self-employed SEP, SIMPLE, and qualified plans	22			
23	Self-employed health insurance deduction	23			
24	Penalty on early withdrawal of savings	24			
25	Alimony paid	25			
26	IRA deduction	26			
27	Student loan interest deduction	27			
28	RESERVED	28			
29	RESERVED	29			
30	Add Lines 17 through 29 in each column	30			
	Subtract Line 30 from Line 16 Fill in if minus	31			
32	Total federal adjusted gross income. Add amounts entered on Line 31 and enter total here on Line 32 and on Section A, Line 1 or Section B	, Colun		if minus \$	
<u>F</u>	TANDALONE FILERS only, please complete the following "Refund Options: For information on the tax refund card and Mark one refund choice: Direct deposit or	progra			
[Direct Deposit. To have your refund deposited to your 🔘 checking	g or	savings account, fill in oval a	and enter bank routing and ac	count numbers. See instructions.
	Routing Number		Account Number		

Preparer's Tax Identification Number (PTIN) PTIN telephone number

COMPUTING YOUR PROPERTY TAX CREDIT WORKSHEET

This credit may not be claimed if you live in a property owned by a government, a house of worship or a nonprofit organization.

The credit equals a percentage of the property taxes paid *or* the portion of the rent paid that is equivalent to property taxes (20% of rent paid) *in* excess of the applicable percentage of the total federal adjusted gross income of the tax filing unit. The maximum credit amount is \$1025.

Percentage -			
The amount of property tax that exceeds 3.0% of the adjusted gross income of the tax filir			
The amount of property tax that ex	ceeds 4.0% of the adjusted gross income of the tax filing unit		
Paraontago			
_	1.2.00/ (11 1: 1 1 1 1 1 1 1 1 1 1 1 1 1 1 1 1		
The amount of property tax that ex	ceeds 3.0% of the adjusted gross income of the tax filing unit		
1, Section A, Schedule H or	1		
0% of rent paid in 2018.	2		
ntage (.03 or .04).	3		
	4		
	5\$1025.00		
ere on Line 6 and on Line 4 ed on rent paid, or Line 10 ed on property tax paid.	6		
	The amount of property tax that ex The amount of property tax that ex Percentage - The amount of property tax that ex 1, Section A, Schedule H or 0% of rent paid in 2018. Intage (.03 or .04). Pere on Line 6 and on Line 4 and on rent paid, or Line 10		

Instructions for Schedule H

Homeowner and Renter Property Tax Credit

Home Defined

The term "home" refers to houses, apartments, rooming houses, and condominiums.

Eligibility

You must meet the following requirements to claim this credit:

- You were a District of Columbia (DC) resident from Jan 1. through Dec. 31, 2018;
- Your residence is not part of a public housing dwelling;
- You rented or owned and lived in your home, apartment, rooming house, or condominium in DC during all of 2018;
- Your 2018 federal adjusted gross income (AGI), plus the AGI of any dependents claimed on your return, was \$51,000 or less (\$62,600 or less if you are age 70 or older);
- You did not rent from a landlord whose property was either exempt from real property taxes or who paid a percentage of rental income to DC instead of paying a real estate tax;
- You must not be claimed as a dependent on someone else's federal, state, or DC income tax return unless you reached age 65 on or before December 31, 2018.

Additional Information:

- A Homeowner and Renter Property Tax Credit cannot be claimed on behalf of a taxpayer who died on or before December 31, 2018.
- Only one claimant per "tax filing unit"
 can claim the property tax credit. There
 can be more than one tax filing unit in a
 home, apartment, rooming house, or
 condominium. If individuals or families
 share housing but file separate tax
 returns, each individual or family filing a
 tax return can claim the Schedule H
 credit based on their share of the rent or
 property tax.
- An individual who is claimed as a dependent on someone else's individual income tax return is eligible to file the claim for his/her tax filing unit only if the individual is 65 years of age or older.

Tax Filing Unit Defined

A tax filing unit is defined as an individual or married couple that would -- were their income above the federal filing threshold -- file an individual income tax return. The tax filing unit also includes any persons who would be claimed as dependents on that tax return. A married couple/registered domestic partners residing in the same household are part of the same tax filing unit whether filing jointly, separately on the same return, or separately on separate returns.

D-40 Filers

If you are required to file a DC individual income tax return (D-40), attach Schedule H to your D-40 return. You do not have to fill out the federal adjusted gross income information for Lines 1-31 on page 2, unless you have a dependent with adjusted gross income. Use the federal adjusted gross income amount from Line 3 of your D-40 (and the AGI of your spouse/registered domestic partner if filing separately on separate returns), plus the AGI of your dependent(s) for Line 1 or Line 8 of Schedule H.

Standalone Filers

If you are not required to file a DC individual income tax return because you are below the income tax filing threshold, you can file Schedule H as a standalone return. Use Schedule H page 2 to determine the total federal adjusted gross income or yourself and any dependents with income.

When is Schedule H due?

The Schedule H is due by April 15, 2019.

Where to Mail Schedule H

If you are required to file a DC income tax return, attach Schedule H to your DC income tax return. Whether mailing a DC income tax return with Schedule H attached, or mailing Schedule H as a standalone return only, send it to:

> Office of Tax and Revenue PO Box 96145 Washington, DC 20090-6145

Do I Use Section A or Section B?

If you **rent** your home, apartment, rooming house or condominium, use Section A.

If you **own** your home, apartment, rooming house or condominium, use Section B.

Section A—Credit claim based on rent paid

Line 1 Total federal AGI of the tax filing unit

Add the federal AGI of your return (D-40, Line 3) to the federal AGI of any dependents claimed on your return. If any of your dependents filed a federal tax return, use the AGI from their return (1040 Line 7). If you or your dependents did not file a federal return or D-40, use Column C on page 2 to determine the federal AGI of the tax filing unit.

If the sum of your federal AGI and that of your dependents is more than \$51,000, (\$62,600 if you are age 70 or older) do not claim the property tax credit. You are not eligible.

If you are a standalone filer it is important that you list the name, taxpayer identification number, and date of birth on page 2 of all persons whose income is included in the total federal AGI of your tax filing unit.

Line 2 Money from other sources used to pay rent

If you are claiming the property tax credit based upon rent paid, report the source of money or income not included in AGI that is used to pay rent. Money reported on this line is not used to calculate the amount of the credit, but to assist OTR in determining the reasonableness of the claim. Examples of money or income that is not included in AGI are: money in a bank account; money acquired by bequest, devise, inheritance or gift; veteran and disability payments not subject to federal tax; TANF; money received as damages on account of physical injuries or sickness; life insurance proceeds paid on death of the insured; social security and railroad retirement benefits that are excluded from federal AGI; Supplemental Security (SSI) payments and other sources of non-taxable income.

Line 3 Rent paid on the property in 2018

Enter the total rent you paid for the property during the year and multiply it by .20. If you sublet part of your home to another person, the rent that you received is gross income and must be reported on your D-40, or D-30 if gross rental income is greater than \$12.000.

Note: If a claimant rents more than one home in the District in the same calendar year, rent paid by the claimant during the year is determined by dividing the rent paid pursuant to the last rental agreement in force during the year by the number of months during the year for which this rent was paid and by multiplying the result by 12. Multiply the rent entered by .20.

Line 4 Property tax credit

Using the amounts entered on Lines 1 and 2, calculate your property tax credit amount using the "Computing Your Property Tax Credit Worksheet".

Line 5 Rent supplements received in 2018 by you or your landlord on your behalf

Enter the amount of any federal or state rental housing subsidies you received, or any received on your behalf by your landlord during the year. If the rental housing subsidy is \$1,025 or more, do not claim the property tax credit. If no subsidies were received, leave the line blank.

Section B—Credit claim based on real property tax paid

Line 8 Total federal AGI of the tax filing unit

Add the federal AGI of your income tax return (D-40, Line 3) to the federal AGI of any dependents claimed on your return. If any of your dependents filed a federal income tax return, use the AGI from their return (1040 Line 7). If you or your dependents did not file a federal return or D-40, use Column C on page 2 to determine the federal AGI of the tax filing unit.

If the sum of your federal AGI and that of your dependents is more than \$51,000 (\$62,600 if you are age 70 or older) do not claim the property tax credit. You are not eligible.

If you are a standalone filer, it is important that you list the name, taxpayer identification number, and date of birth on page 2 of all persons whose income is included in the total federal AGI of your tax filing unit.

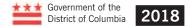
Line 9 DC real property tax paid by you in 2018

Enter the amount of DC real property tax you paid on the property in 2018 (refer to your real property tax bills). Do not include interest or penalties paid and do not include taxes paid for earlier tax periods. In determining your property tax credit, you may include any deferred portion of your real property tax as part of the real property tax paid if the deferral occurred under the provisions of DC Code §§47-845, 47-845.02, and 47-845.03. If a home is an integral part of a larger unit such as a multi-purpose building or a multi-dwelling building, property taxes accrued shall be that percentage of the total property taxes accrued as the value of the home bears to the total value of the property.

REMINDER: If you rent out part of your residence to another person, the rent you receive is gross income and needs to be reported on your federal and DC tax returns. If gross rental income is greater than \$12,000, you will need to file a DC Form D-30.

Line 10 Property tax credit

Using the amounts entered on Lines 8 and 9, calculate your property tax credit amount using the "Computing Your Property Tax Credit Worksheet".



2018 SCHEDULE U Additional Miscellaneous Credits and Contributions



Important: Print in CAPITAL letters using black ink. Attach to D-40. **NOTE:** Contribution(s) will either decrease a refund or increase the tax owed by the amount of the contribution(s).

OFFICIAL USE ONLY Vendor ID#0000

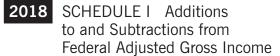
Enter your last name	Taxpayer Identification Number (TIN)
Part I Credits	
a. Non-refundable Credits	
1 Enter state income tax credit. List additional states on a separate sheet, attach it to the (Enter total of <u>all</u> state tax credits on Line 2 below.)	this Schedule.
State (a) \$ 00 (b) \$	00
State (c) \$ 00 (d) \$	00
2 Total of Line 1 state tax credits and any additional tax credits from the attachr	ments. 2 \$
3 Enter alternative fuel credits, see instructions.	.00
3(a) Alternative fuel infrastructure - private residence. # of stations	.00
3(b) Alternative fuel infrastructure - public use. # of stations	.00
3(c) Alternative fuel vehicle conversion. # of vehicles	
4 Total of Line 3 alternative fuel credits. Add Lines 3(a) - 3(c) only and enter he	
5 DC Government Employee first-time homebuyer credit. See instructions.	5 \$
6 RESERVED	6 \$.00
7 Total your non-refundable credits, enter here and on Form D-40, Line 20.	7 \$.00
b. Refundable Credits	
1 DC Non-custodial parent EITC. See Schedule N.	1 \$
2 Early Learning Tax Credit. See Schedule ELC.	2 \$
3 Total your refundable credits, enter here and on Form D-40, Line 25.	3 \$.00
Part II Contributions (The minimum contribution is \$1.00.)	
1 DC Statehood Delegation Fund.	1 \$
2 Taxpayer Support for Afterschool Programs for At-Risk Students.	2 \$.00
3 Anacostia River Cleanup and Protection Fund.	3 \$
4 RESERVED	4 \$
5 If due a refund, total your contributions, enter here and on Form D-40, Line 36.	5 \$.00
6 If you owe tax, total your contributions, enter here and on Form D-40, Line 36.	6 \$
If you are not due a refund and do not owe tax, you may still make contributions. Total	al your contributions and enter on Form D-40, Line 36.

Attach this schedule to your D-40 Return.

If you owe tax, make the payment plus any contributions, payable to the DC Treasurer and mail it with your return.

Revised 07/18 File order 9







Important: Print in CAPITAL letters using black ink. Attach to your D-40.

Las	Last name Taxpayer Identification Number (TIN)		official use only Vendor ID#0000				
L							
Cal	culation A Additions to federal adjusted gross incom	ne. Fill in only those that apply.	D	ollars only,	do no	t enter	cents
1	Part-year DC resident – enter the portion of adjustm 1040 or 1040NR) that relate to the time you <u>resided of the lime you resided to the time you resi</u>	outside DC. For Lines 2 –	1 \$.00
2	Income distributions eligible for income averaging of (from federal Form 4972).	n your federal tax return	2 \$.00
3	100% federal bonus depreciation and/or extra IRC §1 on federal return.	79 expenses claimed	3 \$.00
4	Any part of a discrimination award subject to incom	e averaging.	4 \$.00
5	Deductions for S Corporations from Schedule K-I, Fo	orm 1120 S.	5 \$.00
6	Other pass through losses from DC unincorporated threshold (reported as a loss on federal 1040 return		6 \$.00
7	Other. See instructions on other side.		7 \$.00
8	Total additions. Add entries on Lines 1–7. Enter the total	here and on D-40, Line 5.	8 \$.00
Cal	culation B Subtractions from federal adjusted gross	income. Fill in only those that apply.					
1	Taxable interest from US Treasury bonds and other of	obligations. See instructions on other side.	1 \$.00
2	Disability income exclusion from DC Form D-2440, Line	10. See instructions on other side.	2 \$.00
3	Interest and dividend income of a child from Federa	Form 8814*.	3 \$.00
4	Awards, other than front and back pay, received due employment discrimination.	to unlawful	4 \$.00
5	Excess of DC allowable depreciation over federal allo	owable depreciation. See instructions.	5 \$.00
6	Amount paid (or carried over) to DC College Savings person, \$8,000 for joint filers if each is an account o	•	6 \$.00
7a	Exclusion of up to \$10,000 for DC residents (certified as disabled) with adjusted annual household income		7a \$.00
7b	Annual household adjusted gross income. \$.00					
8	Expenditures by DC teachers for necessary classroom per person. See instructions on other side.	teaching materials, \$500 annual limit	8 \$.00
9	Expenditures by DC teachers for certain tuition and for See <i>instructions on other side</i> .	ees, \$1500 annual limit per person.	9 \$.00
10	Loan repayment awards received by health-care professee <i>instructions on other side</i> .	essionals from DC government.	10 \$.00
11	Health-care insurance premiums paid by an employed domestic partner or same sex spouse. Make no entry if the premium was deducted on your federal reference.		11 \$				00
12	DC Poverty Lawyer Loan Assistance. See instructions of	n other side.	12 \$.00
13	Other. See instructions on other side.		13 \$				00
14	Military Spouse Residency Relief Act. See instructions	on other side.	14 \$.00
15	RESERVE	D	15 \$.00
16	Total subtractions. <i>Add entries on Lines 1–7a and 8-15. E</i>		16 \$				00

^{*}Note: Since income reported on Federal Form 8814, Parents' Election to Report Child's Interest and Dividends, and included in the parents' federal return income is subtracted above on Line 3 of Calculation B, the child must file a separate DC return reporting this income.

SCHEDULE I Additions to and Subtractions from Federal Adjusted Gross Income

Calculation A Instructions

Additions to federal adjusted gross income

Line 6 Other is for pass through losses from DC unincorporated businesses that exceed the \$12,000 threshold (reported as a loss on federal 1040 return).

Line 7 Other is for those items not subject to federal tax but subject to DC tax. Please attach a list.

Calculation B Instructions

Subtractions from federal adjusted gross income

Line 1 Taxable interest from US Treasury bonds and other obligations. This interest is included on your federal Forms 1040, Line 2b or 1040NR, Line 9a. It may be all or part of that amount, or it may be 0. Also see your federal Form 1099-INT, Line 3.

Line 2 Disability income exclusion from DC Form D-2440. Enter the amount from Form D-2440, Line 10. Attach a completed D-2440. If disability payments were included in your federal gross income, you may be able to claim an exclusion for them on your DC return.

Line 5 Excess of DC allowable depreciation over federal allowable depreciation. If you claimed the federal bonus depreciation (100%) on your federal return, the DC basis for the depreciated property will be more than the federal basis. Use this line to subtract the excess depreciation from the federal AGI to show the proper DC depreciation allowable.

Line 6 DC College Savings Plan payments. Enter the amount contributed to a qualified DC "529" College Savings Plan. You may deduct up to \$4,000 annually for contributions you made to all qualified college savings accounts of which you are the owner. If you are married and file a joint or combined separate return, each spouse/registered domestic partner may deduct up to \$4,000 for contributions made to all accounts for which that spouse/registered domestic partner is the sole owner. A rollover distribution is not a contribution for purposes of this deduction. Contributions made to one or more accounts in excess of the allowable \$4,000 (\$8,000 for eligible joint filers) annual deduction may be carried forward as a deduction (subject to the annual limitation) for up to five years. If you were a part-year DC resident during the tax year, you may deduct only the amount contributed when you resided in DC.

Line 7a and 7b Exclusions for DC residents. Income not to exceed \$10,000 is excludable in computing DC gross income for persons determined by the Social Security Administration to be totally and permanently disabled and who are receiving: Supplemental Security Income or Social Security Disability; or railroad retirement disability benefits; or federal or DC government disability benefits; and whose annual household adjusted gross income is less than \$100,000.

Household income includes income received by all household members in the year, even income excluded from federal adjusted gross income.

Adjusted gross income is that of all persons residing in a household, excluding the adjusted gross income of any person who is a tenant under a written lease for fair market value.

Lines 8 and 9 Expenditures by DC teachers. An individual who:

- 1) has been approved by the DC public schools; and
- 2) has been a classroom teacher in a DC public school or public charter school for this entire tax year or the entire prior tax year may deduct:
 - the amount the teacher paid during the year for basic and necessary classroom teaching materials and supplies up to \$500 per person whether filing individually or jointly.

 the tuition and fees paid during the year for postgraduate education, professional development, or state licensing examination and testing for improving teaching credentials or maintaining professional certification – up to \$1,500 per person whether filing individually or jointly.

Interaction between DC deductions and similar federal deductions.

To prevent a "double deduction" situation – if a DC classroom teacher claims a deduction on his/her federal return for personal expenses, the federal tax deduction claimed **reduces** the amount that may be claimed for those same expenses on the DC return. **For example:** a DC classroom teacher who claims \$1,500 or more for tuition and fees on the federal return (Form 1040, Line 34) **may not** take any deduction for these same expenses on the DC return.

Line 10 Loan repayment awards. "Loan repayment awards" of up to \$120,000 paid over four years by DC to healthcare professionals to reduce their medical education debt are not taxed by DC. (This program is administered by the DC Department of Health.)

Line 11 Healthcare insurance premiums. Any healthcare insurance premium paid by an employer for an employee's domestic partner registered with the Vital Records Division of the DC Department of Health (see DC Code §32-701 (3) and 702) or same sex spouse is deductible, unless on your federal return the employee's registered domestic partner or same sex spouse is considered a dependent pursuant to IRC §152 and a deduction from income was taken for the premium on the employee's federal tax return.


Line 12 DC Poverty Lawyer Loan Assistance. Attach a copy of your Form 1099C (Cancellation of Debt) issued by the DC Office of the Attorney General (OAG). Lawyers eligible for this award are those whose legal practice has been certified by the DC OAG as serving the public interest.

Line 13 Other. Private Security Camera Systems and Home Composting Incentives.

Line 14 Military Spouse Residency Relief Act

If you have determined that you are required to file a District of Columbia tax return and you are in one of the U.S. military services, one of the following may apply:

- (1) If a servicemember's legal residence for taxes is not in DC but the servicemember and spouse reside in DC due to military orders, the military compensation and the non-military spouse's compensation should be deducted on Schedule I, Line 14. If this applies to you, a copy of the Department of Defense form providing the servicemember's legal residence for taxes and a copy of the non-military spouse's legal residence for taxes driver's license should be kept with your tax records in case it is subsequently needed.
- (2) If a servicemember's legal residence for taxes is not in DC but the servicemember resides in DC due to military orders and subsequently marries a DC resident, the servicemember's military compensation should be deducted on Schedule I, Line 14. The non-military spouse's income is not exempt in this case since the non-military spouse is a DC resident and has not moved to DC to be with a transferred servicemember. If this applies to you, a copy of the Department of Defense form providing the servicemember's legal residence for taxes should be kept with your tax records in case it is subsequently needed.
- (3) If a servicemember's legal residence for taxes is in DC and the servicemember and spouse reside in DC in compliance with the servicemember's military orders, they will file Form D-40 and will report all their income in DC, as either married filing jointly or married filing separately.



2018 SCHEDULE N DC Non-Custodial Parent EITC Claim



Important: Print in CAPITAL letters using black ink.
Attach to Schedule U. File Schedules N and U with your D-40.

OFFICIAL USE ONLY Vendor ID#0000

First name of non-custodial parent	M.I.	Last name
Address (number, street and suite/apartment number if ap	plicable	9)
City		State Zip Code + 4
Taxpayer Identification Number (TIN) Date of I	birth (N	MDDYYYY)
		credit you may be able to claim the DC Earned Income Tax Credit.
DC Non-Custodial Parent EITC Eligibility – Please comple You may claim the DC Non-Custodial Parent EITC only if		
,	,	
		YES NO
1 Is your Federal Adjusted Gross Income for 2018 less th \$40,320 (\$46,010 married filing jointly) with one qua	lifying	
\$45,802 (\$51,492 married filing jointly) with two qua \$49,194 (\$54,884 married filing jointly) with three or		
2 Were you a DC resident taxpayer during the year?		
3 Were you between the ages of 18 and 30 as of December 18 and 30 as of	ber 31,	2018?
4 Are you a parent of a minor child(ren) with whom you	do not r	eside?
5 Are you under a court order requiring you to make child	d suppo	rt payments?
6 Was the effective date of the child support payment orc	der on o	r before 6/30/2018?
7 Did you make child support payment(s) through a gove	rnment	sponsored support collection unit?
8 Did you pay all of the court ordered child support due f	or 201	3 by December 31, 2018?
If you answered "Yes" to the above questions, you may cla	aim tha	DC Non-Custodial Parent FITC
Complete Schedule N and attach it, and Schedule U, to you		

2018 SCHEDULE N PAGE 2

, , , , , , , , , , , , , , , , , , ,	
Last name and TIN	

Qualifying Child Information First Name	M.I. Last Name
1. Child's name, #1	
Child's name, #2	
Child's name, #3	
If you have more than three qualifying children, you only need to list three	
2. Child's #1	#2 #3
#1	#2 #3
3. Child's date of birth	
First Name 4. Custodian's name	M.I. Last Name
Number, street and suite/apartment number	
5. Custodian's address	
City	State Zip Code + 4
6. Custodian's TIN	
7. Location of the #1 court that ordered support payments for: #2	#3
8. Case or Docket number for:	Name of government agency to which you make payments for:
	#1
	#2
#3	#3
10. Address of #1 the government	
agency for: #2	
#3	
11. Amount of #1 \$ 00 per month	#3 \$ 00 per month
court ordered	#3 \$ OO per month
payment #2 \$.00 per month	
12. Date payments were #1 (MMDDYYYY)	#2 (MMDDYYYY) #3 (MMDDYYYY)
ordered to start	
#1	#2 #3
13. Total payments made during 2018 \$.00	\$ 00 \$ 00

14. Computation: Using the amount on Line 3 of Form D-40, find the correct Earned Income Credit (EIC) amount from the EIC table in the Federal 1040 tax return booklet. Multiply that amount by .40 to determine the DC Non-Custodial Parent EITC amount to claim on Schedule U, Part 1b, Line 1. If you are a part-year filer, see part-year resident instructions in the D-40 booklet on prorating the credit to be claimed.

Revised 06/18



2018 Schedule ELC Early Learning Tax Credit



▶ Complete and attach to Form D-40 only if you have an eligible child.

Be sure the child's name on Li	M.I Last name f this form to make sure that 1) you can ne 2 and tax identification number (TIN) n, we may reduce or disallow your ELC in	take the Early Learning Tax Credit (ELC) on Line 3 matches with the eligible chil	ld's social security card. Otherwise, at
Eligible Child Information	Child 1	Child 2	Child 3
1a Is this child a recipient of the District's subsidized child care program?	Yes. STOP, your child is not eligible for this credit. No. Go to Line 1b.	Yes. STOP, your child is not eligible for this credit. No. Go to Line 1b.	Yes. STOP, your child is not eligible for this credit. No. Go to Line 1b.
1b Was the child under age 4 as of 09/30/2018?	Yes. Go to Line 2. No. STOP, your child is not eligible for this credit.	Yes. Go to Line 2. No. STOP, your child is not eligible for this credit.	Yes. Go to Line 2. No. STOP, your child is not eligible for this credit.
2 Child's name	First name Last name	First name Last name	First name Last name
3 Child's taxpayer identification number			
4 Child's Date of Birth	(MMDDYYYY)	(MMDDYYYY)	(MMDDYYYY)
5 Child's relationship to you			
6 Name of Child Development Facility			
7 Child Development Facility address			
8 Child Development Facility taxpayer identification number			
9 For payment purposes, was the child under age 3 as of 9/30/2018?	Yes. Include payments made for care from 01/01/2018 through 12/31/2018 No. Include payments made for care from 01/01/2018 through 8/31/2018	Yes. Include payments made for care from 01/01/2018 through 12/31/2018 No. Include payments made for care from 01/01/2018 through 8/31/2018	Yes. Include payments made for care from 01/01/2018 through 12/31/2018 No. Include payments made for care from 01/01/2018 through 8/31/2018
10 Amount paid. See instructions	\$.00	\$.00	\$.00
11 The maximum credit you can receive for each eligible child is \$1,000	\$ 1000.00	\$ 1000.00	\$ 1000.00
12 Enter the lessor of Line 10 or Line 11 for each eligible child here and on Schedule U. Part 1b. Line 2.	\$.00	\$.00	\$.00



2018 Schedule ELC Early Learning Tax Credit



Schedule ELC, page 2

Name shown on return Your first name	M.I Last name		Taxpayer Identification Number (TIN)
Eligible Child Information	Child 4	0171.5	01116
Eligible Ciliid Information	Ciliid 4	Child 5	Child 6
1a Is this child a recipient of the District's subsidized child care program?	Yes. STOP, your child is not eligible for this credit. No. Go to Line 1b.	Yes. STOP, your child is not eligible for this credit. No. Go to Line 1b.	Yes. STOP, your child is not eligible for this credit. No. Go to Line 1b.
1b Was the child under age 4	Yes. Go to Line 2.	Yes. Go to Line 2.	Yes. Go to Line 2.
as of 09/30/2018?	No. STOP, your child is not eligible for this credit.	No. STOP, your child is not eligible for this credit.	No. STOP, your child is not eligible for this credit.
2 Child's name	First name	First name	First name
	Last name	Last name	Last name
3 Child's taxpayer identification number			
4 Child's Date of Birth	(MMDDYYYY)	(MMDDYYYY)	(MMDDYYYY)
5 Child's relationship to you			
6 Name of Child Development Facility			
7 Child Development Facility address			
8 Child Development Facility taxpayer identification number			
9 For payment purposes, was the	Yes. Include payments made for care from 01/01/2018 through 12/31/2018	Yes. Include payments made for care from 01/01/2018 through 12/31/2018	Yes. Include payments made for care from 01/01/2018 through 12/31/2018
child under age 3 as of 9/30/2018?	No. Include payments made for care from 01/01/2018 through 8/31/2018	No. Include payments made for care from 01/01/2018 through 8/31/2018	No. Include payments made for care from 01/01/2018 through 8/31/2018
10 Amount paid. See instructions	\$.00	\$.00	\$.00
11 The maximum credit you can receive for each eligible child is \$1,000	\$ 1000.00	\$ 1000.00	\$ 1000.00
12 Enter the lessor of Line 10 or Line 11 for each eligible child here and on Schedule U, Part 1b, Line 2.	\$.00	\$.00	\$.00



2018 Schedule ELC Early Learning Tax Credit



Schedule ELC, page 3

Name shown on return Your first name	M.I Last name		Taxpayer Identification Number (TIN)
Clinible Child Information	Child 7	21112	0.11.0
Eligible Child Information	Cilila 7	Child 8	Child 9
1a Is this child a recipient of the District's subsidized child care program?	Yes. STOP, your child is not eligible for this credit. No. Go to Line 1b.	Yes. STOP, your child is not eligible for this credit. No. Go to Line 1b.	Yes. STOP, your child is not eligible for this credit. No. Go to Line 1b.
1b Was the child under age 4	Yes. Go to Line 2.	Yes. Go to Line 2.	Yes. Go to Line 2.
as of 09/30/2018?	No. STOP, your child is not eligible for this credit.	No. STOP, your child is not eligible for this credit.	No. STOP, your child is not eligible for this credit.
2 Child's name	First name	First name	First name
	Last name	Last name	Last name
3 Child's taxpayer identification number			
4 Child's Date of Birth	(MMDDYYYY)	(MMDDYYYY)	(MMDDYYYY)
5 Child's relationship to you			
6 Name of Child Development Facility			
7 Child Development Facility address			
8 Child Development Facility taxpayer identification number			
9 For payment purposes, was the	Yes. Include payments made for care from 01/01/2018 through 12/31/2018	Yes. Include payments made for care from 01/01/2018 through 12/31/2018	Yes. Include payments made for care from 01/01/2018 through 12/31/2018
child under age 3 as of 9/30/2018?	No. Include payments made for care from 01/01/2018 through 8/31/2018	No. Include payments made for care from 01/01/2018 through 8/31/2018	No. Include payments made for care from 01/01/2018 through 8/31/2018
10 Amount paid. See instructions	\$.00	\$.00	\$.00
11 The maximum credit you can receive for each eligible child is \$1,000	\$ 1000.00	\$ 1000.00	\$ 1000.00
12 Enter the lessor of Line 10 or Line 11 for each eligible child here and on Schedule U, Part 1b, Line 2.	\$.00	\$.00	\$.00

Early Learning Tax Credit (ELC) Instructions

You are not eligible to receive this credit if:

- 1. You do not claim the eligible child as a dependent on your federal or District income tax return for that taxable year;
- 2. A person other than the taxpayer claimed the eligible child as a dependent on his or her federal and District income tax returns for that taxable year;
- 3. The child of the taxpayer was eligible for and received subsidized child care services pursuant to Chapter 4, Title 4 of the D.C. Code, during the taxable year;
- 4. A person other than the taxpayer received a credit under DC Code 47-1806.15 for the same taxable year for the same eligible child;
- 5. The payments for child care services for which you seek a tax credit were paid to an entity not licensed by the District to operate a child development facility; or
- 6. The taxpayer's District taxable income for the taxable year exceeds the amounts for taxable year 2018:

a. Single and head of household: \$750,000;

b. Married/Registered Domestic PartnersFiling Jointly: \$750,000;

Married/Registered Domestic Partners
 Filing Separately on the same return:
 \$750.000

d. Married/Registered Domestic Partners
Filing Separately: \$375,000

Definitions

- 1. "Eligible child" means a dependent, claimed by a taxpayer who has not reached the age of 4 years by September 30th of the taxable year.
- 2. "Eligible child care expenses" means payments made by a taxpayer to a licensed child development facility for child care services of an eligible child during the taxable year but does not include any payments for child care services provided after August 31st of the taxable year of an eligible child who meets the age requirements for enrollment for pre-K.
- 3. "Child development facility" means a center, home, or other structure that provides care and other services, supervision, and guidance for children, infants, and toddlers on a regular basis. Child development facility does not include a public or private elementary or secondary school engaged in legally required educational and related functions or a prekindergarten education program licensed pursuant to the Pre-K Act of 2008.
- 4. Taxpayer Identification Number (TIN) means a valid federal employer identification number (FEIN) issued by the IRS; or a valid social security number issued by the Social Security Administration.

Eligible Expenses

- 1. Eligible expenses are limited to the amounts paid to a licensed child development facility for child care services of the eligible child.
- 2. Child support payments are not qualified expenses even if intended to be used to pay for child care services.
- 3. Child care expenses that are paid for upfront by a taxpayer but then reimbursed by a state social service agency are not eligible expenses.
- 4. Expenses do not include food, lodging, clothing or entertainment even if provided for eligible child.

Line by Line Instructions: Complete the Line by Line Instructions for

Child 1, 2 and 3 on page 1;

Child 4, 5 and 6 on page 2; and

Child 7, 8 and 9 on page 3

Line 1a: Is the eligible child a recipient of the District's subsidized child care program? If yes, your child does not qualify for the credit. If no, continue to Line 1b.

Line 1b: The child must be under the age of 4 as of 9/30/18. If under age 4, continue to Line 2. If age 4 or over, you child does not qualify for this credit.

- **Line 2**: Enter your eligible child's first and last name.
- **Line 3**: Enter your eligible child's tax identification number. Ensure the name and tax identification number entered matches the eligible child's social security card.
- **Line 4**: Enter your eligible child's date of birth in MMDDYYYY format.
- **Line 5**: Enter the eligible child's relationship to you. Example, son, daughter, grandchild, niece, nephew, eligible foster child.
- Line 6: Enter the name of the Child Development Facility.
- **Line 7**: Enter the address of the Child Development Facility.
- Line 8: Enter the TIN of the Child Development Facility.
- **Line 9**: Enter the date range of the payments made during the taxable year. This date cannot be a date after August 31st of the taxable year if eligible child meets age requirements for enrollment in Pre-K according to DC Code § 38-273.02(a).
- Line 10: Enter the total amount actually paid in 2018 but do not include any payments for child care services provided after August 31, 2018 of the taxable year if your eligible child meets the age requirement for enrollment in Pre-K according to DC Code § 38-273.02(a).
- Line 11: The maximum amount that can be claimed is \$1,000.
- **Line 12**: Enter the lessor of Line 10 or Line 11 and enter here and on Schedule U, Part 1B, Line 2.





DC-8379 Injured Spouse Allocation OFFICIAL USE ONLY Vendor ID# 0000

nformation About the Tax Return for Which This For	m Is Filed	
Enter the following information exactly as it is shown on the tax		t la alassa
The spouse's name and taxpayer identification number shown first name, initial, and last name shown first on the return	Taxpayer identification number shown first	If Injured Spouse, check here
irst name, initial, and last name shown second on the return	Taxpayer identification number shown seco	nd If Injured Spouse, check here
ailing address (number, street, and suite/apartment number if applicable)	 	
ity	State	Zip Code +4
Part I Should You File This Form? You must complet	te this part.	
1 Enter the tax year for which you are filing this form.	Answer the following questions for that	year.
2 Did you (or will you) file a joint return or married/registere	d domestic partners filing separately on same	return?
Yes. Go to line 3.		
■ No. Stop here. Do not file this form. You are not an in	injured spouse.	
 Did (or will) DC use the joint overpayment to pay any of th spouse? * DC income tax * State unemployment compensation *) owed only by your
☐ Yes. Go to line 4.☐ No. Stop here. Do not file this form. You are not an inj		
4 Are you legally obligated to pay this past-due amount?		
☐ Yes. Stop here. Do not file this form. You are not an in☐ No.	ijured spouse.	
5 Did you make and report payments, such as DC income	tax withholding or estimated tax payments?	
☐ Yes. Skip lines 6 through 8 and go to Part II and comp☐ No. Go to line 6.	plete the rest of this form.	
6 Did you have earned income, such as wages, salaries, or ☐ Yes. Go to line 7. ☐ No. Skip line 7 and go to line 8.	self-employment income?	
7 Did (or will) you claim the earned income credit?		
☐ Yes. Skip line 8 and go to Part II and complete the res☐ No. Go to line 8.	st of this form.	
8 Did (or will) you claim a refundable tax credit? (see instruc	ctions)	
Yes. Go to Part II and complete the rest of this form.	and an area	
No. Stop here. Do not file this form. You are not an inj	urea spouse.	

DC-8379, Pag	ge 2						
Enter your last r	name						
Enter your TIN				0 (0 8 3 7 3	9 0 2 0	0 0 0
Part II Allo	ocation Between Spouses of Items on			1			
	Allocated Items (Column (a) must equal columns (b) + (c))) Fill in if loss	(a) Amount shown on joint return	Fill in if loss	(b) Allocated injured spou		(c) Allocated to other spouse
9 Federa	I adjusted gross income	0	\$	0	\$	0	\$
10 Total	additions to federal adjusted gross incom	ne	\$		\$	S	5
11 Add Li	ne 9 and Line 10	0	\$	0	\$	0	\$
12 Total s	subtractions from federal adjusted gross inc	come	\$		\$	S	.
13 DC adj	usted gross income (subtract Line 12 from Lir	ne 11) O	\$	0	\$	0	\$
14 Deduc	tion amount		\$		\$	5	\$
15 DC tax	kable income (subtract Line 14 from Line 1	3) 0	\$	0	\$	0	5
16 Tax. If	f Line 18 is \$100,000 or more, use Calculat	tion I	\$		\$	Ş	\$
	refundable and/or non-refundable credits ling earned income		\$		\$	Ş	\$
18 DC est	timated tax payments		\$		\$	Ç	\$
19 DC wit	thholding tax paid		\$		\$	9	\$
Part III Sig	gnature. es of perjury, I declare that I have examined this	form and any a	accompanying sched	lules or	statements and	to the best o	f my knowledge and
	e true, correct, and complete. Declaration of prep				nformation of wh	nich preparer	has any knowledge.
this form for your records.	Injured spouse's signature				Date	Phone n	umber
Paid Preparer	Print/Type preparer's name Pr	eparer's signatur	e		Date	Check self-employ	if yed
l lea Only	Firm's name ►				Firm's	EIN ►	

Firm's address >

Phone no.

Instructions for DC-8379 Injured Spouse Allocation

Purpose of form

DC-8379 is filed by one spouse/registered domestic partner (the injured spouse/registered domestic partner) on a jointly filed tax return when the joint overpayment was (or is expected to be) applied (offset) to a past-due obligation of the other spouse/registered domestic partner. By filing DC-8379, the injured spouse/registered domestic partner may be able to get back his or her share of the joint refund.

Are you an injured spouse?

You may be an injured spouse/registered domestic partner if you file a joint tax return and all or part of your portion of the overpayment was, or is expected to be, applied (offset) to your spouse's/registered domestic partner legally enforceable past-due federal tax, state income tax, state unemployment compensation debts, child or spousal support, or a federal nontax debt, such as a student loan.

A Notice of Offset for federal tax debts is issued by the Internal Revenue Service (IRS). All other Notice of Offsets are issued by the DC Office of Tax and Revenue (OTR) on behalf of the affected agency.

Complete Part I to determine if you are an injured spouse/registered domestic partner.

Injured spouse relief

Do not file DC-8379 if you are claiming innocent spouse relief.

When to file

File DC-8379 when you become aware that all or part of your share of an overpayment was, or is expected to be, applied (offset) against your spouse/registered domestic

partner's legally enforceable past-due obligations. You must file DC-8379 for each year you meet this condition and want your portion of any offset refunded.

How to file

You can file DC-8379 with your joint tax return. If you file DC-8379 with your joint return, attach it to your return. If you file DC-8379 separately, please be sure to attach a copy of all Forms W-2 and W-2G for both spouses/registered domestic partners, and any Forms 1099 showing DC income tax withholding to DC-8379. The processing of DC-8379 may be delayed if these forms are not attached, if the form is incomplete when filed, or if you attach a copy of your joint tax return.

Specific Instructions

Part I

Line 8. Refundable credits include the following:

- DC Non-custodial parent earned income tax credit (Schedule N);
- Early Learning Tax Credit (Schedule ELC).

Part II

Line 9. Enter your federal adjusted gross income.

Line 10. Enter total additions to federal adjusted gross income.

Line 12. Enter total subtractions from federal adjusted gross income.

Lines 13 – 19. Amounts come from your DC D-40 return.

Part III Signature

Ensure to sign and date DC-8379.



2018 D-2210 Underpayment of Estimated Income Tax By Individuals

IMPORTANT: Please read the instructions on the reverse before completing this form.

Your First name, M.I., Last name	Taxpayer Identification Number (TIN)
Spouse's/registered domestic partner's First name, M.I., Last name	Spouse's/ registered domestic partner's TIN
	Daytime telephone number

No underpayment interest is due and this form should not be filed if:

- A. Your tax liability on taxable income after deducting your District of Columbia (DC) withholding tax and applicable credits is less than \$100, or

	is equal to or more than 110% of your last year's taxes or is at least 90% of your current year's taxes. Note: You must have been a 12-month DC resident last year in order to use the prior year 110% exception.											
	Computation of Underpa	aym	ent Interest									
1 2	2018 DC Tax Liability "total tax" from your DC Individual Inco Multiply the amount on Line 1 by 90% (.90)			\$								
3 4												
5	Multiply Line 4 amount by 25% (.25) for amount required for Note: If your income was not evenly divided over 4 periods, see instructions reverse of this form on the "Annualized Income" method.		te of Payments 3rd Period	4th Period								
6	Enter Line 5 amount or the annualized income amount in each period (The 2^{nd} period includes the 1^{st} period amount, 3^{rd} period includes to 1^{st} and 2^{nd} period amounts, the 4^{th} period includes all period amounts).		04/15/18	06/15/18	09/15/18	01/15/19						
Ch 7	DC withholding and estimated tax paid each period (The 2 nd period includes the 1 st period amount, 3 rd period includes the 1 st and 2 nd period amounts, the 4 th period includes all period amounts).											
8	Underpayment each period (Line 6 minus Line 7) Underpayment interest factors		.0175	.0265	.0351	.0259						
	Underpayment interest – Total of amounts from Line 10. (See instructions on reverse)		Pay	this amount	\$							
	Maka ahaak ay maanay ayak	0 " 10 "	avable to DC Trac	2011808								

Instructions for Underpayment of Estimated Income Tax by Individuals

Estimated Tax Interest

DC law requires every individual or couple filing jointly, to pay estimated tax if they:

- receive taxable income which is not subject to DC withholding; or
- · receive wages with insufficient withholding; or
- the tax on this taxable income is expected to be more than \$100. The law states that anyone required to file and pay estimated tax who fails to pay the amount required by the periodic payment due date is subject to interest on the underpayment of estimated income tax.

When is interest assessed for underpayment of estimated income tax?

Underpayment interest is assessed if your total DC estimated income tax payments (and withheld amounts) compared to your DC tax liability do not equal at least the smaller of:

- 90% of the tax due shown on your 2018 DC return; or
- 110% of the tax due shown on your 2017 DC tax return. You
 must have been a DC resident during all of 2017 to use the 110%
 exception.

Are there any exceptions to imposition of interest?

You are not subject to interest for underpayment of estimated tax if:

- You had no DC income tax liability for the tax year 2017 and in that year, you lived in DC the entire 12 months;
- The tax due for 2018 minus income tax withheld and/or estimated tax payments is less than \$100;
- Your DC estimated tax payments plus any DC income tax withheld equals at least 110% of your 2017 DC income tax liability; or
- Your remaining tax due after totaling all credits, estimated tax payments and withholding, is less than 10% of your total DC tax liability for the year.

When may you use this form?

- You may use this form to calculate your underpayment interest, when submitting your D-40 form. If you do, fill in the oval, attach it to your tax return and enter the underpayment interest amount on Line 35 of the D-40. If you do not wish to calculate the interest, the Office of Tax and Revenue (OTR) will do it when your return is processed and will notify you of the amount due.
- You may also complete this form if you believe the underpayment interest assessed by OTR for an underpayment of estimated income tax is incorrect.

How do you file this form?

Attach this form D-2210 to your return D-40, if you complete it <u>before</u> filing your D-40 return. If you complete this form <u>after</u> filing and/or receiving a notice of an underpayment interest assessment, send it to:

Office of Tax and Revenue Attn: Customer Service Administration 1101 4th St SW, 2nd Floor Washington DC 20024

Completing this form

Line 1

Enter the amount from your D-40, Line 32.

Line 2

Multiply the amount on Line 1 by 90% (.90). Your withheld taxes and/or estimated tax payments must be equal to or greater than this amount.

Line 3

Enter 110% of the amount from your 2017 DC Form D-40, Line 27. If your 2017 return was amended or corrected, multiply 110% times the corrected amount. You must have been a DC resident during all of 2017 to use this exception.

Line 4

Enter the lesser of the amounts on Line 2 and Line 3. If you did not file a DC return for 2017, use only the Line 2 amount.

Line 5

Multiply the amount on Line 4 by 25% (.25). This gives you an even distribution of your liability, payable over four periods.

Line 6

Enter the amount required from Line 5 under each of the payment columns. For example, if Line 5 is \$2000, you would enter \$2000 for the 1st period, \$4000 for the 2nd period, \$6000 for the 3rd period and \$8000 for the 4th period.

Annualized Income method: If your income was different for each period, you may want to determine the percentage for each period (divide the period income by the full year's income). Multiply Line 4 by each period's percentage and enter the amounts as shown above. Check the "Annualized Income" method box.

Line 7

Enter the amounts withheld and estimated tax payments made for each period. Include the amounts from the previous period in with the 2nd, 3rd and 4th periods. For example, if your withheld and estimated tax payment amount is \$1000 in each period, you would enter \$1000 in the 1st Period, \$2000 in the 2nd Period, \$3000 in the 3rd Period and \$4000 in the 4th Period.

Line 8 Underpayment each period

For each column, subtract Line 7 from Line 6. If Line 7 exceeds Line 6, you have no underpayment interest. If there is an amount remaining, this is your periodic underpayment amount.

Line 9 Underpayment interest factors These are the underpayment interest factors by period.

Line 10

For each column, multiply the amount on Line 8 by the penalty factor on Line 9. This is your underpayment interest amount by period.

Line 11 Underpayment interest

Add the amounts from each period on Line 10. This is your total underpayment interest for your estimated income tax underpayment.

- If you are filing the D-2210 with your D-40 return, enter the amount of underpayment interest on Line 35, page 2 of the D-40.
- If you are filing the D-2210 separately, pay the amount you owe. Attach payment to Form D-40P, Payment Voucher.

Make the check or money order (U.S. dollars) payable to the **DC Treasurer** and mail the D-2210 and D-40P with payment to:

Office of Tax and Revenue PO Box 96169 Washington DC 20090-6169

D-40P PAYMENT VOUCHER See instructions on back

Detach at perforation and mail the voucher, with payment attached, to the Office of Tax and Revenue, PO Box 96169, Washington DC 20090-6169.

District of Columbia 2011	Individual Income Tax
Important: Print in CAPITAL letters using black ink.	1 8 0 4 0 P 1 1 0 0 0 0 Official Use Only Vendor ID# 0000
Φ.	- ., ., .,
Amount of payment \$	10 avoid penalties and interest, your payment must be postmarked no late than April 15, 2019.
Your first name	M.I. Last name
Spouse's/registered domestic partner's first na	ime M.I. Last name
Your taxpayer identification number (TIN)	Spouse's/registered domestic partner's TIN Taxpayer daytime telephone number
Home address (number, street and suite/apartr	ment number if applicable)
City	State Zip Code + 4
Revised 04/18 Government of the District of Columbia	8 D-40P Payment Voucher for Individual Income Tax
	8 D-40P Payment Voucher for Individual Income Tax
Government of the District of Columbia Important: Print in CAPITAL letters using black ink.	1 8 0 4 0 P 1 1 0 0 0 0 0 Official Use Only Vendor ID# 0000
Government of the District of Columbia	1 8 0 4 0 P 1 1 0 0 0 0 0 Official Use Only Vendor ID# 0000
Government of the District of Columbia Important: Print in CAPITAL letters using black ink.	Official Use Only Vendor ID# 0000 To avoid penalties and interest, your payment must be postmarked no late.
Government of the District of Columbia Important: Print in CAPITAL letters using black ink. Amount of payment \$ Your first name	Official Use Only Vendor ID# 0000 To avoid penalties and interest, your payment must be postmarked no late than April 15, 2019. M.I. Last name
Government of the District of Columbia Important: Print in CAPITAL letters using black ink. Amount of payment \$	Official Use Only Vendor ID# 0000 To avoid penalties and interest, your payment must be postmarked no late than April 15, 2019. M.I. Last name
Government of the District of Columbia Important: Print in CAPITAL letters using black ink. Amount of payment \$ Your first name	Official Use Only Vendor ID# 0000 To avoid penalties and interest, your payment must be postmarked no late than April 15, 2019. M.I. Last name
Government of the District of Columbia Important: Print in CAPITAL letters using black ink. Amount of payment \$ Your first name Spouse's/registered domestic partner's first name	OO To avoid penalties and interest, your payment must be postmarked no late than April 15, 2019. M.I. Last name Spouse's/registered domestic partner's TIN Taxpayer daytime telephone number
Important: Print in CAPITAL letters using black ink. Amount of payment \$ Your first name Spouse's/registered domestic partner's first name Your taxpayer identification number (TIN)	OO To avoid penalties and interest, your payment must be postmarked no late than April 15, 2019. M.I. Last name Spouse's/registered domestic partner's TIN Taxpayer daytime telephone number

Instructions for D-40P PAYMENT VOUCHER - Please print clearly.

Use the D-40P Payment Voucher to make any payment due on your **D-40/D-40EZ** return.

- Do not use this voucher to make estimated tax payments.
- Enter your name, taxpayer identification number (TIN) and address. If you are filing a joint return or filing separately on the same return, enter the name and TIN shown first on your return, then enter the name and TIN shown second on your return.
- Enter the amount of your payment.
- Make check or money order (US dollars) payable to the DC Treasurer.
- Make sure your name and address appear on your payment (check or money order).
- Enter your TIN, the tax period and the form filed D-40 or D-40EZ on your payment.
- To avoid penalties and interest, pay in full by April 15, 2019.
- Staple your payment to the D-40P voucher. Do not attach your payment to your D-40 or D-40EZ return.
- Mail the D-40P with, but not attached to, your D-40 or D-40EZ tax return in the envelope provided in this tax booklet. If you do not have the return envelope, make sure to address your envelope to:

Office of Tax and Revenue PO Box 96169 Washington, DC 20090-6169

Dishonored Payments

Make sure your check or electronic payment will clear. You will be charged a \$65 fee if your check or electronic payment is not honored by your financial institution and returned to OTR.

FR-127 Extension of Time to File a DC Income Tax Return Worksheet

	Workshieet									
Ex	tension of time to file until October 15, 2019. Leave lines blank that do not apply.	Round cents to the nearest dollar. If the amount is zero, $\underline{\text{leave}}$ $\underline{\text{the line blank}}.$								
1	Total estimated income tax liability for 2018.	1	\$.00						
2	DC Income tax withheld.	2	\$.00						
3	2018 estimated tax payments.	3	\$.00						
4	Total payments Add Lines 2 and 3.	4	\$.00						
5	Amount due with this request. If Line 1 is more than Line 4, subtract Line 4 from Line 1. Pay this amount and send it with the voucher below. See instructions on back.	5	. \$	00						
ทเ	Payment and mailing Instructions. Make check or money order (do not send cash) payable to: DC Treasurer. Write your taxpayer identification number (TIN) and "2018 FR-127" on your payment. Detach and mail the voucher portion of this form with full payment of any tax due by April 15, 2019, to the Office of Tax and Revenue, PO Box 96018, Washington, DC 20090-6018.									

Detach at perforation and mail the voucher, with payment attached, to the Office of Tax and Revenue, PO Box 96018, Washington, DC 20090-6018.

NOTE: You may also file and pay electronically. Visit MyTax.DC.gov

	xtension of Time to File DC Income Tax Return	
Important: Print in CAPITAL letters using black ink.		1 8 1 2 7 0 1 1 0 0 0 0 Official Use Only Vendor ID# 0000
Amount of payment (dollars only)	.00	Fill in _ if Military Combat Zone
Your taxpayer identification number (TIN) Spo	use's/registered domestic partner's TIN	Your daytime telephone number
Your first name	M.I. Last name	
Spouse's/registered domestic partner's first name	M.I. Last name	
Home address (number, street and suite/apartment number	ber if applicable)	
City		State Zip Code +4
Revised 07/18		

Government of the District of Columbia FR-127 Extension of Time to File a DC Income Tax Return Important: Print in CAPITAL letters using black ink. Official Use Only Vendor ID# 0000 Amount of payment 00 (dollars only) if Military Combat Zone Your taxpayer identification number (TIN) Spouse's/registered domestic partner's TIN Your daytime telephone number Your first name M.I. Last name Spouse's/registered domestic partner's first name M.I. Last name Home address (number, street and suite/apartment number if applicable) Zip Code +4 State

Instructions for Form FR-127

Why file Form FR-127?

Use this form if you cannot file your DC individual income tax return by the April 15, 2019 deadline. By filing this form, you can receive an extension of time to file until October 15, 2019.

You must use Form FR-127 to request an extension of time to file a DC individual income tax return.

A filing extension is <u>not an extension</u> of the due date <u>for paying</u> any tax you may owe. Before filing for an extension, estimate the taxes you will owe and pay any part of that amount, not covered by DC withheld tax amounts and/or estimated tax payments. Include your payment with the FR-127 voucher and file it by April 15, 2019.

If filing jointly, or filing separately on same the return, enter the taxpayer identification number (TIN) and name shown first on your D-40/D-40EZ return, then enter the TIN and name shown second on your return.

Additional extension.

In addition to the 6-month extension, you may receive another 6-month extension if you are living or traveling outside the U.S. You must for the first 6-month extension by the April 15, 2019 deadline before applying for the additional

extension of time to file.

The Office of Tax and Revenue (OTR) will grant members of the US Armed Forces who serving in designated Combat Zones an extension of up to an addtional 6 months to file their District income taxes, as well as pay any amounts that are due.

During this period of extension, assessment and collection deadlines are extended and no penalty and interest will be charged. The extension also applies to spouses, whether they file joint or separate returns.

How to avoid penalties and interest.

You will be charged interest of 10% per year, compounded daily, for any tax not paid on time. Interest is calculated from the due date of the return to the date the tax is paid.

You will be charged a 5% per-month <u>penalty</u> for failure to file a return or pay any tax due on time. The penalty is calculated on the unpaid tax for each month or part of a month that the return is not filed or the tax is not paid. The maximum penalty is an additional amount due, equal to 25% of the tax due.

Dishonored Payments

Make sure your check or electronic payment will clear. You will be charged a \$65 fee if your check or electronic payment is not honored by your financial institution and returned to OTR.

Tax tables for income of \$100,000 or less

7	Taxable income	Am	nount of tax	Taxable income	Ai	mount of tax	Taxable income	Aı	mount of tax	Taxable income	Į.	Amount of tax
	\$0 - 2,499			\$2,500 - 4,999			\$5,000 - 7,499			\$7,500 - 9,999		
	\$0 -	49	\$0	\$2,500 -	2,549	\$101	\$5,000 -	5,049	\$201	\$7,500 -	7,549	\$301
	50 -	99	3	2,550 -	2,599	103	5,050	5,099	203	7,550 -	7,599	303
	100 -	149	5	2,600 -	2,649	105	5,100 -	5,149	205	7,600 -	7,649	305
	150 -	199	7	2,650 -	2,699	107	5,150 -	5,199	207	7,650 -	7,699	307
	200 -	249	9	2,700 -	2,749	109	5,200 -	5,249	209	7,700 -	7,749	309
	250 -	299	11	2,750 -	2,799	111	5,250 -	5,299	211	7,750 -	7,799	311
	300 -	349	13	2,800 -	2,849	113	5,300 -	5,349	213	7,800 -	7,849	313
	350 -	399	15	2,850 -	2,899	115	5,350 -	5,399	215	7,850 -	7,899	315
	400 -	449	17	2,900 -	2,949	117	5,400 -	5,449	217	7,900 -	7,949	317
	450 -	499	19	2,950 -	2,999	119	5,450 -	5,499	219	7,950 -	7,999	319
	500 -	549	21	\$3,000 -	3,049	\$121	5,500 -	5,549	221	\$8,000 -	8,049	\$321
	550 -	599	23	3,050 -	3,099	123	5,550 -	5,599	223	8,050 -	8,099	323
	600 -	649	25	3,100 -	3,149	125	5,600 -	5,649	225	8,100 -	8,149	325
	650 -	699	27	3,150 -	3,199	127	5,650 -	5,699	227	8,150 -	8,199	327
	700 -	749	29	3,200 -	3,249	129	5,700 -	5,749	229	8,200 -	8,249	329
	750 -	799	31	3,250 -	3,299	131	5,750 -	5,799	231	8,250 -	8,299	331
	800 -	849	33	3,300 -	3,349	133	5,800 -	5,849	233	8,300 -	8,349	333
	850 -	899	35	3,350 -	3,399	135	5,850 -	5,899	235	8,350 -	8,399	335
	900 -	949	37	3,400 -	3,449	137	5,900 -	5,949	237	8,400 -	8,449	337
	950 -	999	39	3,450 -	3,499	139	5,950 -	5,999	239	8,450 -	8,499	339
	\$1,000 -	1,049	\$41	3,500 -	3,549	141	\$6,000 -	6,049	\$241	8,500 -	8,549	341
	1,050 -	1,099	43	3,550 -	3,599	143	6,050 -	6,099	243	8,550 -	8,599	343
	1,100 -	1,149	45	3,600 -	3,649	145	6,100 -	6,149	245	8,600 -	8,649	345
	1,150 -	1,199	47	3,650 -	3,699	147	6,150 -	6,199	247	8,650 -	8,699	347
	1,200 -	1,249	49	3,700 -	3,749	149	6,200 -	6,249	249	8,700 -	8,749	349
	1,250 -	1,299	51	3,750 -	3,799	151	6,250 -	6,299	251	8,750 -	8,799	351
	1,300 -	1,349	53	3,800 -	3,849	153	6,300 -	6,349	253	8,800 -	8,849	353
	1,350 -	1,399	55	3,850 -	3,899	155	6,350 -	6,399	255	8,850 -	8,899	355
	1,400 -	1,449	57	3,900 -	3,949	157	6,400 -	6,449	257	8,900 -	8,949	357
	1,450 -	1,499	59	3,950 -	3,999	159	6,450 -	6,499	259	8,950 -	8,999	359
	1,500 -	1,549	61	\$4,000 -	4,049	\$161	6,500 -	6,549	261	\$9,000 -	9,049	\$361
	1,550 -	1,599	63	4,050 -	4,099	163	6,550 -	6,599	263	9,050 -	9,099	363
	1,600 -	1,649	65	4,100 -	4,149	165	6,600 -	6,649	265	9,100 -	9,149	365
	1,650 -	1,699	67	4,150 -	4,199	167	6,650 -	6,699	267	9,150 -	9,199	367
	1,700 -	1,749	69	4,200 -	4,249	169	6,700 -	6,749	269	9,200 -	9,249	369
	1,750 -	1,799	71	4,250 -	4,299	171	6,750 -	6,799	271	9,250 -	9,299	371
	1,800 -	1,849	73	4,300 -	4,349	173	6,800 -	6,849	273	9,300 -	9,349	373
	1,850 -	1,899	75	4,350 -	4,399	175	6,850 -	6,899	275	9,350 -	9,399	375
	1,900 -	1,949	77	4,400 -	4,449	177	6,900 -	6,949	277	9,400 -	9,449	377
_	1,950 -	1,999	79	4,450 -	4,499	179	6,950 -	6,999	279	9,450 -	9,499	379
	\$2,000 -	2,049	\$81	4,500 -	4,549	181	\$7,000 -	7,049	\$281	9,500 -	9,549	381
	2,050 -	2,099	83	4,550 -	4,599	183	7,050 -	7,099	283	9,550 -	9,599	383
	2,100 -	2,149	85	4,600 -	4,649	185	7,100 -	7,149	285	9,600 -	9,649	385
	2,150 -	2,199	87	4,650 -	4,699	187	7,150 -	7,199	287	9,650 -	9,699	387
	2,200 -	2,249	89	4,700 -	4,749	189	7,200 -	7,249	289	9,700 -	9,749	389
	2,250 -	2,299	91	4,750 -	4,799	191	7,250 -	7,299	291	9,750 -	9,799	391
	2,300 -	2,349	93	4,800 -	4,849	193	7,300 -	7,349	293	9,800 -	9,849	393
	2,350 -	2,399	95	4,850 -	4,899	195	7,350 -	7,399	295	9,850 -	9,899	395
	2,400 -	2,449	97	4,900 -	4,949	197	7,400 -	7,449	297	9,900 -	9,949	397
	2,450 -	2,499	99	4,950 -	4,999	199	7,450 -	7,499	299	9,950 -	9,999	399

Tax tables for Income of \$100,000 or less continued

Taxable income		mount of tax	Taxable income		Amount of tax	Taxable income		nount of tax	Taxable income		Amount of tax
\$10,000 - 12,49 <u>9</u>			\$12,500 - 14,9			\$15,000 - 17,49			\$17,500 - 19,9		
\$10,000 -	10,049	\$402	\$12,500 -	12,549	\$552	\$15,000 -	15,049	\$702	\$17,500 -	17,549	\$852
10,050 -	10,099	405	12,550 -	12,599	555	15,050 -	15,099	705	17,550 -	17,599	855
10,100 -	10,149	408	12,600 -	12,649	558	15,100 -	15,149	708	17,600 -	17,649	858
10,150 -	10,199	411	12,650 -	12,699	561	15,150 -	15,199	711	17,650 -	17,699	861
10,200 -	10,249	414	12,700 -	12,749	564	15,200 -	15,249	714	17,700 -	17,749	864
10,250 -	10,299	417	12,750 -	12,799	567	15,250 -	15,299	717	17,750 -	17,799	867
10,300 -	10,349	420	12,800 -	12,849	570	15,300 -	15,349	720	17,800 -	17,849	870
10,350 -	10,399	423	12,850 -	12,899	573	15,350 -	15,399	723	17,850 -	17,899	873
10,400 -	10,449	426	12,900 -	12,949	576	15,400 -	15,449	726	17,900 -	17,949	876
10,450 -	10,499	429	12,950 -	12,999	579	15,450 -	15,499	729	17,950 -	17,999	879
10,500 -	10,549	432	\$13,000 -	13,049	\$582	15,500 -	15,549	732	\$18,000 -	18,049	\$882
10,550 -	10,599	435	13,050 -	13,099	585	15,550 -	15,599	735	18,050 -	18,099	885
10,600 -	10,649	438	13,100 -	13,149	588	15,600 -	15,649	738	18,100 -	18,149	888
10,650 -	10,699	441	13,150 -	13,199	591	15,650 -	15,699	741	18,150 -	18,199	891
10,700 -	10,749	444	13,200 -	13,249	594	15,700 -	15,749	744	18,200 -	18,249	894
10,750 -	10,799	447	13,250 -	13,299	597	15,750 -	15,799	747	18,250 -	18,299	897
10,800 -	10,849	450	13,300 -	13,349	600	15,800 -	15,849	750	18,300 -	18,349	900
10,850 -	10,899	453	13,350 -	13,399	603	15,850 -	15,899	753	18,350 -	18,399	903
10,900 -	10,949	456	13,400 -	13,449	606	15,900 -	15,949	756	18,400 -	18,449	906
10,950 -	10,999	459	13,450 -	13,499	609	15,950 -	15,999	759	18,450 -	18,499	909
\$11,000 -	11,049	\$462	13,500 -	13,549	612	\$16,000 -	16,049	\$762	18,500 -	18,549	912
11,050 -	11,099	465	13,550 -	13,599	615	16,050 -	16,099	765	18,550 -	18,599	915
11,100 -	11,149	468	13,600 -	13,649	618	16,100 -	16,149	768	18,600 -	18,649	918
11,150 -	11,199	471	13,650 -	13,699	621	16,150 -	16,199	771	18,650 -	18,699	921
11,200 -	11,249	474	13,700 -	13,749	624	16,200 -	16,249	774	18,700 -	18,749	924
11,250 -	11,299	477	13,750 -	13,799	627	16,250 -	16,299	777	18,750 -	18,799	927
11,300 -	11,349	480	13,800 -	13,849	630	16,300 -	16,349	780	18,800 -	18,849	930
11,350 -	11,399	483	13,850 -	13,899	633	16,350 -	16,399	783	18,850 -	18,899	933
11,400 -	11,449	486	13,900 -	13,949	636	16,400 -	16,449	786	18,900 -	18,949	936
11,450 -	11,499	489	13,950 -	13,999	639	16,450 -	16,499	789	18,950 -	18,999	939
11,500 -	11,549	492	\$14,000 -	14,049	\$642	16,500 -	16,549	792	\$19,000 -	19,049	\$942
11,550 -	11,599	495	14,050 -	14,099	645	16,550 -	16,599	795	19,050 -	19,099	945
11,600 -	11,649	498	14,100 -	14,149	648	16,600 -	16,649	798	19,100 -	19,149	948
11,650 -	11,699	501	14,150 -	14,199	651	16,650 -	16,699	801	19,150 -	19,199	951
11,700 -	11,749	504	14,200 -	14,249	654	16,700 -	16,749	804	19,200 -	19,249	954
11,750 -	11,799	507	14,250 -	14,299	657	16,750 -	16,799	807	19,250 -	19,299	957
11,800 - 11,850 -	11,849 11,899	510 513	14,300 - 14,350 -	14,349 14,399	660 663	16,800 - 16,850 -	16,849 16,899	810 813	19,300 - 19,350 -	19,349 19,399	960 963
•					666		•	816		•	966
11,900 - 11,950 -	11,949 11,999	516 519	14,400 -	14,449	669	16,900 - 16,950 -	16,949 16,999		19,400 - 19,450 -	19,449	
		\$522	14,450 -	14,499 14,549	672	\$1 7,000 -		819	19,450 -	19,499	969 972
\$12,000 - 12,050 -	12,049 12,099	525	14,500 - 14,550 -	14,549	675	17,050 -	17,049 17,099	\$822 825	19,550 -	19,549 19,599	975
12,030 -	12,099	528			678	17,030 -			19,550 -		978
12,100 -	12,149	531	14,600 - 14,650 -	14,649 14,699	681	17,100 -	17,149 17,199	828 831	19,650 -	19,649 19,699	981
12,130 -	12,199	534	14,000 -	14,099	684	17,130 -	17,199	834	19,030 -	19,099	984
12,200 -	12,249	537	14,700 -	14,749	687	17,200 -	17,249	837	19,700 - 19,750 -	19,749	987
12,300 -	12,299	540	14,730 -	14,799	690	17,230 -	17,299	840	19,730 -	19,799	990
12,350 -	12,349	543	14,850 -	14,849	693	17,350 -	17,349	843	19,850 -	19,849	993
12,400 -	12,399	546	14,900 -	14,949	696	17,330 -	17,399	846	19,830 -	19,899	996
12,450 -	12,449	549	14,950 -	14,949	699	17,450 -	17,449	849	19,950 -	19,949	999
12,400 -	12,433	349	14,830 -	14,333	099	17,430 -	17,433	043	19,930 -	13,333	333

Та	axable income	А	Amount of tax	Taxable income		Amount of tax	Taxable income	Д	mount of tax	Taxable income		Amount of tax
\$	<mark>20,000 - 22,49</mark> 9	•		\$22,500 - 24,9	99		\$25,000 - 27,49	9		\$27,500 - 29,9	99	
	\$20,000 -	20,049	\$1,002	\$22,500 -	22,549	\$1,152	\$25,000 -	25,049	\$1,302	\$27,500 -	27,549	\$1,452
	20,050 -	20,099	1,005	22,550 -	22,599	1,155	25,050 -	25,099	1,305	27,550 -	27,599	1,455
	20,100 -	20,149	1,008	22,600 -	22,649	1,158	25,100 -	25,149	1,308	27,600 -	27,649	1,458
	20,150 -	20,199	1,011	22,650 -	22,699	1,161	25,150 -	25,199	1,311	27,650 -	27,699	1,461
	20,200 -	20,249	1,014	22,700 -	22,749	1,164	25,200 -	25,249	1,314	27,700 -	27,749	1,464
	20,250 -	20,299	1,017	22,750 -	22,799	1,167	25,250 -	25,299	1,317	27,750 -	27,799	1,467
	20,300 -	20,349	1,020	22,800 -	22,849	1,170	25,300 -	25,349	1,320	27,800 -	27,849	1,470
	20,350 -	20,399	1,023	22,850 -	22,899	1,173	25,350 -	25,399	1,323	27,850 -	27,899	1,473
	20,400 -	20,449	1,026	22,900 -	22,949	1,176	25,400 -	25,449	1,326	27,900 -	27,949	1,476
	20,450 -	20,499	1,029	22,950 -	22,999	1,179	25,450 -	25,499	1,329	27,950 -	27,999	1,479
	20,500 -	20,549	1,032	\$23,000 -	23,049	\$1,182	25,500 -	25,549	1,332	\$28,000 -	28,049	\$1,482
	20,550 -	20,599	1,035	23,050 -	23,099	1,185	25,550 -	25,599	1,335	28,050 -	28,099	1,485
	20,600 -	20,649	1,038	23,100 -	23,149	1,188	25,600 -	25,649	1,338	28,100 -	28,149	1,488
	20,650 -	20,699	1,041	23,150 -	23,199	1,191	25,650 -	25,699	1,341	28,150 -	28,199	1,491
	20,700 -	20,749	1,044	23,200 -	23,249	1,194	25,700 -	25,749	1,344	28,200 -	28,249	1,494
	20,750 -	20,799	1,047	23,250 -	23,299	1,197	25,750 -	25,799	1,347	28,250 -	28,299	1,497
	20,800 -	20,849	1,050	23,300 -	23,349	1,200	25,800 -	25,849	1,350	28,300 -	28,349	1,500
	20,850 -	20,899	1,053	23,350 -	23,399	1,203	25,850 -	25,899	1,353	28,350 -	28,399	1,503
	20,900 -	20,949	1,056	23,400 -	23,449	1,206	25,900 -	25,949	1,356	28,400 -	28,449	1,506
	20,950 -	20,999	1,059	23,450 -	23,499	1,209	25,950 -	25,999	1,359	28,450 -	28,499	1,509
	\$21,000 -	21,049	\$1,062	23,500 -	23,549	1,212	\$26,000 -	26,049	\$1,362	28,500 -	28,549	1,512
	21,050 -	21,099	1,065	23,550 -	23,599	1,215	26,050 -	26,099	1,365	28,550 -	28,599	1,515
	21,100 -	21,149	1,068	23,600 -	23,649	1,218	26,100 -	26,149	1,368	28,600 -	28,649	1,518
	21,150 -	21,199	1,071	23,650 -	23,699	1,221	26,150 -	26,199	1,371	28,650 -	28,699	1,521
	21,200 -	21,249	1,074	23,700 -	23,749	1,224	26,200 -	26,249	1,374	28,700 -	28,749	1,524
	21,250 -	21,299	1,077	23,750 -	23,799	1,227	26,250 -	26,299	1,377	28,750 -	28,799	1,527
	21,300 -	21,349	1,080	23,800 -	23,849	1,230	26,300 -	26,349	1,380	28,800 -	28,849	1,530
	21,350 -	21,399	1,083	23,850 -	23,899	1,233	26,350 -	26,399	1,383	28,850 -	28,899	1,533
	21,400 -	21,449	1,086	23,900 -	23,949	1,236	26,400 -	26,449	1,386	28,900 -	28,949	1,536
	21,450 -	21,499	1,089	23,950 -	23,999	1,239	26,450 -	26,499	1,389	28,950 -	28,999	1,539
	21,500 -	21,549	1,092	\$24,000 -	24,049	\$1,242	26,500 -	26,549	1,392	\$29,000 -	29,049	\$1,542
	21,550 -	21,599	1,095	24,050 -	24,099	1,245	26,550 -	26,599	1,395	29,050 -	29,099	1,545
	21,600 -	21,649	1,098	24,100 -	24,149	1,248	26,600 -	26,649	1,398	29,100 -	29,149	1,548
	21,650 -	21,699	1,101	24,150 -	24,199	1,251	26,650 -	26,699	1,401	29,150 -	29,199	1,551
	21,700 -	21,749	1,104	24,200 -	24,249	1,254	26,700 -	26,749	1,404	29,200 -	29,249	1,554
	21,750 -	21,799	1,107	24,250 -	24,299	1,257	26,750 -	26,799	1,407	29,250 -	29,299	1,557
	21,800 -	21,849	1,110	24,300 -	24,349	1,260	26,800 -	26,849	1,410	29,300 -	29,349	1,560
	21,850 -	21,899	1,113	24,350 -	24,399	1,263	26,850 -	26,899	1,413	29,350 -	29,399	1,563
	21,900 -	21,949	1,116	24,400 -	24,449	1,266	26,900 -	26,949	1,416	29,400 -	29,449	1,566
	21,950 -	21,999	1,119	24,450 -	24,499	1,269	26,950 -	26,999	1,419	29,450 -	29,499	1,569
	\$22,000 -	22,049	\$1,122	24,500 -	24,549	1,272	\$27,000 -	27,049	\$1,422	29,500 -	29,549	1,572
	22,050 -	22,099	1,125	24,550 -	24,599	1,275	27,050 -	27,099	1,425	29,550 -	29,599	1,575
	22,100 -	22,149	1,128	24,600 -	24,649	1,278	27,100 -	27,149	1,428	29,600 -	29,649	1,578
	22,150 -	22,199	1,131	24,650 -	24,699	1,281	27,150 -	27,199	1,431	29,650 -	29,699	1,581
	22,200 -	22,249	1,134	24,700 -	24,749	1,284	27,200 -	27,249	1,434	29,700 -	29,749	1,584
	22,250 -	22,299	1,137	24,750 -	24,799	1,287	27,250 -	27,299	1,437	29,750 -	29,799	1,587
	22,300 -	22,349	1,140	24,800 -	24,849	1,290	27,300 -	27,349	1,440	29,800 -	29,849	1,590
	22,350 -	22,399	1,143	24,850 -	24,899	1,293	27,350 -	27,399	1,443	29,850 -	29,899	1,593
	22,400 -	22,449	1,146	24,900 -	24,949	1,296	27,400 -	27,449	1,446	29,900 -	29,949	1,596
	22,450 -	22,499	1,149	24,950 -	24,999	1,299	27,450 -	27,499	1,449	29,950 -	29,999	1,599

Tax tables for Income of \$100,000 or less continued

_	axable income		mount of tax	Taxable income		Amount of tax			mount of tax	Taxable income		Amount of tax
1	30,000 - 32,49		#4.000	\$32,500 - 34,99		Φ4.7E0	\$35,000 - 37,49		#4.000	\$37,500 - 39,9		ФО ОГО
	\$30,000 -	30,049	\$1,602	\$32,500 -	32,549	\$1,752	\$35,000 -	35,049	\$1,902	\$37,500 -	37,549	\$2,052
	30,050 -	30,099	1,605	32,550 -	32,599	1,755	35,050 -	35,099	1,905	37,550 -	37,599	2,055
	30,100 -	30,149	1,608	32,600 -	32,649	1,758	35,100 -	35,149	1,908	37,600 -	37,649	2,058
	30,150 -	30,199	1,611	32,650 -	32,699	1,761	35,150 -	35,199	1,911	37,650 -	37,699	2,061
	30,200 -	30,249	1,614	32,700 -	32,749	1,764	35,200 -	35,249	1,914	37,700 -	37,749	2,064
	30,250 -	30,299	1,617	32,750 -	32,799	1,767	35,250 -	35,299	1,917	37,750 -	37,799	2,067
	30,300 -	30,349	1,620	32,800 -	32,849	1,770	35,300 -	35,349	1,920	37,800 -	37,849	2,070
	30,350 -	30,399	1,623	32,850 -	32,899	1,773	35,350 -	35,399	1,923	37,850 -	37,899	2,073
	30,400 -	30,449	1,626	32,900 -	32,949	1,776	35,400 -	35,449	1,926	37,900 -	37,949	2,076
	30,450 -	30,499	1,629	32,950 -	32,999	1,779	35,450 -	35,499	1,929	37,950 -	37,999	2,079
	30,500 -	30,549	1,632	\$33,000 -	33,049	\$1,782	35,500 -	35,549	1,932	\$38,000 -	38,049	\$2,082
	30,550 -	30,599	1,635	33,050 -	33,099	1,785	35,550 -	35,599	1,935	38,050 -	38,099	2,085
	30,600 -	30,649	1,638	33,100 -	33,149	1,788	35,600 -	35,649	1,938	38,100 -	38,149	2,088
	30,650 -	30,699	1,641	33,150 -	33,199	1,791	35,650 -	35,699	1,941	38,150 -	38,199	2,091
	30,700 -	30,749	1,644	33,200 -	33,249	1,794	35,700 -	35,749	1,944	38,200 -	38,249	2,094
	30,750 -	30,799	1,647	33,250 -	33,299	1,797	35,750 -	35,799	1,947	38,250 -	38,299	2,097
	30,800 -	30,849	1,650	33,300 -	33,349	1,800	35,800 -	35,849	1,950	38,300 -	38,349	2,100
	30,850 -	30,899	1,653	33,350 -	33,399	1,803	35,850 -	35,899	1,953	38,350 -	38,399	2,103
	30,900 -	30,949	1,656	33,400 -	33,449	1,806	35,900 -	35,949	1,956	38,400 -	38,449	2,106
	30,950 -	30,999	1,659	33,450 -	33,499	1,809	35,950 -	35,999	1,959	38,450 -	38,499	2,109
	\$31,000 -	31,049	\$1,662	33,500 -	33,549	1,812	\$36,000 -	36,049	\$1,962	38,500 -	38,549	2,112
	31,050 -	31,099	1,665	33,550 -	33,599	1,815	36,050 -	36,099	1,965	38,550 -	38,599	2,115
	31,100 -	31,149	1,668	33,600 -	33,649	1,818	36,100 -	36,149	1,968	38,600 -	38,649	2,118
	31,150 -	31,199	1,671	33,650 -	33,699	1,821	36,150 -	36,199	1,971	38,650 -	38,699	2,121
	31,200 -	31,249	1,674	33,700 -	33,749	1,824	36,200 -	36,249	1,974	38,700 -	38,749	2,124
	31,250 -	31,299	1,677	33,750 -	33,799	1,827	36,250 -	36,299	1,977	38,750 -	38,799	2,127
	31,300 -	31,349	1,680	33,800 -	33,849	1,830	36,300 -	36,349	1,980	38,800 -	38,849	2,130
	31,350 -	31,399	1,683	33,850 -	33,899	1,833	36,350 -	36,399	1,983	38,850 -	38,899	2,133
	31,400 -	31,449	1,686	33,900 -	33,949	1,836	36,400 -	36,449	1,986	38,900 -	38,949	2,136
	31,450 -	31,499	1,689	33,950 -	33,999	1,839	36,450 -	36,499	1,989	38,950 -	38,999	2,139
	31,500 -	31,549	1,692	\$34,000 -	34,049	\$1,842	36,500 -	36,549	1,992	\$39,000 -	39,049	\$2,142
	31,550 -	31,599	1,695	34,050 -	34,099	1,845	36,550 -	36,599	1,995	39,050 -	39,099	2,145
	31,600 -	31,649	1,698	34,100 -	34,149	1,848	36,600 -	36,649	1,998	39,100 -	39,149	2,148
	31,650 -	31,699	1,701	34,150 -	34,199	1,851	36,650 -	36,699	2,001	39,150 -	39,199	2,151
	31,700 -	31,749	1,704	34,200 -	34,249	1,854	36,700 -	36,749	2,004	39,200 -	39,249	2,154
	31,750 -	31,799	1,707	34,250 -	34,299	1,857	36,750 -	36,799	2,007	39,250 -	39,299	2,157
	31,800 -	31,849	1,710	34,300 -	34,349	1,860	36,800 -	36,849	2,010	39,300 -	39,349	2,160
	31,850 -	31,899	1,713	34,350 -	34,399	1,863	36,850 -	36,899	2,013	39,350 -	39,399	2,163
	31,900 -	31,949	1,716	34,400 -	34,449	1,866	36,900 -	36,949	2,016	39,400 -	39,449	2,166
	31,950 -	31,999	1,719	34,450 -	34,499	1,869	36,950 -	36,999	2,019	39,450 -	39,499	2,169
	\$32,000 -	32,049	\$1,722		34,549	1,872	\$37,000 -	37,049	\$2,022	39,500 -	39,549	2,172
	32,050 -	32,099	1,725		34,599	1,875	37,050 -	37,099	2,025	39,550 -	39,599	2,175
	32,100 -	32,149	1,728	34,600 -	34,649	1,878	37,100 -	37,149	2,028	39,600 -	39,649	2,178
	32,150 -	32,199	1,731	34,650 -	34,699	1,881	37,150 -	37,199	2,031	39,650 -	39,699	2,181
	32,200 -	32,249	1,734	34,700 -	34,749	1,884	37,200 -	37,249	2,034	39,700 -	39,749	2,184
	32,250 -	32,299	1,737	34,750 -	34,799	1,887	37,250 -	37,299	2,037	39,750 -	39,799	2,187
	32,300 -	32,349	1,740	34,800 -	34,849	1,890	37,300 -	37,349	2,040	39,800 -	39,849	2,190
	32,350 -	32,399	1,743		34,899	1,893	37,350 -	37,399	2,043	39,850 -	39,899	2,193
	32,400 -	32,449	1,746		34,949	1,896	37,400 -	37,449	2,046	39,900 -	39,949	2,196
	32,450 -	32,499	1,749	34,950 -	34,999	1,899	37,450 -	37,499	2,049	39,950 -	39,999	2,199

Та	axable income	A	mount of tax	Taxable income		Amount of tax	Taxable income		Amount of tax	Taxable income		Amount of tax
\$	40,000 - 42,499	9		\$42,500 - 44,9	99		\$45,000 - 47,49	9		\$47,500 - 49,9	99	
	\$40,000 -	40,049	\$2,202	\$42,500 -	42,549	\$2,364	\$45,000 -	45,049	\$2,527	\$47,500 -	47,549	\$2,689
	40,050 -	40,099	2,205	42,550 -	42,599	2,367	45,050 -	45,099	2,530	47,550 -	47,599	2,692
	40,100 -	40,149	2,208	42,600 -	42,649	2,371	45,100 -	45,149	2,533	47,600 -	47,649	2,696
	40,150 -	40,199	2,211	42,650 -	42,699	2,374	45,150 -	45,199	2,536	47,650 -	47,699	2,699
	40,200 -	40,249	2,215	42,700 -	42,749	2,377	45,200 -	45,249	2,540	47,700 -	47,749	2,702
	40,250 -	40,299	2,218	42,750 -	42,799	2,380	45,250 -	45,299	2,543	47,750 -	47,799	2,705
	40,300 -	40,349	2,221	42,800 -	42,849	2,384	45,300 -	45,349	2,546	47,800 -	47,849	2,709
	40,350 -	40,399	2,224	42,850 -	42,899	2,387	45,350 -	45,399	2,549	47,850 -	47,899	2,712
	40,400 -	40,449	2,228	42,900 -	42,949	2,390	45,400 -	45,449	2,553	47,900 -	47,949	2,715
	40,450 -	40,499	2,231	42,950 -	42,999	2,393	45,450 -	45,499	2,556	47,950 -	47,999	2,718
	40,500 -	40,549	2,234	\$43,000 -	43,049	\$2,397	45,500 -	45,549	2,559	\$48,000 -	48,049	\$2,722
	40,550 -	40,599	2,237	43,050 -	43,099	2,400	45,550 -	45,599	2,562	48,050 -	48,099	2,725
	40,600 -	40,649	2,241	43,100 -	43,149	2,403	45,600 -	45,649	2,566	48,100 -	48,149	2,728
	40,650 -	40,699	2,244	43,150 -	43,199	2,406	45,650 -	45,699	2,569	48,150 -	48,199	2,731
	40,700 -	40,749	2,247	43,200 -	43,249	2,410	45,700 -	45,749	2,572	48,200 -	48,249	2,735
	40,750 -	40,799	2,250	43,250 -	43,299	2,413	45,750 -	45,799	2,575	48,250 -	48,299	2,738
	40,800 -	40,849	2,254	43,300 -	43,349	2,416	45,800 -	45,849	2,579	48,300 -	48,349	2,741
	40,850 -	40,899	2,257	43,350 -	43,399	2,419	45,850 -	45,899	2,582	48,350 -	48,399	2,744
	40,900 -	40,949	2,260	43,400 -	43,449	2,423	45,900 -	45,949	2,585	48,400 -	48,449	2,748
	40,950 -	40,999	2,263	43,450 -	43,499	2,426	45,950 -	45,999	\$2,588	48,450 -	48,499	2,751
	\$41,000 -	41,049	\$2,267	43,500 -	43,549	2,429	\$46,000 -	46,049	\$2,592	48,500 -	48,549	2,754
	41,050 -	41,099	2,270	43,550 -	43,599	2,432	46,050 -	46,099	2,595	48,550 -	48,599	2,757
	41,100 -	41,149	2,273	43,600 -	43,649	2,436	46,100 -	46,149	2,598	48,600 -	48,649	2,761
	41,150 -	41,199	2,276	43,650 -	43,699	2,439	46,150 -	46,199	2,601	48,650 -	48,699	2,764
	41,200 -	41,249	2,280	43,700 -	43,749	2,442	46,200 -	46,249	2,605	48,700 -	48,749	2,767
	41,250 -	41,299	2,283	43,750 -	43,799	2,445	46,250 -	46,299	2,608	48,750 -	48,799	2,770
	41,300 -	41,349	2,286	43,800 -	43,849	2,449	46,300 -	46,349	2,611	48,800 -	48,849	2,774
	41,350 -	41,399	2,289	43,850 -	43,899	2,452	46,350 -	46,399	2,614	48,850 -	48,899	2,777
	41,400 -	41,449	2,293	43,900 -	43,949	2,455	46,400 -	46,449	2,618	48,900 -	48,949	2,780
	41,450 -	41,499	2,296	43,950 -	43,999	2,458	46,450 -	46,499	2,621	48,950 -	48,999	\$2,783
	41,500 -	41,549	2,299	\$44,000 -	44,049	\$2,462	46,500 -	46,549	2,624	\$49,000 -	49,049	\$2,787
	41,550 -	41,599	2,302	44,050 -	44,099	2,465	46,550 -	46,599	2,627	49,050 -	49,099	2,790
	41,600 -	41,649	2,306	44,100 -	44,149	2,468	46,600 -	46,649	2,631	49,100 -	49,149	2,793
	41,650 -	41,699	2,309	44,150 -	44,199	2,471	46,650 -	46,699	2,634	49,150 -	49,199	2,796
	41,700 -	41,749	2,312	44,200 -	44,249	2,475	46,700 -	46,749	2,637	49,200 -	49,249	2,800
	41,750 -	41,799	2,315	44,250 -	44,299	2,478	46,750 -	46,799	2,640	49,250 -	49,299	2,803
	41,800 -	41,849	2,319	44,300 -	44,349	2,481	46,800 -	46,849	2,644	49,300 -	49,349	2,806
	41,850 -	41,899	2,322	44,350 -	44,399	2,484	46,850 -	46,899	2,647	49,350 -	49,399	2,809
	41,900 -	41,949	2,325	44,400 -	44,449	2,488	46,900 -	46,949	2,650	49,400 -	49,449	2,813
	41,950 -	41,999	2,328	44,450 -	44,499	2,491	46,950 -	46,999	2,653	49,450 -	49,499	2,816
	\$42,000 -	42,049	\$2,332	44,500 -	44,549	2,494	\$47,000 -	47,049	\$2,657	49,500 -	49,549	2,819
	42,050 -	42,099	2,335	44,550 -	44,599	2,497	47,050 -	47,099	2,660	49,550 -	49,599	2,822
	42,100 -	42,149	2,338	44,600 -	44,649	2,501	47,100 -	47,149	2,663	49,600 -	49,649	2,826
	42,150 -	42,199	2,341	44,650 -	44,699	2,504	47,150 -	47,199	2,666	49,650 -	49,699	2,829
	42,200 -	42,249	2,345	44,700 -	44,749	2,507	47,200 -	47,249	2,670	49,700 -	49,749	2,832
	42,250 -	42,299	2,348	44,750 -	44,799	2,510	47,250 -	47,299	2,673	49,750 -	49,799	2,835
	42,300 -	42,349	2,351	44,800 -	44,849	2,514	47,300 -	47,349	2,676	49,800 -	49,849	2,839
	42,350 -	42,399	2,354	44,850 -	44,899	2,517	47,350 -	47,399	2,679	49,850 -	49,899	2,842
	42,400 -	42,449	2,358	44,900 -	44,949	2,520	47,400 -	47,449	2,683	49,900 -	49,949	2,845
	42,450 -	42,499	2,361	44,950 -	44,999	2,523	47,450 -	47,499	2,686	49,950 -	49,999	2,848

Tax tables for Income of \$100,000 or less continued

	axable income		mount of tax	Taxable income \$52,500 - 54,9		Amount of tax	Taxable income		mount of tax	Taxable income		Amount of tax
2	\$50,000 - 52,499		<u></u>	· · ·		¢2.04.4	\$55,000 - 57,49		¢2 477	\$57,500 - 59,9		¢2 220
	\$50,000 -	50,049	\$2,852		52,549	\$3,014	\$55,000 -	55,049	\$3,177	\$57,500 -	57,549	\$3,339
	50,050 - 50,100 -	50,099 50,149	2,855 2,858	52,550 - 52,600 -	52,599	3,017	55,050 - 55,100 -	55,099 55,149	3,180	57,550 - 57,600 -	57,599 57,640	3,342
	•		•		52,649	3,021			3,183	57,650 -	57,649	3,346
	50,150 -	50,199	2,861	52,650 -	52,699	3,024	55,150 -	55,199	3,186	•	57,699	3,349
	50,200 -	50,249	2,865	52,700 -	52,749	3,027	55,200 -	55,249	3,190	57,700 -	57,749	3,352
	50,250 -	50,299	2,868	52,750 -	52,799	3,030	55,250 -	55,299	3,193	57,750 -	57,799	3,355
	50,300 -	50,349	2,871	52,800 -	52,849	3,034	55,300 -	55,349	3,196	57,800 -	57,849 57,899	3,359 3,362
	50,350 - 50,400 -	50,399	2,874		52,899	3,037	55,350 - 55,400 -	55,399	3,199	57,850 -	•	
	50,400 - 50,450 -	50,449	2,878 2,881	52,900 - 52,950 -	52,949	3,040	55,450 -	55,449 55,499	3,203 3,206	57,900 -	57,949	3,365
	50,450 -	50,499 50,549	2,884	\$53,000 -	52,999 53,049	3,043 \$3,047	55,500 -	55,549	3,200	57,950 - \$58,000 -	57,999 58,049	3,368 \$3,372
	50,550 -	50,549	2,887		53,049	3,050	55,550 -	55,549	3,209	58,050 -	58,099	3,375
	50,600 -	50,599	2,891	53,000 -	53,149	3,053	55,600 -	55,649		58,100 -	58,149	3,378
	50,650 -	50,649	2,894			3,056	55,650 -	55,699	3,216	58,150 -	•	
	50,700 -	50,749	2,897	53,150 - 53,200 -	53,199 53,249	3,060	55,700 -	55,749	3,219 3,222	58,200 -	58,199 58,249	3,381 3,385
	50,750 -	50,749	2,900	53,250 -	53,249	3,063	55,750 -	55,749	3,225	58,250 -	58,299	3,388
	50,800 -	50,799	2,900	53,300 -	53,349	3,066	55,800 -		3,229	58,300 -	58,349	3,380
	50,850 -	50,849	2,904	·	53,349	3,069	55,850 -	55,849 55,899	3,229	58,350 -	58,399	3,391
	50,900 -	50,899	2,907	53,400 -	53,449	3,009	55,900 -	55,949	3,235	58,400 -	58,449	3,394
	50,950 -	50,949	2,913	53,450 -	53,499	3,076	55,950 -	55,999	3,238	58,450 -	58,499	3,401
-	\$51,000 -	51,049	\$2,917	•	53,549	3,079	\$56,000 -	56,049	\$3,242	58,500 -	58,549	3,404
	51,050 -	51,049	2,920	53,550 -	53,599	3,082	56,050 -	56,099	3,245	58,550 -	58,599	3,404
	51,100 -	51,149	2,923	53,600 -	53,649	3,086	56,100 -	56,149	3,248	58,600 -	58,649	3,411
	51,150 -	51,149	2,926	53,650 -	53,699	3,089	56,150 -	56,199	3,251	58,650 -	58,699	3,411
	51,130 -	51,199	2,920	53,700 -	53,749	3,092	56,200 -	56,249	3,255	58,700 -	58,749	3,414
	51,250 -	51,249	2,933	53,750 -	53,799	3,092	56,250 -	56,299	3,258	58,750 -	58,799	3,417
	51,300 -	51,349	2,936	53,800 -	53,849	3,099	56,300 -	56,349	3,261	58,800 -	58,849	3,424
	51,350 -	51,399	2,939	53,850 -	53,899	3,102	56,350 -	56,399	3,264	58,850 -	58,899	3,427
	51,400 -	51,449	2,943	53,900 -	53,949	3,102	56,400 -	56,449	3,268	58,900 -	58,949	3,430
	51,450 -	51,449	2,946	53,950 -	53,999	3,108	56,450 -	56,499	3,200	58,950 -	58,999	3,433
	51,500 -	51,549	2,949	\$54,000 -	54,049	\$3,112	56,500 -	56,549	3,274	\$59,000 -	59,049	\$3,437
	51,550 -	51,599	2,952		54,099	3,115	56,550 -	56,599	3,277	59,050 -	59,099	3,440
	51,600 -	51,649	2,956	54,100 -	54,149	3,118	56,600 -	56,649	3,281	59,100 -	59,149	3,443
	51,650 -	51,699	2,959		54,199	3,121	56,650 -	56,699	3,284	59,150 -	59,199	3,446
	51,700 -	51,749	2,962	54,200 -	54,249	3,125	56,700 -	56,749	3,287	59,200 -	59,249	3,450
	51,750 -	51,799	2,965	54,250 -	54,299	3,128	56,750 -	56,799	3,290	59,250 -	59,299	3,453
	51,800 -	51,849	2,969	54,300 -	54,349	3,131	56,800 -	56,849	3,294	59,300 -	59,349	3,456
	51,850 -	51,899	2,972	*	54,399	3,134	56,850 -	56,899	3,297	59,350 -	59,399	3,459
	51,900 -	51,949	2,975	•	54,449	3,138	56,900 -	56,949	3,300	•	•	3,463
	51,950 -	51,999	2,978		54,499	3,141	56,950 -	56,999	3,303	59,450 -	59,499	3,466
-	\$52,000 -	52,049	\$2,982	•	54,549	3,144	\$57,000 -	57,049	\$3,307		59,549	3,469
	52,050 -	52,099	2,985		54,599	3,147	57,050 -	57,099	3,310	59,550 -	59,599	3,472
	52,100 -	52,149	2,988	54,600 -	54,649	3,151	57,100 -	57,149	3,313	59,600 -	59,649	3,476
	52,150 -	52,199	2,991		54,699	3,154	57,150 -	57,199	3,316	59,650 -	59,699	3,479
	52,200 -	52,249	2,995		54,749	3,157	57,200 -	57,249	3,320	59,700 -	59,749	3,482
	52,250 -	52,299	2,998		54,799	3,160	57,250 -	57,299	3,323	59,750 -	59,799	3,485
	52,300 -	52,349	3,001		54,849	3,164	57,300 -	57,349	3,326	59,800 -	59,849	3,489
	52,350 -	52,399	3,004		54,899	3,167	57,350 -	57,399	3,329	59,850 -	59,899	3,492
	52,400 -	52,449	3,008	•	54,949	3,170	57,400 -	57,449	3,333	59,900 -	59,949	3,495
	52,450 -	52,499	3,011		54,999	3,173	57,450 -	57,499	3,336	59,950 -	59,999	3,498
	J=, 700	J_,	-,0.1	2 .,000	2 .,000	2,	2.,.00	,.00	2,000	22,000		2,.00

	Taxable income		mount of tax	Taxable income		Amount of tax	Taxable income		mount of tax	Taxable income		mount of tax
	\$60,000 - 62,49			\$62,500 - 64,9			\$65,000 - 67,49			\$67,500 - 69,9		
	\$60,000 -	60,049	\$3,501	\$62,500 -	62,549	\$3,714	\$65,000 -	65,049	\$3,926	\$67,500 -	67,549	\$4,139
	60,050 -	60,099	3,505	62,550 -	62,599	3,718	65,050 -	65,099	3,930	67,550 -	67,599	4,143
	60,100 -	60,149	3,510	62,600 -	62,649	3,722	65,100 -	65,149	3,935	67,600 -	67,649	4,147
	60,150 -	60,199	3,514	62,650 -	62,699	3,726	65,150 -	65,199	3,939	67,650 -	67,699	4,151
	60,200 -	60,249	3,518	62,700 -	62,749	3,731	65,200 -	65,249	3,943	67,700 -	67,749	4,156
	60,250 -	60,299	3,522	62,750 -	62,799	3,735	65,250 -	65,299	3,947	67,750 -	67,799	4,160
	60,300 -	60,349	3,527	62,800 -	62,849	3,739	65,300 -	65,349	3,952	67,800 -	67,849	4,164
	60,350 -	60,399	3,531	62,850 -	62,899	3,743	65,350 -	65,399	3,956	67,850 -	67,899	4,168
	60,400 -	60,449	3,535	62,900 -	62,949	3,748	65,400 -	65,449	3,960	67,900 -	67,949	4,173
	60,450 -	60,499	3,539	62,950 -	62,999	3,752	65,450 -	65,499	3,964	67,950 -	67,999	4,177
	60,500 -	60,549	3,544	\$63,000 -	63,049	\$3,756	65,500 -	65,549	3,969	\$68,000 -	68,049	\$4,181
	60,550 -	60,599	3,548	63,050 -	63,099	3,760	65,550 -	65,599	3,973	68,050 -	68,099	4,185
	60,600 -	60,649	3,552	63,100 -	63,149	3,765	65,600 -	65,649	3,977	68,100 -	68,149	4,190
	60,650 -	60,699	3,556	63,150 -	63,199	3,769	65,650 -	65,699	3,981	68,150 -	68,199	4,194
	60,700 -	60,749	3,561	63,200 -	63,249	3,773	65,700 -	65,749	3,986	68,200 -	68,249	4,198
	60,750 -	60,799	3,565	63,250 -	63,299	3,777	65,750 -	65,799	3,990	68,250 -	68,299	4,202
	60,800 -	60,849	3,569	63,300 -	63,349	3,782	65,800 -	65,849	3,994	68,300 -	68,349	4,207
	60,850 -	60,899	3,573	63,350 -	63,399	3,786	65,850 -	65,899	3,998	68,350 -	68,399	4,211
	60,900 -	60,949	3,578	63,400 -	63,449	3,790	65,900 -	65,949	4,003	68,400 -	68,449	4,215
	60,950 -	60,999	3,582	63,450 -	63,499	3,794	65,950 -	65,999	4,007	68,450 -	68,499	4,219
•	\$61,000 -	61,049	\$3,586	63,500 -	63,549	3,799	\$66,000 -	66,049	\$4,011	68,500 -	68,549	4,224
	61,050 -	61,099	3,590	63,550 -	63,599	3,803	66,050 -	66,099	4,015	68,550 -	68,599	4,228
	61,100 -	61,149	3,595	63,600 -	63,649	3,807	66,100 -	66,149	4,020	68,600 -	68,649	4,232
	61,150 -	61,199	3,599	63,650 -	63,699	3,811	66,150 -	66,199	4,024	68,650 -	68,699	4,236
	61,200 -	61,249	3,603	63,700 -	63,749	3,816	66,200 -	66,249	4,028	68,700 -	68,749	4,241
	61,250 -	61,299	3,607	63,750 -	63,799	3,820	66,250 -	66,299	4,020	68,750 -	68,799	4,245
	61,300 -	61,349	3,612	63,800 -	63,849	3,824	66,300 -	66,349	4,032	68,800 -	68,849	4,249
	61,350 -	61,399	3,616	*	63,899	•	66,350 -	66,399	4,037	68,850 -	68,899	
	•			*		3,828			•		•	4,253
	61,400 -	61,449	3,620	63,900 -	63,949	3,833	66,400 -	66,449	4,045	68,900 -	68,949	4,258
	61,450 -	61,499	3,624	63,950 -	63,999	3,837	66,450 -	66,499	4,049	68,950 -	68,999	4,262
	61,500 -	61,549	3,629	\$64,000 -	64,049	\$3,841	66,500 -	66,549	4,054	\$69,000 -	69,049	\$4,266
	61,550 -	61,599	3,633	64,050 -	64,099	3,845	66,550 -	66,599	4,058	69,050 -	69,099	4,270
	61,600 -	61,649	3,637	64,100 -	64,149	3,850	66,600 -	66,649	4,062	69,100 -	69,149	4,275
	61,650 -	61,699	3,641	64,150 -	64,199	3,854	66,650 -	66,699	4,066	69,150 -	69,199	4,279
	61,700 -	61,749	3,646	64,200 -	64,249	3,858	66,700 -	66,749	4,071	69,200 -	69,249	4,283
	61,750 -	61,799	3,650	64,250 -	64,299	3,862	66,750 -	66,799	4,075	69,250 -	69,299	4,287
	61,800 -	61,849	3,654	64,300 -	64,349	3,867	66,800 -	66,849	4,079	69,300 -	69,349	4,292
	61,850 -	61,899	3,658	64,350 -	64,399	3,871	66,850 -	66,899	4,083	69,350 -	69,399	4,296
	61,900 -	61,949	3,663	64,400 -	64,449	3,875	66,900 -	66,949	4,088	69,400 -	69,449	4,300
	61,950 -	61,999	3,667		64,499	3,879	66,950 -	66,999	4,092	69,450 -	69,499	4,304
	\$62,000 -	62,049	\$3,671		64,549	3,884	\$67,000 -	67,049	\$4,096	69,500 -	69,549	4,309
	62,050 -	62,099	3,675		64,599	3,888	67,050 -	67,099	4,100	69,550 -	69,599	4,313
	62,100 -	62,149	3,680		64,649	3,892	67,100 -	67,149	4,105	69,600 -	69,649	4,317
	62,150 -	62,199	3,684		64,699	3,896	67,150 -	67,199	4,109	69,650 -	69,699	4,321
	62,200 -	62,249	3,688	64,700 -	64,749	3,901	67,200 -	67,249	4,113	69,700 -	69,749	4,326
	62,250 -	62,299	3,692	64,750 -	64,799	3,905	67,250 -	67,299	4,117	69,750 -	69,799	4,330
	62,300 -	62,349	3,697	64,800 -	64,849	3,909	67,300 -	67,349	4,122	69,800 -	69,849	4,334
	62,350 -	62,399	3,701	64,850 -	64,899	3,913	67,350 -	67,399	4,126	69,850 -	69,899	4,338
	62,400 -	62,449	3,705	64,900 -	64,949	3,918	67,400 -	67,449	4,130	69,900 -	69,949	4,343
	62,450 -	62,499	3,709	64,950 -	64,999	3,922	67,450 -	67,499	4,134	69,950 -	69,999	4,347

Tax tables for Income of \$100,000 or less continued

		A	_	Amount of tax
\$70,000 - 72,499		\$77,500 - 79,999		A
\$70,000 - 70,049 \$ 4,351 \$ 72,500 - 72,549 \$ 4,564 \$ 75,000 - 75,049			77,549	\$4,989
70,050 - 70,099 4,355 72,550 - 72,599 4,568 75,050 - 75,099			77,599	4,993
70,100 - 70,149 4,360 72,600 - 72,649 4,572 75,100 - 75,149	*		77,649	4,997
70,150 - 70,199 4,364 72,650 - 72,699 4,576 75,150 - 75,199	*		77,699	5,001
70,200 - 70,249 4,368 72,700 - 72,749 4,581 75,200 - 75,249		•	77,749	5,006
70,250 - 70,299 4,372 72,750 - 72,799 4,585 75,250 - 75,299	4,797	· ·	77,799	5,010
70,300 - 70,349 4,377 72,800 - 72,849 4,589 75,300 - 75,349	4,802	77,800 -	77,849	5,014
70,350 - 70,399 4,381 72,850 - 72,899 4,593 75,350 - 75,399	4,806	· ·	77,899	5,018
70,400 - 70,449 4,385 72,900 - 72,949 4,598 75,400 - 75,449	4,810	77,900 -	77,949	5,023
70,450 - 70,499 4,389 72,950 - 72,999 4,602 75,450 - 75,499	4,814	77,950 -	77,999	5,027
70,500 - 70,549 4,394 \$73,000 - 73,049 \$ 4,606 75,500 - 75,549	4,819	\$78,000 -	78,049	\$5,031
70,550 - 70,599 4,398 73,050 - 73,099 4,610 75,550 - 75,599	4,823	78,050 -	78,099	5,035
70,600 - 70,649 4,402 73,100 - 73,149 4,615 75,600 - 75,649	4,827	78,100 -	78,149	5,040
70,650 - 70,699 4,406 73,150 - 73,199 4,619 75,650 - 75,699	4,831	78,150 -	78,199	5,044
70,700 - 70,749 4,411 73,200 - 73,249 4,623 75,700 - 75,749	4,836	78,200 -	78,249	5,048
70,750 - 70,799 4,415 73,250 - 73,299 4,627 75,750 - 75,799	4,840	78,250 -	78,299	5,052
70,800 - 70,849 4,419 73,300 - 73,349 4,632 75,800 - 75,849	4,844	78,300 -	78,349	5,057
70,850 - 70,899 4,423 73,350 - 73,399 4,636 75,850 - 75,899	4,848	78,350 -	78,399	5,061
70,900 - 70,949 4,428 73,400 - 73,449 4,640 75,900 - 75,949	4,853	78,400 -	78,449	5,065
70,950 - 70,999 4,432 73,450 - 73,499 4,644 75,950 - 75,999	4,857	78,450 -	78,499	5,069
\$71,000 - 71,049 \$4,436 73,500 - 73,549 4,649 \$76,000 - 76,049	\$4,861	78,500 -	78,549	5,074
71,050 - 71,099 4,440 73,550 - 73,599 4,653 76,050 - 76,099	4,865	78,550 -	78,599	5,078
71,100 - 71,149 4,445 73,600 - 73,649 4,657 76,100 - 76,149	4,870	78,600 -	78,649	5,082
71,150 - 71,199 4,449 73,650 - 73,699 4,661 76,150 - 76,199	4,874	78,650 -	78,699	5,086
71,200 - 71,249 4,453 73,700 - 73,749 4,666 76,200 - 76,249	4,878	78,700 -	78,749	5,091
71,250 - 71,299 4,457 73,750 - 73,799 4,670 76,250 - 76,299	4,882	78,750 -	78,799	5,095
71,300 - 71,349 4,462 73,800 - 73,849 4,674 76,300 - 76,349	4,887	78,800 -	78,849	5,099
71,350 - 71,399 4,466 73,850 - 73,899 4,678 76,350 - 76,399	4,891	78,850 -	78,899	5,103
71,400 - 71,449 4,470 73,900 - 73,949 4,683 76,400 - 76,449	4,895	78,900 -	78,949	5,108
71,450 - 71,499 4,474 73,950 - 73,999 4,687 76,450 - 76,499	4,899	78,950 -	78,999	5,112
71,500 - 71,549 4,479 \$74,000 - 74,049 \$ 4,691 76,500 - 76,549	4,904	\$79,000 -	79,049	\$5,116
71,550 - 71,599 4,483 74,050 - 74,099 4,695 76,550 - 76,599	4,908	79,050 -	79,099	5,120
71,600 - 71,649 4,487 74,100 - 74,149 4,700 76,600 - 76,649	4,912	79,100 -	79,149	5,125
71,650 - 71,699 4,491 74,150 - 74,199 4,704 76,650 - 76,699	4,916	79,150 -	79,199	5,129
71,700 - 71,749 4,496 74,200 - 74,249 4,708 76,700 - 76,749	4,921	79,200 -	79,249	5,133
71,750 - 71,799 4,500 74,250 - 74,299 4,712 76,750 - 76,799	4,925	79,250 -	79,299	5,137
71,800 - 71,849 4,504 74,300 - 74,349 4,717 76,800 - 76,849			79,349	5,142
71,850 - 71,899 4,508 74,350 - 74,399 4,721 76,850 - 76,899	4,933	79,350 -	79,399	5,146
71,900 - 71,949 4,513 74,400 - 74,449 4,725 76,900 - 76,949	4,938	79,400 -	79,449	5,150
71,950 - 71,999 4,517 74,450 - 74,499 4,729 76,950 - 76,999			79,499	5,154
\$72,000 - 72,049 \$4,521 74,500 - 74,549 4,734 \$77,000 - 77,049			79,549	5,159
72,050 - 72,099 4,525 74,550 - 74,599 4,738 77,050 - 77,099	4,950	79,550 -	79,599	5,163
72,100 - 72,149 4,530 74,600 - 74,649 4,742 77,100 - 77,149	4,955	79,600 -	79,649	5,167
72,150 - 72,199 4,534 74,650 - 74,699 4,746 77,150 - 77,199			79,699	5,171
72,200 - 72,249 4,538 74,700 - 74,749 4,751 77,200 - 77,249			79,749	5,176
72,250 - 72,299 4,542 74,750 - 74,799 4,755 77,250 - 77,299			79,799	5,180
72,300 - 72,349 4,547 74,800 - 74,849 4,759 77,300 - 77,349			79,849	5,184
72,350 - 72,399 4,551 74,850 - 74,899 4,763 77,350 - 77,399			79,899	5,188
72,400 - 72,449 4,555 74,900 - 74,949 4,768 77,400 - 77,449			79,949	5,193
72,450 - 72,499 4,559 74,950 - 74,999 4,772 77,450 - 77,499			79,999	5,197

	Taxable income	Aı	mount of tax	Taxable income		Amount of tax	Taxable income	А	mount of tax	Taxable income		Amount of tax
	\$80,000 - 82,499	•		\$82,500 - 84,9	99		\$85,000 - 87,49	99		\$87,500 - 89,9	99	
	\$80,000 -	80,049	\$5,201	\$82,500 -	82,549	\$5,414	\$85,000 -	85,049	\$5,626	\$87,500 -	87,549	\$5,839
	80,050 -	80,099	5,205	82,550 -	82,599	5,418	85,050 -	85,099	5,630	87,550 -	87,599	5,843
	80,100 -	80,149	5,210	82,600 -	82,649	5,422	85,100 -	85,149	5,635	87,600 -	87,649	5,847
	80,150 -	80,199	5,214	82,650 -	82,699	5,426	85,150 -	85,199	5,639	87,650 -	87,699	5,851
	80,200 -	80,249	5,218	82,700 -	82,749	5,431	85,200 -	85,249	5,643	87,700 -	87,749	5,856
	80,250 -	80,299	5,222	82,750 -	82,799	5,435	85,250 -	85,299	5,647	87,750 -	87,799	5,860
	80,300 -	80,349	5,227	82,800 -	82,849	5,439	85,300 -	85,349	5,652	87,800 -	87,849	5,864
	80,350 -	80,399	5,231	82,850 -	82,899	5,443	85,350 -	85,399	5,656	87,850 -	87,899	5,868
	80,400 -	80,449	5,235	82,900 -	82,949	5,448	85,400 -	85,449	5,660	87,900 -	87,949	5,873
	80,450 -	80,499	5,239	82,950 -	82,999	5,452	85,450 -	85,499	5,664	87,950 -	87,999	5,877
	80,500 -	80,549	5,244	\$83,000 -	83,049	\$5,456	85,500 -	85,549	5,669	\$88,000 -	88,049	\$5,881
	80,550 -	80,599	5,248	83,050 -	83,099	5,460	85,550 -	85,599	5,673	88,050 -	88,099	5,885
	80,600 -	80,649	5,252	83,100 -	83,149	5,465	85,600 -	85,649	5,677	88,100 -	88,149	5,890
	80,650 -	80,699	5,256	83,150 -	83,199	5,469	85,650 -	85,699	5,681	88,150 -	88,199	5,894
	80,700 -	80,749	5,261	83,200 -	83,249	5,473	85,700 -	85,749	5,686	88,200 -	88,249	5,898
	80,750 -	80,799	5,265	83,250 -	83,299	5,477	85,750 -	85,799	5,690	88,250 -	88,299	5,902
	80,800 -	80,849	5,269	83,300 -	83,349	5,482	85,800 -	85,849	5,694	88,300 -	88,349	5,907
	80,850 -	80,899	5,273	83,350 -	83,399	5,486	85,850 -	85,899	5,698	88,350 -	88,399	5,911
	80,900 -	80,949	5,278	83,400 -	83,449	5,490	85,900 -	85,949	5,703	88,400 -	88,449	5,915
	80,950 -	80,999	5,282	83,450 -	83,499	5,494	85,950 -	85,999	5,707	88,450 -	88,499	5,919
Ì	\$81,000 -	81,049	\$5,286	83,500 -	83,549	5,499	86,000 -	86,049	\$5,711	88,500 -	88,549	5,924
	81,050 -	81,099	5,290	83,550 -	83,599	5,503	86,050 -	86,099	5,715	88,550 -	88,599	5,928
	81,100 -	81,149	5,295	83,600 -	83,649	5,507	86,100 -	86,149	5,720	88,600 -	88,649	5,932
	81,150 -	81,199	5,299	83,650 -	83,699	5,511	86,150 -	86,199	5,724	88,650 -	88,699	5,936
	81,200 -	81,249	5,303	83,700 -	83,749	5,516	86,200 -	86,249	5,728	88,700 -	88,749	5,941
	81,250 -	81,299	5,307	83,750 -	83,799	5,520	86,250 -	86,299	5,732	88,750 -	88,799	5,945
	81,300 -	81,349	5,312	83,800 -	83,849	5,524	86,300 -	86,349	5,737	88,800 -	88,849	5,949
	81,350 -	81,399	5,316	83,850 -	83,899	5,528	86,350 -	86,399	5,741	88,850 -	88,899	5,953
	81,400 -	81,449	5,320	83,900 -	83,949	5,533	86,400 -	86,449	5,745	88,900 -	88,949	5,958
	81,450 -	81,499	5,324	83,950 -	83,999	5,537	86,450 -	86,499	5,749	88,950 -	88,999	5,962
	81,500 -	81,549	5,329	\$84,000 -	84,049	\$5,541	86,500 -	86,549	5,754	\$89,000 -	89,049	\$5,966
	81,550 -	81,599	5,333	84,050 -	84,099	5,545	86,550 -	86,599	5,758	89,050 -	89,099	5,970
	81,600 -	81,649	5,337	84,100 -	84,149	5,550	86,600 -	86,649	5,762	89,100 -	89,149	5,975
	81,650 -	81,699	5,341	84,150 -	84,199	5,554	86,650 -	86,699	5,766	89,150 -	89,199	5,979
	81,700 -	81,749	5,346	84,200 -	84,249	5,558	86,700 -	86,749	5,771	89,200 -	89,249	5,983
	81,750 -	81,799	5,350	84,250 -	84,299	5,562	86,750 -	86,799	5,775	89,250 -	89,299	5,987
	81,800 -	81,849	5,354	84,300 -	84,349	5,567	86,800 -	86,849	5,779	89,300 -	89,349	5,992
	81,850 -	81,899	5,358	84,350 -	84,399	5,571	86,850 -	86,899	5,783	89,350 -	89,399	5,996
	81,900 -	81,949	5,363	84,400 -	84,449	5,575	86,900 -	86,949	5,788	89,400 -	89,449	6,000
	81,950 -	81,999	5,367	84,450 -	84,499	5,579	86,950 -	86,999	5,792	89,450 -	89,499	6,004
i	\$82,000 -	82,049	\$5,371	84,500 -	84,549	5,584	\$87,000 -	87,049	\$5,796	89,500 -	89,549	6,009
	82,050 -	82,099	5,375	84,550 -	84,599	5,588	87,050 -	87,099	5,800	89,550 -	89,599	6,013
	82,100 -	82,149	5,380	84,600 -	84,649	5,592	87,100 -	87,149	5,805	89,600 -	89,649	6,017
	82,150 -	82,199	5,384	84,650 -	84,699	5,596	87,150 -	87,199	5,809	89,650 -	89,699	6,021
	82,200 -	82,249	5,388	84,700 -	84,749	5,601	87,200 -	87,249	5,813	89,700 -	89,749	6,026
	82,250 -	82,299	5,392	84,750 -	84,799	5,605	87,250 -	87,299	5,817	89,750 -	89,799	6,030
	82,300 -	82,349	5,397	84,800 -	84,849	5,609	87,300 -	87,349	5,822	89,800 -	89,849	6,034
	82,350 -	82,399	5,401	84,850 -	84,899	5,613	87,350 -	87,399	5,826	89,850 -	89,899	6,038
	82,400 -	82,449	5,405	84,900 -	84,949	5,618	87,400 -	87,449	5,830	89,900 -	89,949	6,043
	82,450 -	82,499	5,409	84,950 -	84,999	5,622	87,450 -	87,499	5,834	89,950 -	89,999	6,047

Tax tables for Income of \$100,000 or less continued

-	Taxable income		mount of tax	Taxable income		Amount of tax	Taxable income		mount of tax	Taxable income		mount of tax
•	\$90,000 - 92,499		C 0F4	\$92,500 - 94,9		ФС <u>ОС</u> 4	\$95,000 - 97,49		ФС 4 7 С	\$97,500 - \$99,		COO
		90,049	6,051	\$92,500 -	92,549	\$6,264	\$95,000 -	95,049	\$6,476	\$97,500 -	97,549	\$6,689
		90,099	6,055	92,550 -	92,599	6,268	95,050 -	95,099	6,480	97,550 -	97,599	6,693
		90,149	6,060	92,600 -	92,649	6,272	95,100 -	95,149	6,485	97,600 -	97,649	6,697
		90,199	6,064	92,650 -	92,699	6,276	95,150 -	95,199	6,489	97,650 -	97,699	6,701
	•	90,249	6,068	92,700 -	92,749	6,281	95,200 -	95,249	6,493	97,700 -	97,749	6,706
	•	90,299	6,072	92,750 -	92,799	6,285	95,250 -	95,299	6,497	97,750 -	97,799	6,710
		90,349	6,077	92,800 -	92,849	6,289	95,300 -	95,349	6,502	97,800 -	97,849	6,714
	•	90,399	6,081	92,850 -	92,899	6,293	95,350 -	95,399	6,506	97,850 -	97,899	6,718
		90,449	6,085	92,900 -	92,949	6,298	95,400 -	95,449	6,510	97,900 -	97,949	6,723
	· ·	90,499	6,089	92,950 -	92,999	6,302	95,450 -	95,499	6,514	97,950 -	97,999	6,727
	•	90,549	6,094	\$93,000 -	93,049	\$6,306	95,500 -	95,549	6,519	\$98,000 -	98,049	\$6,731
	· ·	90,599	6,098	93,050 -	93,099	6,310	95,550 -	95,599	6,523	98,050 -	98,099	6,735
	•	90,649	6,102	93,100 -	93,149	6,315	95,600 -	95,649	6,527	98,100 -	98,149	6,740
	•	90,699	6,106	93,150 -	93,199	6,319	95,650 -	95,699	6,531	98,150 -	98,199	6,744
		90,749	6,111	93,200 -	93,249	6,323	95,700 -	95,749	6,536	98,200 -	98,249	6,748
		90,799	6,115	93,250 -	93,299	6,327	95,750 -	95,799	6,540	98,250 -	98,299	6,752
		90,849	6,119	93,300 -	93,349	6,332	95,800 -	95,849	6,544	98,300 -	98,349	6,757
		90,899	6,123	93,350 -	93,399	6,336	95,850 -	95,899	6,548	98,350 -	98,399	6,761
	•	90,949	6,128	93,400 -	93,449	6,340	95,900 -	95,949	6,553	98,400 -	98,449	6,765
	90,950 -	90,999	6,132	93,450 -	93,499	6,344	95,950 -	95,999	\$6,557	98,450 -	98,499	6,769
		91,049	\$6,136	93,500 -	93,549	6,349	\$96,000 -	96,049	\$6,561	98,500 -	98,549	6,774
	•	91,099	6,140	93,550 -	93,599	6,353	96,050 -	96,099	6,565	98,550 -	98,599	6,778
	91,100 -	91,149	6,145	93,600 -	93,649	6,357	96,100 -	96,149	6,570	98,600 -	98,649	6,782
	91,150 -	91,199	6,149	93,650 -	93,699	6,361	96,150 -	96,199	6,574	98,650 -	98,699	6,786
	91,200 -	91,249	6,153	93,700 -	93,749	6,366	96,200 -	96,249	6,578	98,700 -	98,749	6,791
	91,250 -	91,299	6,157	93,750 -	93,799	6,370	96,250 -	96,299	6,582	98,750 -	98,799	6,795
	91,300 -	91,349	6,162	93,800 -	93,849	6,374	96,300 -	96,349	6,587	98,800 -	98,849	6,799
	91,350 -	91,399	6,166	93,850 -	93,899	6,378	96,350 -	96,399	6,591	98,850 -	98,899	6,803
	91,400 -	91,449	6,170	93,900 -	93,949	6,383	96,400 -	96,449	6,595	98,900 -	98,949	6,808
	91,450 -	91,499	6,174	93,950 -	93,999	6,387	96,450 -	96,499	6,599	98,950 -	98,999	6,812
	91,500 -	91,549	6,179	\$94,000 -	94,049	\$6,391	96,500 -	96,549	6,604	\$99,000 -	99,049	\$6,816
	91,550 -	91,599	6,183	94,050 -	94,099	6,395	96,550 -	96,599	6,608	99,050 -	99,099	6,820
	91,600 -	91,649	6,187	94,100 -	94,149	6,400	96,600 -	96,649	6,612	99,100 -	99,149	6,825
	91,650 -	91,699	6,191	94,150 -	94,199	6,404	96,650 -	96,699	6,616	99,150 -	99,199	6,829
	91,700 -	91,749	6,196	94,200 -	94,249	6,408	96,700 -	96,749	6,621	99,200 -	99,249	6,833
	91,750 -	91,799	6,200	94,250 -	94,299	6,412	96,750 -	96,799	6,625	99,250 -	99,299	6,837
	91,800 -	91,849	6,204	94,300 -	94,349	6,417	96,800 -	96,849	6,629	99,300 -	99,349	6,842
	•	91,899	6,208	94,350 -	94,399	6,421	96,850 -	96,899	6,633	99,350 -	99,399	6,846
	91,900 -	91,949	6,213	94,400 -		6,425	96,900 -	96,949	6,638	99,400 -	99,449	6,850
	91,950 -	91,999	6,217	94,450 -	94,499	6,429	96,950 -	96,999	6,642	99,450 -	99,499	6,854
		92,049	\$6,221	94,500 -	94,549	6,434	\$97,000 -	97,049	\$6,646	99,500 -	99,549	6,859
		92,099	6,225	94,550 -	94,599	6,438	97,050 -	97,099	6,650	99,550 -	99,599	6,863
		92,149	6,230	94,600 -	94,649	6,442	97,100 -	97,149	6,655	99,600 -	99,649	6,867
		92,199	6,234	94,650 -	94,699	6,446	97,150 -	97,199	6,659	99,650 -	99,699	6,871
		92,249	6,238	94,700 -	94,749	6,451	97,200 -	97,249	6,663	99,700 -	99,749	6,876
		92,299	6,242	94,750 -	94,799	6,455	97,250 -	97,299	6,667	99,750 -	99,799	6,880
		92,349	6,247	94,800 -	94,849	6,459	97,300 -	97,349	6,672	99,800 -	99,849	6,884
	•	92,399	6,251	94,850 -	94,899	6,463	97,350 -	97,399	6,676	99,850 -	99,899	6,888
		92,449	6,255	94,900 -	94,949	6,468	97,400 -	97,449	6,680	99,900 -	99,949	6,893
	92,450 -	92,499	6,259	94,950 -	94,999	6,472	97,450 -	97,499	6,684	99,950 -	99,999	6,897
										100,000 -		\$ 6,901





Save for tuition and save on taxes.

Savings can be used for:

- Post-secondary education: Tuition, room & board, books, and computers
- K-12: Tuition up to \$10K/year/student*

Special tax deductions for DC residents who contribute to the Plan.

Learn more at dccollegesavings.com/tax or 1.800.987.4859.

*Earnings on non-qualified withdrawals may be subject to federal income tax and a 10% federal penalty tax, as well as state and local income taxes and recapture of DC tax deductions. Tax and other benefits are contingent on meeting other requirements and certain withdrawals are subject to federal, state, and local taxes.

Before you invest, consider whether your or the beneficiary's home state offers any state tax or other state benefits such as financial aid, scholarship funds, and protection from creditors that are only available for investments in that state's qualified tuition program.

For more information about The DC College Savings Plan ("The Plan"), call 800.987.4859, or visit dccollegesavings.com to obtain a Program Disclosure Booklet, which includes investment objectives, risks, charges, expenses, and other important information; read and consider it carefully before investing.

The Plan is administered by the District of Columbia Office of the Chief Financial Officer, Office of Finance and Treasury. Ascensus College Savings Recordkeeping Services, LLC, the Program Manager, and its affiliates, have overall responsibility for the day-to-day operations, including recordkeeping and administrative services. Ascensus Investment Advisors, LLC serves as the Investment Manager.

The Plan's Portfolios invest in: (i) exchange-traded funds, (ii) mutual funds and (iii) a funding agreement. Investments in The Plan are municipal securities that will vary with market conditions. Investments are not guaranteed or insured by the Government of the District of Columbia, the District of Columbia College Savings Program Trust, the District of Columbia Chief Financial Officer, the District of Columbia Treasurer, the Trustee for the District of Columbia College Savings Program Trust or any co-fiduciary or instrumentality thereof, the Federal Deposit Insurance Corporation or any instrumentality thereof.

INVESTMENTS ARE NOT FDIC INSURED, MAY LOSE VALUE AND ARE NOT BANK GUARANTEED.

©2018 DC College Savings Plan. All Rights Reserved.

Need assistance?

File or pay online: MyTax.DC.gov

Get tax forms

Download forms at MyTax.DC.gov

Request forms by mail: 202-727-4829

Pick up forms:

Office of Tax and Revenue 1101 4th St SW 2nd Floor 8:15 am-5:30 pm

One Judiciary Square 441 4th St NW Lobby 7 am-7 pm Reeves Center 2000 14th St NW Lobby 7 am-7 pm

Wilson Building 1350 Pennsylvania Av NW Lobby 7 am–7pm Municipal Center 300 Indiana Av NW Lobby 6:30 am-8 pm

Ask tax questions; get tax forms preparation help free

Contact our Customer Service Administration: 202-727-4TAX (4829)

Visit our Walk-In Center, 1101 4th St SW, 2nd Floor

Regular hours: 8:15 am–5:30 pm, Monday–Friday

Are you unable to hear or speak? Call the DC Relay Service, 202-727-3363.

[Spanish] Si necesita ayuda en Español, por favor llame al <u>(202) 727-4829</u> para proporcionarle un intérprete <u>de manera gratuita</u>.

[Vietnamese] Nếu quý vị cần giúp đỡ về tiếng Việt, xin gọi (202) 727-4829 để chúng tôi thu xếp có thông dịch viên đến giúp quý vị miễn phí.

[French] Si vous avez besoin d'aide en Français appelez-le (202) 727-4829 et l'assistance d'un interprète vous sera fournie gratuitement.

[Amharic] በአጣርኛ አርዳታ ከፈለጉ በ <u>(202) 727-4829</u> ይደውሉ። የ<u>ነፃ</u> አስተርንሚ ይመደብልዎታል።

[Korean] 한국어로 언어 지원이 필요하신 경우 <u>(202) 727-4829</u> 로 연락을 주시면 <u>무료로</u> 통역이 제공됩니다.

[Chinese] 如果您需要用(中文)接受幫助,請電治 (202) 727-4829 將**免費**向您提供口譯員服務。